Code of practice for the safe operation of machinery, plant and equipment and instructions regarding the examination, testing and logging procedures for machinery, plant and equipment.

Compiled by:

General Manager Engineering Room 420 27 Hoek Street Braamfonteil Private Rad Y47 Johann eskurg Station 2000

Tel: (011) 773-2466 Fax: (011) 773-3002

Administered by:

Group Risk Management Room BG.42 Transnet Park Parktown P.O. Box 72501 Parkview 2122

Tel.: (011) 488 – 7816

Fax: (011) 488 - 7839 (071 - Internal

Code)

GRM Standard - E 8

2002	S. Macozoma	Initial Issue
Date	Approved by	Modification





PREFACE TO THIS NEW ISSUE

Transnet regards the proper use of its plant and equipment and the maintenance thereof in a proper and sound manner, as extremely important.

General Machinery Regulation 4 of the Occupational Health and Safety Act, 1993 (Act 85 of 1993) requires that an employer (Transnet) shall ensure that every person authorised to operate machinery is fully aware of the dangers attached thereto, and is conversant with the precautionary measures to be taken or observed to obviate such dangers.

This Code of Practice was compiled to assist and advise the line managers / supervisors and employees on the safe and proper use and maintenance of the relevant machinery, plantaid equipment (mainly in use for lifting purposes), based on the principles of best engineering practices.

Your commitment is essential and all well conceived actions to achieve these objectives have reveal approval.

MANAGING DIRECTOR TRANSNET LIMITED



TABLE OF CONTENTS

PREFACE TO THIS NEW ISSUE	Х
TABLE OF CONTENTS	x
AMENDMENT INFORMATION	x
MTV 517 SHEET 26 TYPES OF FLAT WOVEN SLINGS	xii
MTV 517 SHEET 27 APPLICATION FOR FLAT WOVEN SLINGS	xiii
MTV 517 SHEET 28 HOOK	xiv
MTV 517 SHEET 29 RAMSHORN HOOK	ΧV
MTV 517 SHEET 30 SHORTENING CLUTCH	xvi
MTV 517 SHEET 32 CONNECTING LINK	xvii
MTV 517 SHEET 33 DEE SHACKLE	xviii
MTV 517 SHEET 34 BOW SHACKLE	xix
MTV 517 SHEET 35 OVAL LINK	XX
MTV 517 SHEET 36 RING	xxi
MTV 517 SHEET 37 EGG LNK	xxii
MTV 517 SHEET 32 REEVABLE EGG LINK	xxiii
MTV 517 CHEET 39 EYE BOLT	xxiv
MTV 51) SNEET 40 CHAIN	XXV
MTV 517 SHEET 41 MODIFICATION TO HOOK FOR BREAKDOWN PURPOSES	xxvi
MTV 517 SHEET 42 MODIFICATION TO HOOK FOR BREAKDOWN PURPOSES	xxvii
FORM A-1 AMENDMENT PROPOSAL	xxviii
FORM A-2 EQUIPMENT SENSUS FORM	xxix
FORM A-3 DEFECT REPORT	XXX
FORM A-4 TRANSNET LOGSHEET No. 9	xxxi
FORM A-5 TRANSNET LOGSHEET No. 10	xxxii



FORM A-6	S TRANSNET LOGSHEET No. 66	xxxiii
FORM A-7	DAILY TASK FOR LIFTING EQUIPMENT (LOGSHEET No. 385)	xxxiv
FORM A-8	3 INDIVIDUAL EXEMPTION AUTHORISATION	xxxv
FORM A-9	REQUEST FOR INDIVIDUAL EXEMPTION AUTHORISATION	xxxvi
FORM A-1	10 STOP CERTIFICATE	xxxvii
FORM A-1	11 INCIDENT AND ANALYSIS REPORT	xxxviii
FORM A-1	2 REGISTRATION CERTIFICATE FOR EXAMINERS	xxxix
FORM A-1	3 MANAGEMENT SYSTEM	xl
FORM A-1	4 ACKNOWLEDGEMENT OF RECEIPT	xli
	Part 1. Policy	
	Part 1. Policy	
1. PURPO	SE	1-3
2. INTROE	DUCTION	1-3
3. POLICY		1-3
	Fart 2. Administrative Instructions	
1 Pl	JRPOSE	2-3
2	EF NIT NS/ DESCRIPTIONS (GRAPHICAL AND WRITTEN)	2-3
	ISED	
2.0	3 SUPERVISOR	
2.4		
2.9 2.0		
2.0		
2.8		
2.9		
2.	10 LIFTING TACKLE	2-4
2.		
2.		_
2.		
2.7		
2.		
2. ⁻ 2. ⁻		
2. 2.		
2.		



	2.20	OEM	2-6
3	REFE	RENCES	2-7
4	DUTE	<u>=</u> S	2.7
4	4.1	GENERAL DUTIES OF EMPLOYERS AND USERS OF	
		MACHINERY. (Act 85 of 1993)	
	4.2	DUTIES OF THE SUPERVISOR	
	4.3	DUTIES OF THE EXAMINERDUTIES OF THE OPERATIONS MANAGER	2-10
	4.4	DUTIES OF THE OPERATIONS MANAGER	2-11
	4.5	DUTIES OF THE OPERATOR	2-12
	4.6	DUTIES OF THE INSPECTOR	
5	DATA	BASE OF LIFTING EQUIPMENT	
6	AUTH	ORITY AND RESPONSIBILITY	2-14
•	6.1	GENERAL DELEGATION OF AUTHORITY AND RESPONSIBILITY	2-14
	6.2	RECORD OF DELEGATED AUTHORITY AND RESPONSIBILITY	
	6.3	DELEGATED AUTHORITY AND RESPONSIBILITY OF	·······-
		OPERATIONS MANAGERS	2-15
	6.4	DELEGATED AUTHORITY (AND PRESPONSIBILITY OF	
	6.5	SUPERVISORS DELEGATED AUTHORITY AND RESPONSIBILITY OF EXAMINERS	
	6.5 6.6	DELEGATED AUTHORING AND RESPONSIBILITY OF	
	0.7	INSPECTORSDELEGATED AUTHORIT AND RESPONSIBILITY OF	2-17
	6.7	OPERATORS	2-18
7	FEED	BACK / REPORTING	
	7.1	REPORT ABLE INCIDENTS	
	7.2	GUARINT E DEFECTS	
	7.3	RECURING DEFECTS	
	7.4	INCIDENTS WITH MANDATORY INVESTIGATIONS	2-19
8	EQUI	VIENT UPDATES / INSTRUCTIONS / SERVICE BULLETINS	2-19
9		TY DEVICES / OPERATIONS	2-20
Ĭ, ().1	REQUIREMENTS	_
	2.2	INSPECTIONS	
	9.3	CALIBRATION	_
10	P ∩LIT	TINE	2-20
10	10.1	GENERAL EXAMINATION PROCEDURES OF MACHINERY,	2-20
	10.1	PLANT AND EQUIPMENT	2-20
	10.2	DAILY TASKS	
44	A 1 1 T 1 1	IODITY FOR EVENDTIONS / REPAIR / MANUE ACTURE	0.00
11	11.1	ORITY FOR EXEMPTIONS / REPAIR / MANUFACTURE EXEMPTIONS FROM AND EXTENSIONS TO EXAMINATION	2-22
		AND/OR TESTING PERIODS	2-22
	11.2	WELDING ON LIFTING TACKLE AND LIFTING EQUIPMENT	
	11.3	MODIFICATION TO EXISTING LIFTING EQUIPMENT	
	11.4	COMBINING LIFTING APPLIANCES OF DIFFERENT CAPACITY	2-23
	11.5	LIFTING EQUIPMENT WORKING IN TANDEM	
	11.6	AUTHORISATION TO OVERLOAD CRANES	2-24



12	STORAGE OF EQUIPMENT. (MOTHBALL)	2-25
	12.1 STORAGE OF SURPLUS OR REDUNDANT SLINGS, LIFTING TACKLE AND/OR EQUIPMENT	2-25
	TACKEE AND/OK EQUI MENT	
13	PROHIBITIONS	2-26
. •	13.1 LIFTING EQUIPMENT OF RAIL CONSTRUCTION	
	13.2 LIFTING EQUIPMENT: BOILER TUBES AND SIMILAR STEEL	_
	TUBING	2-26
14	DERATING LIFTING EQUIPMENT	2-26
15	STENCILLING OF LIFTING EQUIPMENT	2-27
16		2-28
	16.1 EQUIPMENT FILE	
	16.2 LOGSHEETS	2-28
17	PROCUREMENT	2-28
18	HIRED EQUIPMENT	2-28
19	RENTING OUT OF TRANSNET EQUIPMEN	2-30
20	AMENDMENTS	2-30
21	DISTRIBUTION	2-31
00	RELEVANT ADDRESS	0.04
22	RELEVANT ADDRESS	2-31
	A Part 3 : Equipment Instructions	
	The contract of the contract o	
1 PU	RPOSE	3-3
1.10	TH OOL	
2 RF	FERENCIS.	3-3
Z. I \L		
3 G	NERIC TEST AND EXAMINATION PROCEDURE	3-3
0.	THE COLD OF THE EXCHANGE THE COLD OF THE C	
4 GF	NERIC EQUIPMENT INSTRUCTIONS	3-4
0_	4.2 HOISTS, CHAIN- AND ROPE PULLEY BLOCKS AND ASSOCIATED	
	EQUIPMENT	3-4
	1.2 BINS	
	1.3 BULK CARGO BUCKETS AND SCOOPS	
	1.4 GRABS OWNED BY TRANSNET	
4	1.5 LADLES	3-7
	1.6 BULK CARGO BUCKETS AND SCOOPS	
	4.7 LIFTING AND WORK PLATFORMS	
	1.8 SKY-CLIMBERS	
	4.10 WINCHES	
	4.11 ELECTROMAGNETS	
_	1.12 AIRCRAFT CABIN LOADERS AND HYDRAULIC CARGO HOISTS	3-10
	1.13 MOTOR VEHICLE LIFTS	
4	4.14 LIFTING BELTS	3-10

4.15 BOATSWAINS CHAIRS4.16 TRACK LAYING GANTRIES	
4.17 LIFTING BAGS AND ANCILLARY EQUIPMENT	3-11
4.18 JACKS	
4.19 TRESTLES	
4.20 LADDERS	3-13
5. CRANES	
5.1 GENERAL	3-13
5.2 BREAKDOWN CRANES (STEAM AND DIESEL POWERED)	
SIMILAR LIFTING STRUCTURES5.4 HAND OPERATED PORTABLE JIB CRANES	3-14 2 15
5.5 SELF-SUPPORTING OR WALL MOUNTED SWING JIBS	
5.6 TRUCK MOUNTED JIB CRANES. (HYDRAULIC OR MECHANICALLY	
OPERATED)	3-15
5.8 CRANES LIFTING PERSONS	3-15
6. STEEL WIRE AND FIBRE ROPES	
7. STEEL WIRE OR FIBRE ROPES ON OTHER ATTLIANCES	3-20
8. LIFTING TACKLE COMPONENTS	3-22
8.3 WROUGHT IRON 8.4 MILD STEEL (Grade 300)	3-23
8.4 MILD STEEL (Grade 300)	3-23
8.5 HIGHER TENSILE STEEL (GR. DES 400 AND 500)	
8.6 ALLOY STEEL (HIGH TENSILE STEEL, GRADES 700 AND 800)	3-24
THOROUGHLY EXAMINED:	3-26
8.9 PERIODS AT WHICH LIN YNG TACKLE MUST BE ANNEALED	
8.10 TEST LOADS TO BE APPLIED WHEN TESTING LIFTING TACKLE	0 2.
DESCRIPTION TO TELOAD TO BE APPLIED	
8.15 MAXIMUM LLC WABLE WEAR	
8.15.1 h 20. KS :	
8. 5. SHACKLES:	3-29
8 15 3 PINGS, LINKS AND EYEBOLTS :8 15 4 CHAINS :	3-29
8454 CHAINS	2 20
8.12 WHARF CRANE HOOK AND CHAIN ASSEMBLIES	3-30
8 18 WHARE CRANE HOOK AND CHAIN ASSEMBLIES	3-30
8.19 SHACKLES	3-30
8.20 CHAINS	3-31
8.21 TWIST-LOCKS (USED FOR HANDLING CONTAINERS)	
8.22 EYE-BOLTS	3-31
8.23 PLATE AND GIRDER LIFTING CLAMPS	
8.24 CONNECTING LINKS (See drawing MTV 517 Sheets 31 & 32)	
8.25 SHORTENING CLUTCH (See drawing MTV 517 Sheet 30)	
8.26 REEVABLE EGG LINK (See drawing MTV 517 Sheet 38)	
8.38 TURNBUCKLES (RIGGING SCREWS OR BOTTLE-SCREWS) USED FOR	ა-აა
LIFTING PURPOSES	3-33
9. MACHINERY, PLANT AND EQUIPMENT	3_33
9.1 WIRE GRIPPING DEVICES	
9.2 GRAVING DOCKS	



9.3 PRESSURE AND VACUUM GAUGES	
9.4 GAS PRODUCER INSTALLATIONS	
9.5 GRAIN ELEVATOR SHIPPING SPOUTS	
9.6 SHOT-BLAST EQUIPMENT AND SHOT-PEENING MACHINES	
9.7 PILING PLANTS, INCLUDING THOSE MOUNTED ON FLOATING CRAFT	3-35
9.8 HIGHMAST LIGHTING INSTALLATIONS	3-35
9.9 HORIZONTAL SLIDING DOORS	
9.10 LIFTS AND ESCALATORS	
9.11 GOODS AND MATERIAL HOISTS	
9.12 LIFTING BASKETS	
9.13 HOISTING NETS	3-36
9.14 TRANSNET'S EQUIPMENT AT STONE QUARRIES USED BY PRIVATE	
CONTRACTORS	3-36
9.15 CHAIN TOW-CONVEYOR INSTALLATIONS	3-37
9.16 AIR COMPRESSORS (INCLUDING INTER- OR AFTER COOLERS AND	
AIR RECEIVERS)	3-37
9.17 MAN-SAFETY BLOCK9.18 POWER AND HAND-OPERATED TRAVERSERS AND TURN-TABLES	3-37
9.18 POWER AND HAND-OPERATED TRAVERSERS AND TURN-TABLES	
FOR TURNING LOCOMOTIVES	3-37
9.19 GRINDING MACHINES	3-37
9.20 STEEL CHIMNEYS 9.21 SYNCROLIFTS (USED FOR LIFTING VESSEL'S OUT OF THE WATER)	3-38
9.21 SYNCROLIFTS (USED FOR LIFTING VESSELS OUT OF THE WATER)	3-38
9.22 TELESCOPIC GANGWAYS (USED AT AA) BOURS)	2 20
9.23 SAFETY BELTS	3-39 2 20
9.24 REFRIGERATION PLANTS	3-39
9.25 VERTICAL SLIDING DOORS IN OUSTRIAL TYPE, INCLUDING FLIP-UP OR JACK-KNIFE TYPE LOORS, NOT INCLUDING GARAGE TYPE	
TIP-UP DOORS	2 20
9.26 AIRCRAFT PASSENGEN STEPS	 2 20
9.27 TYRE PRESSES ('DUNIESNE' TYPE OR SIMILAR)	3_30 3_30
9.27 TINE TIVE SOLO (DOCKE SIVE TITE ON SIIVILAN)	3-39
10 GENERAL	0.40
10 GENERAL	3-40
11 SPECIFIED EQUIPMENT	3-40
11.1 FORKESTS AND SIDE-LIFTS	
11.2 STPADDLE CARRIERS	
11.3 FRO 1-END LOADERS AND SWING-JIB LOADERS (E.G. YUMBO)	3-41
11. LC WLIV AND PALLET TRUCKS	
1.5 NEAGH STACKER	3-42
11.9 VARIOUS ATTACHMENTS USED FOR LIFTING PURPOSES FITTED TO,	
OR USED IN CONJUNCTION WITH, MECHANICAL HANDLING	0.40
VEHICLES, BULLDOZERS OR TRACTORS	3-42



AMENDMENT INFORMATION

DATE	SCOPE	ISSUE(Am)	BRIEF DESCRIPTION OF AMENDMENT
1997-01-05	Complete Code of Practice	1(0)	Initial release of Issue 96/1 of Code of Practice No. 29

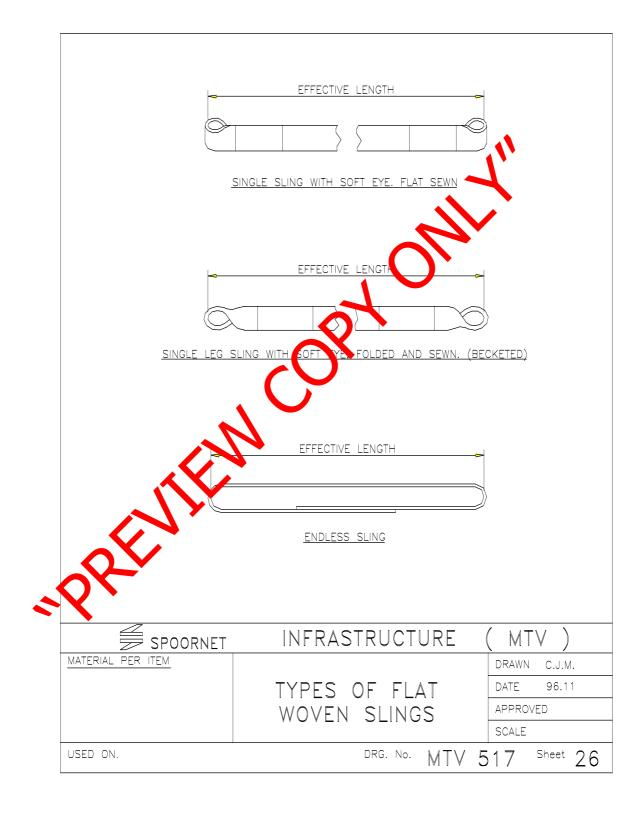


AMENDMENT INFORMATION (Cont....)

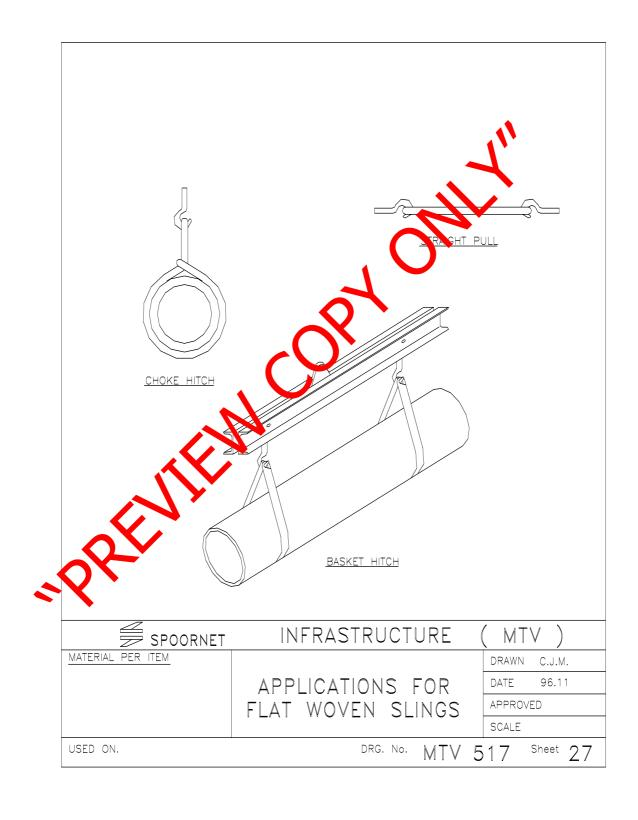
DATE SCOPE ISSUE(Am) BRIEF DESCRIPTION OF AMENDMENT








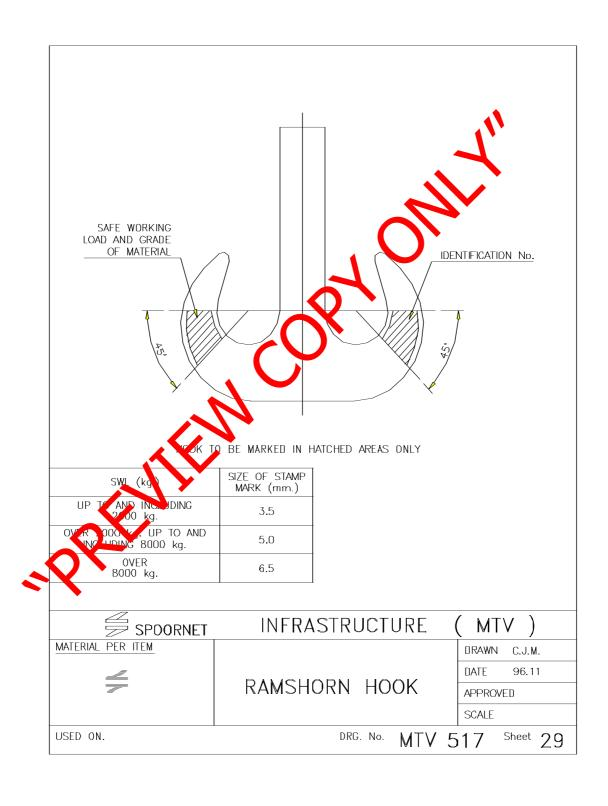




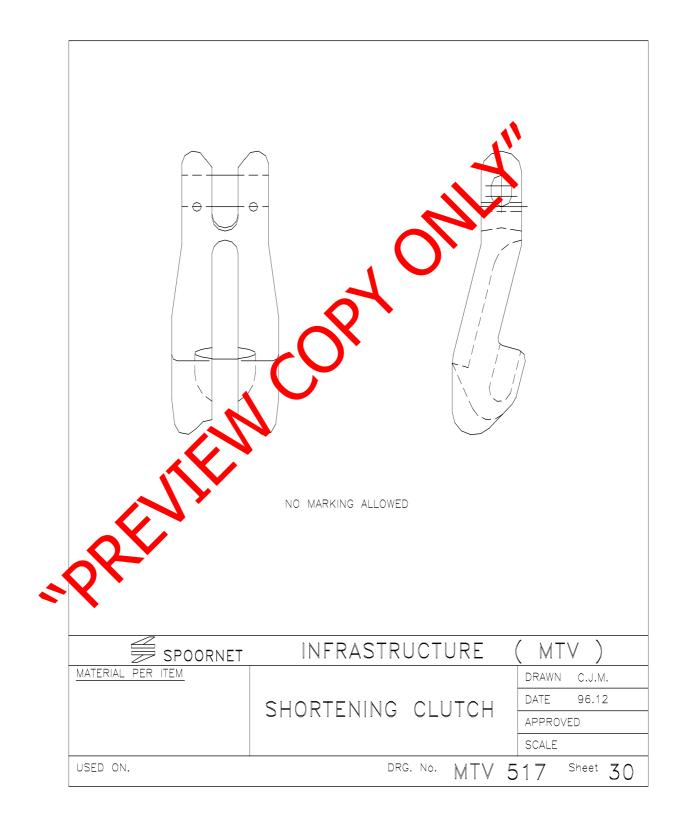




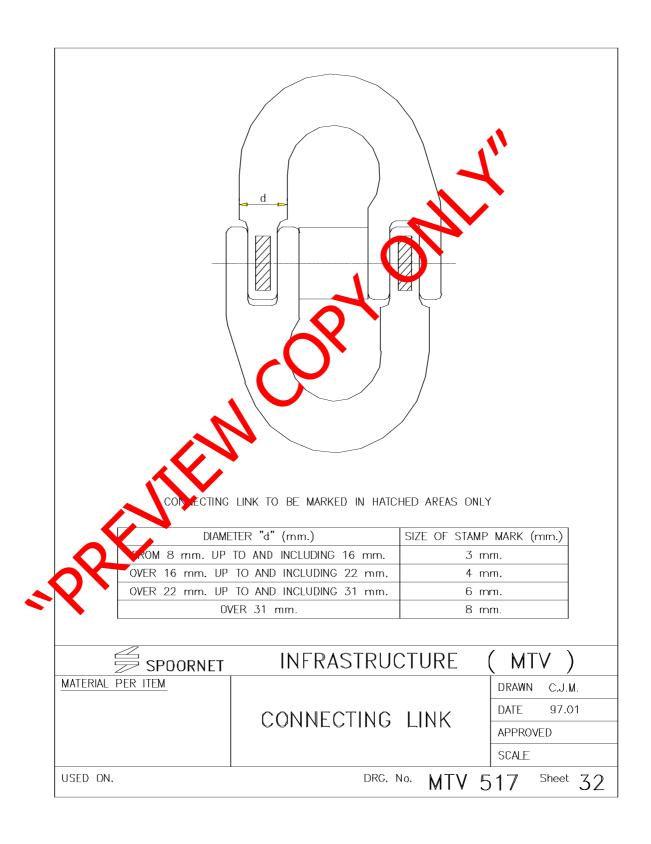




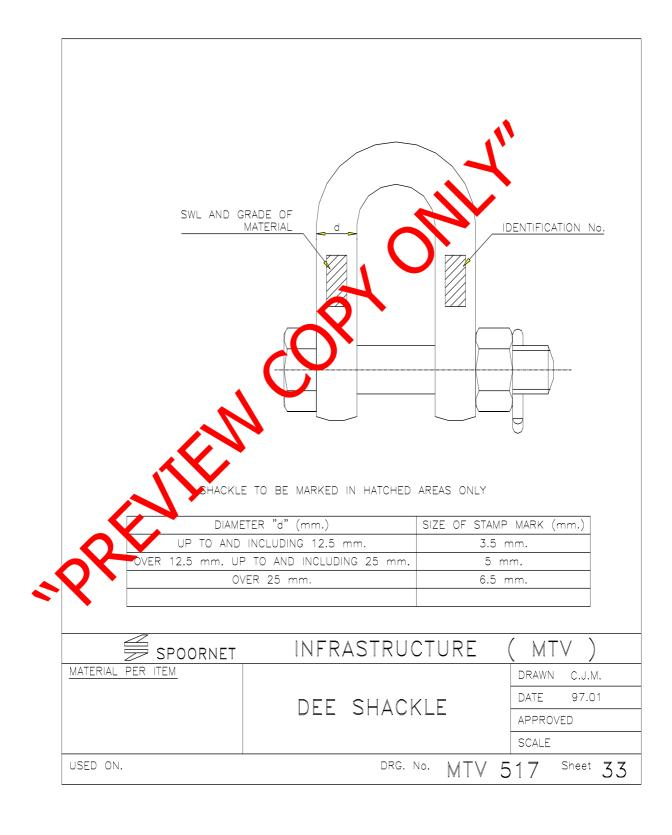




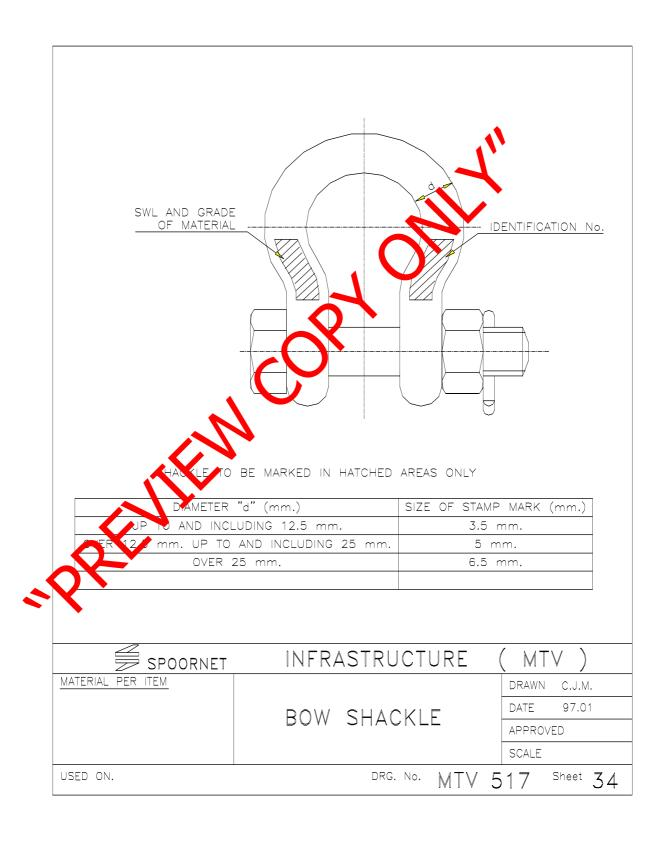




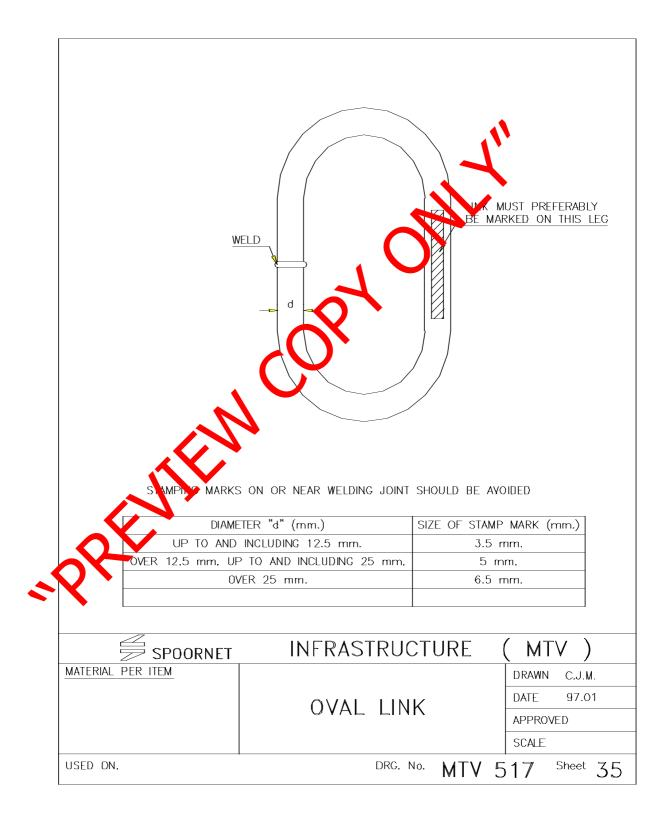









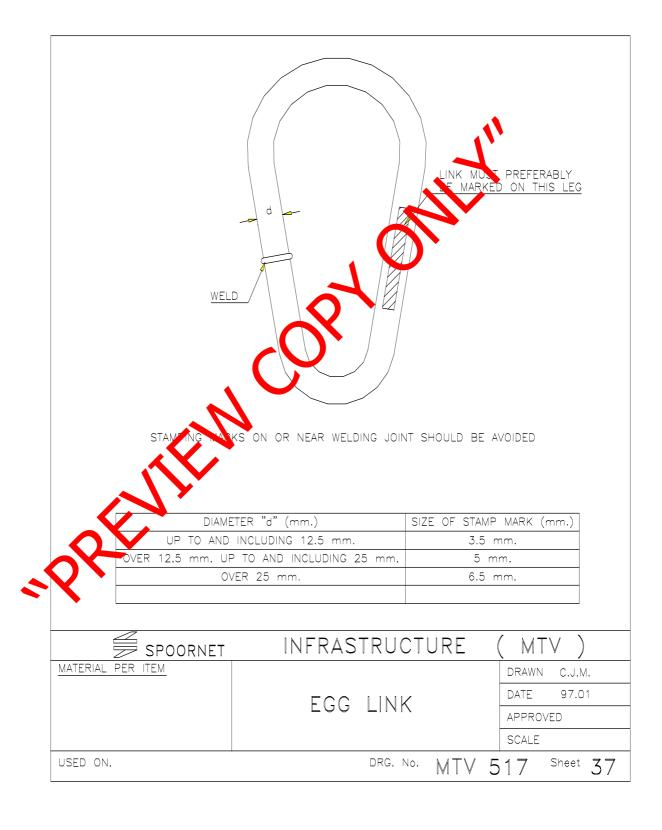




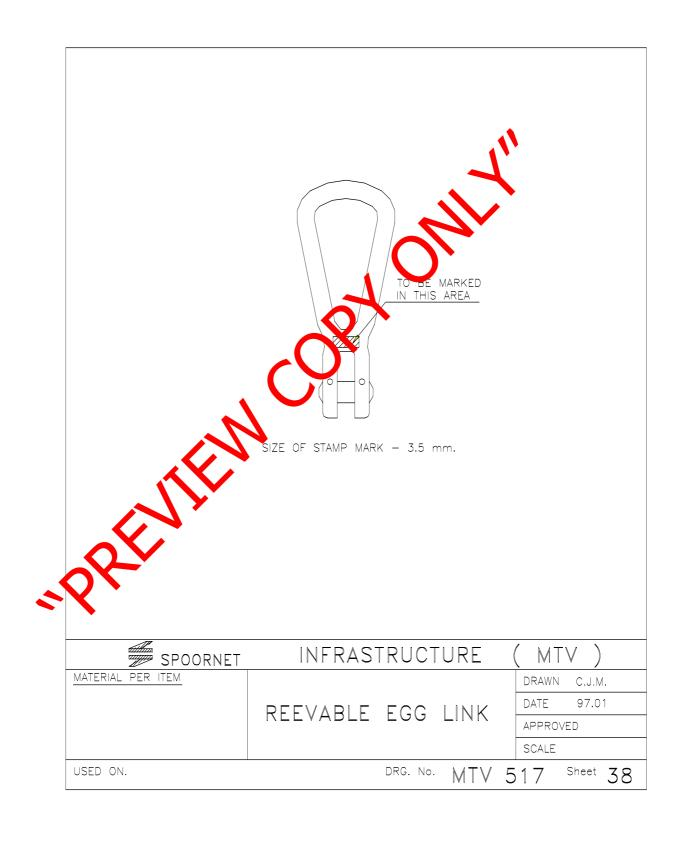




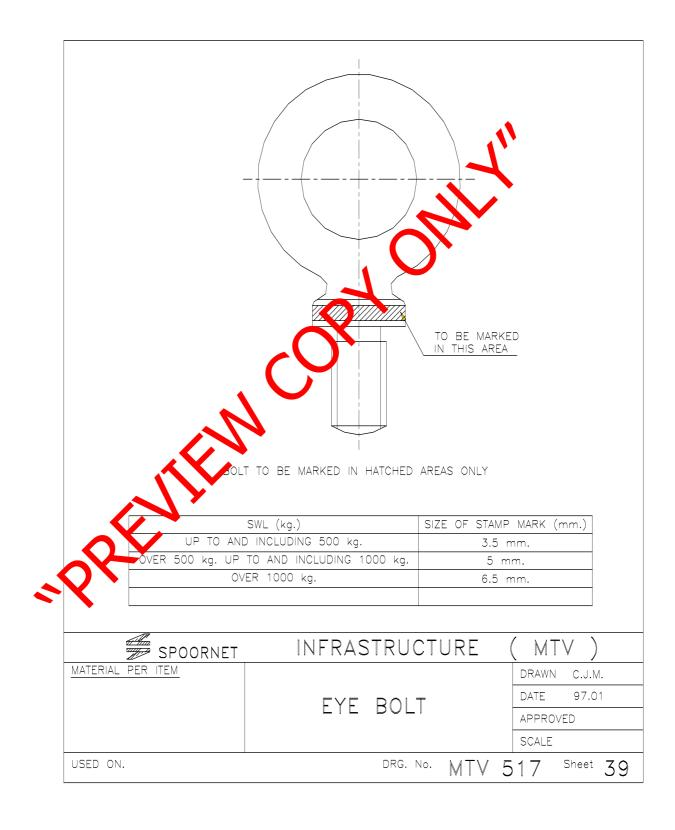




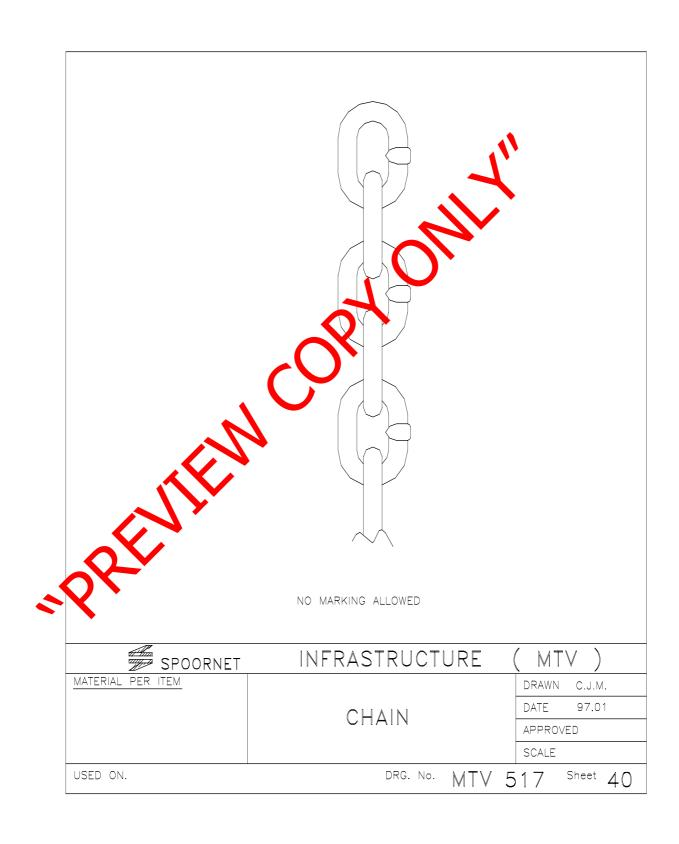




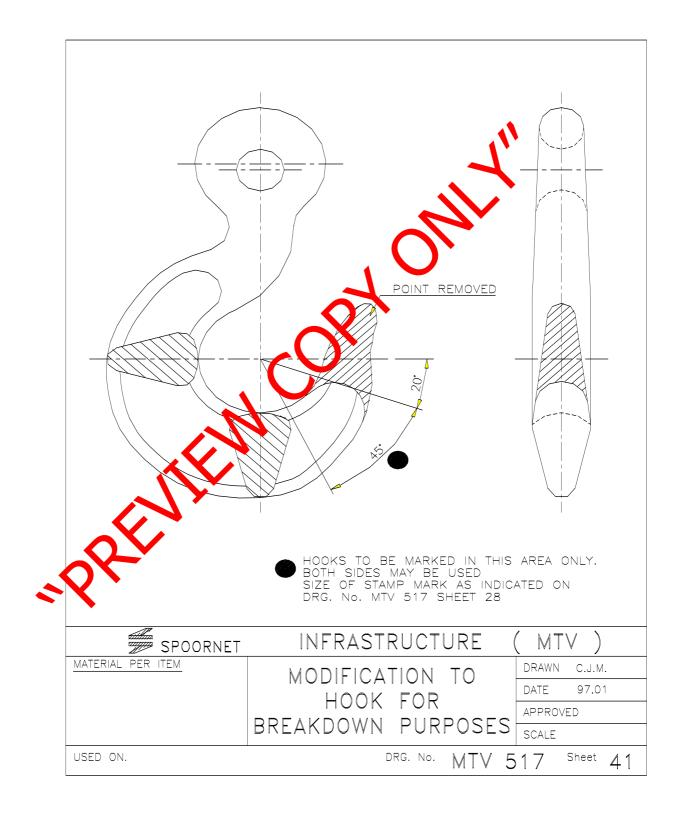




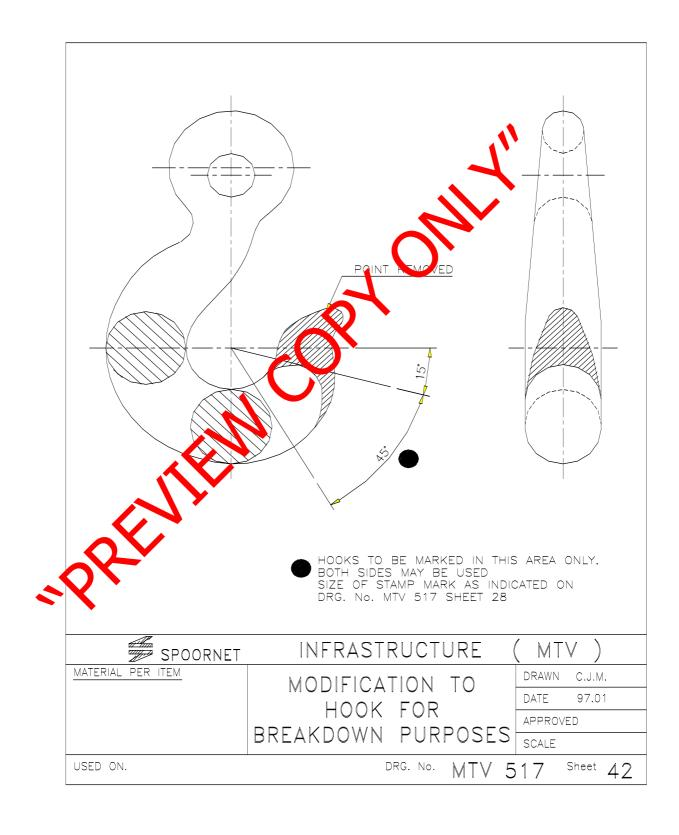












Issue 96/1 (Am 0)



FORM	A-1	AMENDMENT PROPOSAL	Register no:
1.	Document to be	changed:	
1.1	Number, Page, S	ubject, Section, Title, etc. (in any or	der)
			111
2.	Proposal:		
		204	
		(O),	
		N	
-			

Page xxix of xli Issue 96/1 (Am 0)



			711	
Proposed by:			7/	
		', O	•	
oate:		4		
ignature:		X		
ate acted	_111			
ignature:	-11			



<u>F(</u>	ORM A-2	EQUIPMENT CENSUS FORM	Register no:
1.	Asset no.		
2.	Brief description		
			<u> </u>
3.	Category e.g. Over	head Electric crane, slind etc.	
4.	Manufacturer	'CO.	
5.	Serial No.		
6.	Year of manufactur	re 	
7.	Capacity		
8.	Centre		
9.	Owner		



10.Maintenance de	pt. address ————		
11.Date of last logs	heet entry		
12.Date of last perf	ormance test		1
13.Other relevant ir	nformation		
14.Rough sketch of	f equipment	84	
OEX			
2QC			
Signature	Name	Pension No.	Telephone No.

Issue 96/1 (Am 0)



<u>FOR</u>	RM A-3		DEFECT REP	ORT Re	egister no:
TO:	General Manager		1	FROM	
	Spoornet				
	Engineering				
	JOHANNESBURG				
			1	REF.:	
			1	DATE	
			ANT/MOTOR VEHICLES	OR UNSATISFACTOR'	Y DEALER SERVICE
(INCL	UDING SUPPLY OF	SPARE PARTS)			1
VEHIC	N E			•	
VEHIC			SERIAL NO. ENGINE		Assis
			E	NODEL	(ASSIS
	RACT ORDER NO.			R M SHIN HOURS O	R KILOMETRES DISTANCE TO
				CWA THE LITTORS O	R RILOWLINES DISTANCE TO
DAIL	OI TAILURE				
DATE	RECEIVED	DATE FAILED	DATE RY OR ED		DTE RETURNED TO SERICE
			TO LOCAL: GENT	FROM SERVICE	
YYM	MDD	Y Y M M D D	YIMMDD	Y Y M M D D	Y Y M M D D
DEPOT	Γ OR LOCATION	•			
OF MA	ACHINE	NU	MBER OF DAY OUT OF SE	RVICE	
DETAI	ILS OF FAILURE O	R DEALEKT SELVIC			
LOCAL	L AGENTS NAME				
ACTIO	ON TAKEN BY LOC	L ACENTS			
		7			
HAS D	EFECTIV PART B	EEN REPLACED OR	MODIFIED IN ANY WAY		
	OV	, , , , , , , , , , , , , , , , , , ,	VORWA ORRESTA		
IF REP			ORKS ORDER NO		NINE CITA D
LABC			MATERIAL R		DIRECTS R
HER	LE ON DEFECTIVE	PAKIS BE INSPECT	ГЕD		
SUDED	RVISOR'S SUGGEST	TIONS			
JULEN	CTISORS SUGGEST				
				TECHN	NICAL SUPERVISOR
WORK	SHOP			ilein	JOI ER, IJOR
=====					
Comme	ents				
		GENERA	AL MANAGER (ENGINEER	RING)	



FORM A-4 TRANSNET LOGSHEET No. 9

Certificate and	logsheet for machinery, plant and equipment				TRA	NSI	NET	
Depot	Place	Description		W. L	Logsheet No.	9/		
		Initia	lled by				Initialled by	
Date of Examination	Examiners remarks on condition	Examiner	User	Work performed or reasons why work held in abeyance	Date	Work done by	Supervisor	User
		 						1
		-						
		<u> </u>						1
		<u> </u>	, ,					1
		<u> </u>						1
								1
								1
								1
								1
								1
	(<u> </u>		 				 	I
		-	 				 	1
		+	 				 	1
					Expiry date			

Page xxxiv of xli

CODE OF PRACTICE No.29



FORM A-5

TRANSNET LOGSHEET No. 10

Certificate and log	gsheet for wire and fibre ropes a	and slings				T	RANS	SNET
Depot		Place			Certifica e no. al d da	Logshee te of new rope	10/	
Manufacturers na	me			Õ	7			
Type (Material)	Rope symbol number	Size of sling (diameter	Length of sling	SWL in Kilo rai	No. of legs	Number of sling a	and suffixes of comp	ponents
Date of Examination	Examiners Remarks (on condition	Initialled b	User Date of Examination	Examiner	s remarks on condition	Initialled Examiner	by User
			1					
		OSX						



FORM A-6 TRANSNET LOGSHEET No. 66

etc.						- 7-					Logsheet No		SNET
Depot		Place		Des	cription of un	it	Safe working	load in kg	Total nur	mber of compo		umber of u	ınit
Description of com	iponents (Quantity	Suffixes of com	ponents	Safe Wo	orking Load (kg)	Material	Cnan's - Length	x diameter	Other compo	onents - Drav	ving numb	er or specification
FOR USE OF SUP Date of examination	PERVISOR'S EX			Examiner	Use	r	FOR USE OF	DEPARTMENT Safe workin load(kg)			Examined I	by	User
examination								ioau(kg)					
				QX									
			- (+)										
											Expiry date		

Issue 96/1 (Am 0)

CODE OF PRACTICE No.29



FORM A-7

DAILY TASK FOR LIFTING EQUIPMENT (Logsheet No. 385)

Mechanical lifting and handling appliances			TRAN	SNET
		Logsh	eet No. 385/	
			Date	
Machine No.			Shift commenced	
Type of machine				
Drivers surname and initials				
I have checked or tested the following:	Yes	V/A	Comments	
All lights	100			
All limit switches				
All warning devices				
Communication system				
Fire extinguishers				
All brakes / Emergency brakes				
All wires / chains				
Hook assembly				
Spreader				
Grab				
All conveyor belts				
Electrical equipment				
Escape rope				
Machine in general				
Daily task				
Lubrication				
Hour / km reading				
Other				
Drivers signature		·		
Defects during hift	Defects r	repaired		
		·		
Autionale signature	<u> </u>		Dete	
Artisan's signature			Date	
The machine was / was not in a good condition at the end	of my shift		Time	
Drivers signature			Date	
Asst. crane foreman/ supervisor's signature			Date	
Visitor's signature, grade, purpose of visit				
Crane foreman/ supervisor's signature			Date	

CODE OF PRACTICE No.29



FORM A-8 <u>INDIVIDUAL EXEMPTION AUTHORISATION</u>

1	<u>Equi</u>	pment Details:	
	1.1	Census register No.	
	1.2	Asset No.	•
	1.3	Description	
	1.4	Centre	
2	<u>Detai</u> mana	ils of operations ager:	
	2.1	Business unit	10
	2.2	Controlling officer	
	2.3	Maintenance supervisor)
3	Detai	ils of exemption	
	reque	<u>est</u>	
	3.1	Date (eq. (re/	
	3.2	Neture or exemption	
	V		
	<u> </u>		
	•		
4	Detai autho	ils of exemption ority	
	4.1	Granted by:	

Issue 96/1 (Am 0)

CODE OF PRACTICE No.29



CODE OF PRACTICE No.29



FORM A-9 REQUEST FOR INDIVIDUAL EXEMPTION AUTHORISATION

1	<u>Equi</u>	oment Details:	
	1.1	Census register No.	
	1.2	Asset No.	
	1.3	Description	
	1.4	Place	
2	Detai	ls of operations	
_	mana		
	2.1	Business unit	
	2.2	Controlling officer	
	2.3	Maintenance supervisor	Ö,
_			
3		ils of exemption	
	reque	<u>est</u>	
	3.1	Date (eq. (red	
	3.2	Neture or exemption	
	₹		
3)	3.3	Reasons exemption	
		is required	
4	Poss	ible alternatives	
	4.1	Other equipment at depot.	

Page xl of xli

Issue 96/1 (Am 0)

CODE OF PRACTICE No.29



	Other handling alternatives	
tures		
Op	perations Manager	Maintenance Supervisor
		, O'
		_
		₹
		R
		84
		84
		57

CODE OF PRACTICE No.29



FORM A-10 STOP CERTIFICATE

1	<u>Equi</u>	oment Details:
	1.1	Census register No.
	1.2	Asset No.
	1.3	Description
	1.4	Place
2	Deta	ils of operations
	mana	• • • • • • • • • • • • • • • • • • • •
	2.1	Business unit
	2.2	Operations Manager
	2.3	Maintenance supervisor
3	Reas	ons for issuing of stop certificate
	(
	Q.	
11		
	7	

Page xlii of xli Issue 96/1 (Am 0)

CODE OF PRACTICE No.29



Signatures	
Operations Manager	Issuing officer
	3
	X
= P/L	

CODE OF PRACTICE No.29



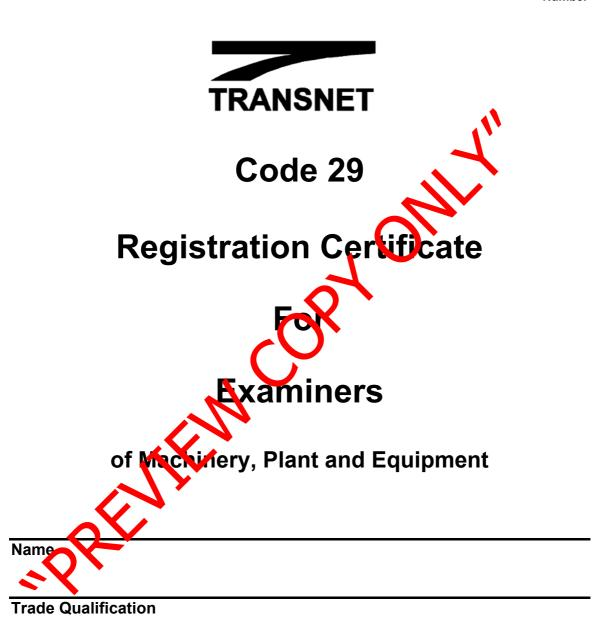
FORM A-11 INCIDENT AND ANALYSIS REPORT

INCIDENT AND ANALYSIS REPORT	UNIQUE INCIDENT NUMBER:			
DEFINITION: AN UNDESIRED EVENT	WHICH COULD OR DOES RESULT IN A LOSS TO PROPERT DETAILS OF PERSON INVOLVED OR INJURED	Y Y N Y, HARM TO RECULE OR LOS	M CONSECUTIVE SS TO PROCESS	CENTRE OR LOCALITY CODE
1 TRANSPORT BUSINESS	15 INITIAL AND SURNAME			
2 RELATED / OTHER BUSINESS	16 EMPLOYEE No.	a d ID No.		
3 CENTRE	17 GENDER OF PERSON MALE FE	MALE		_
4 SECTION	18 DATE OF BIRTH Y Y Y J	D		
5 SUBSECTION	19 EXPERIENCE IN MONTHS IN CURRENT POSITION			
6 DATE OF INCIDENT Y Y Y M M D D	20 GRADE			
7 TIME OF INCIDENT	21 NATURE OF INJURY (if 27)			
8 TIME REPORTED :	22 PART OF BODY AFFECTED			
9 LOCATION OF INCIDENT	23 NAME OF SUPLEVISOR			
10 WITNESS OF INCIDENT	24 LOSS SEVERN XP. TENTIAL OF INCIDENT	HIGH	MEDIUM	LOW
11 MAIN INCIDENT CLASSIFICATION	25 C KOBABLE PA CURRENCE OF INCIDENT	HIGH	MEDIUM	LOW
12 DESCRIPTION OF INCIDENT	26 N MBER OF DAYS LOST	ESTIMATED	ACTUAL	
	27 EGALLY REPORTABLE (Act 85 of 1993)	YES	NO	POSSIBLE
	28 WORKMENS COMPENSATION CLAIM	YES	NO	
	29 INSURANCE CLAIM (property)	YES	NO	
	30 INSURANCE CLAIM (motor)	YES	NO	
	31 INSURANCE CLAIM (3rd party)	YES	NO	POSSIBLE
	32 INSURANCE CLAIM (freight)	YES	NO	POSSIBLE
13 CODE OF INCIDENT DESCRIPTION (WHERE APPLICABLE)	33 MAJOR LOSS ANNOUNCEMENT	YES	NO	
14 COMMODITY CODE (WHERE APPLICABLE)	COMPLETED BY (print)		TEL No.	DATE
14.1 PACKING CODE (WHERE APPLICABLE)	DETAILED SCAT ANALISYS DONE YES	NO BY (NAM	E)	TARGET DATE
	DESIGNATED CONTROLLING OFFICER			



FORM A-12 REGISTRATION CERTIFICATE FOR EXAMINERS

Number



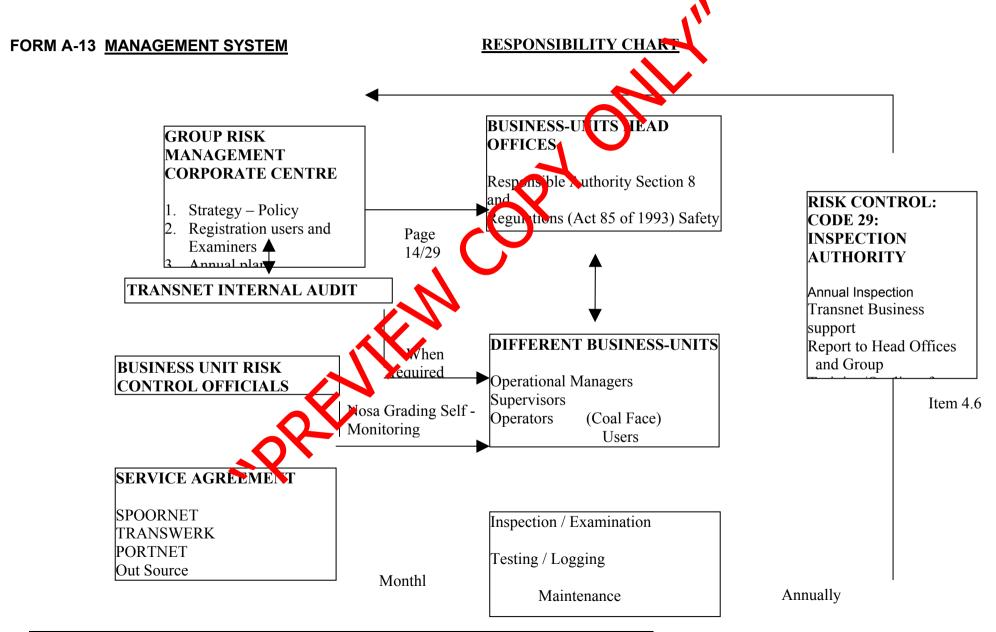
The examiner has the responsibility to report all defects that he/she may find during the examination/testing of any particular piece of machinery,

plant and equipment and note it in the relevant logsheet.

Group Risk Manager Transnet

CODE OF PRACTICE No.29





CODE OF PRACTICE No.29



Important = Arrangements for Regular Examinations/ Testing/ Logging/ maintenance

- = Database of Lifting Equipment Form A 2
- = Reporting / Logging of Incidents. Transnet's RB 1 A (Blue Book)

The information in this manual is the Property of Transnet Ltd. No copies may be made of any part of it, without the written consent of The Group Risk Manager, Transnet

FORM A-14 ACKNOWLEDGEMENT OF RECEIPT

Acknowledge Receipt of Code 29 and commitment

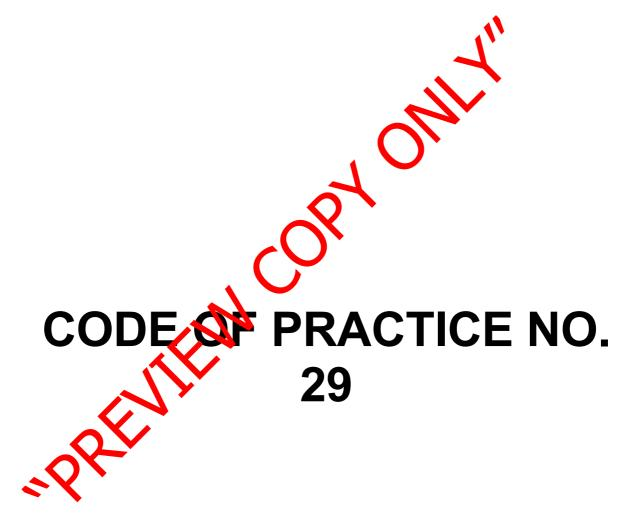
To adhere there-to

Name	Emp.No.	Centre	Tel. Ne	Fax No.
		7		
		-0		

Code 29 nur	nber recei	ved:	••••••
Signature:			••••
Dates		•••••	•••••

2007-04-23 S. Macozoma	Initial Issue





Part 1: Policy

Page 3 of 31 Issue 96/1 (Am 0)

CODE OF PRACTICE No.29 PART 2: ADMINISTRATIVE INSTRUCTIONS







Part 1: Policy

1 PURPOSE

1.1 The purpose of this policy manual is to lay down the basis for safe operation of machinery as well as the philosophy for the examination, testing and logging related to machinery, plant and equipment and thereby reducing the liability exposure of Transnet.

2 INTRODUCTION

- 2.1 Transnet requires that all fixed assets of which the Company is the owner or user be kept in a good and sale condition, reducing Transnet's risk related to the above mentioned assets as well as optimising its life expectancy. It is therefore necessary that all machinery, plant and equipment periodically be examined to ensure the safe and proper use and maintenance thereof.
- 2.2 Examinations must be well-ordered as it is necessary that these periodic examinations be recorded to ensure that all machinery, plant and equipment is covered, and reports be submitted to the Supervisor for remedial action.
- 2.3 Care has been taken to ensure that the documentation required by this Code of Practice leaves a proper audit trail for later reference.
- 2.4 It was endea voured to compile this code as detailed and yet as generic as possible, so that it can be used by all business divisions/units of Transpet.

3 PYLICI

- No piece of machinery, plant or equipment, covered by this Code of Practice, may be used unless it complies with the certification requirements of this Code of Practice and the user of the machinery, plant or equipment is in possession of a valid certificate in terms of this Code of Practice.
- 3.2 This code shall be supplementary to the Occupational Health and Safety Act (Act 85 of 1993) and without prejudice to the above mentioned act, provide more specific guidelines to promote safety in circumstances applicable to Transnet.
- 3.3 All machinery plant or equipment owned and/or operated by Transnet must at all times be kept in a serviceable and safe state. This means that regular maintenance and inspections must be done according to

Page 5 of 31 Issue 96/1 (Am 0)

CODE OF PRACTICE No.29 PART 2 : ADMINISTRATIVE INSTRUCTIONS



the instructions of this Code of Practice.

- 3.4 In the case of machinery, plant or equipment not being used or in the case where it is desirable that equipment not be maintained or inspected and tested, such machinery, plant or equipment must be mothballed or scrapped and may not be used until the appropriate instructions of this Code of Practice have been complied with.
- 3.5 In the case of maintenance done by a private contractor to machinery, plant or equipment owned and/or operated by Transnet, the regular inspections must either be done by an examiner employed by Transnet or by an Independent Inspection Authority acceptable to the General Manager Engineering as well as the Department of Labour.
- 3.6 Regular inspections of the condition of and audits of the associated documentation of machinery, plant of equipment owned and/or operated by Transnet, will be done.
- 3.7 Proper records of all increases, modifications, maintenance and inspections will be kept of an machinery, plant or equipment owned and/or operated by Transne.
- 3.8 A central database will be established and maintained by the General Manager Engineering, Spoornet, of all machinery, plant or equipment owned and/or apprated by Transnet.
- 3.9 All examiners and inspectors appointed in terms of this Code of Practice will be independent of the operating as well as maintenance legs of any particular business unit of Transnet. Should this prove to be impossible, impracticable or uneconomic examiners may be placed within the maintenance legs of a business unit but must have a sparate reporting line for the inspection function. Further the examiner may not be responsible for examining any equipment where he/she was directly involved with maintenance.
- 3.10 The user will ensure through the necessary controls and appropriate management techniques that all machinery, plant or equipment owned and/or operated by Transnet and under his control are operated safely and responsibly.
- 3.11 When this Code of Practice, or parts thereof, is accepted and implemented by the different business divisions/units, the responsibility rests on the relevant business divisions/units to supply the Code of Practice or parts thereof to employees and to ensure that the Code of Practice or parts thereof are understood, applied and adhered to.
- 3.12 Exemptions from the requirements of any instruction will not necessarily need to be granted only by the General Manager Engineering,

Page 6 of 31 Issue 96/1 (Am 0)

PERM

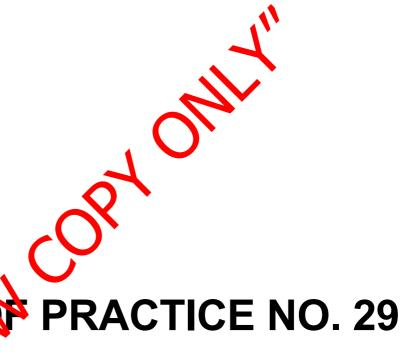
CODE OF PRACTICE No.29 PART 2: ADMINISTRATIVE INSTRUCTIONS



Spoornet, but copies of the exemption authorisations and details of the particular situations, obtained from a **Professional Engineer**, acceptable to the General Manager Engineering, Spoornet, (See Definition 2.13 and the associated note in The Administrative Instructions - Page 2-4), must be sent to both the General Manager Engineering, Spoornet and the Group Risk Manager, Transnet.

- 3.13 All exceptional repairs (including welding) or modifications must be authorised by a Professional Engineer. In the case of **OEM** approved repairs or modifications the authorisation must be supplied by a **Professional Engineer** employed or contracted by the **OEM**.
- 3.14 The **General Manager Engineering, Spooreet** is responsible for the **maintenance** of this Code of Practice and the **Group Risk Manager** is responsible for the **administration of this Code** of Practice in terms of it's implementation in Transnet.
- 3.15 All proposed updates or improvements must be sent to the Group Risk Manager Transnet, who shart efer the matter to the General Manager Engineering, Spoornet. An individual exemption authorisation (Form A8) or an amendment to the Code of Practice will then be issued, if deemed necessary it must be noted that the particular Business Unit may not work according to their proposed update or improvement until they are in possession of the above mentioned individual exemption authorisation or an amendment to the Code of Practice giving them the permission to do so.





Part 2: Administrative Instructions







Part 2: Administrative Instructions

1. PURPOSE

- 1.1 The purpose of the Administrative Instructions is to confirm and regulate all administrative matters regarding the periodical as well as extraordinary (after commissioning repairs, modification, overloads etc.) inspection and testing of equipment within Transnet.
- 1.2 It also serves to ensure uniformity of action regarding King equipment throughout Transnet.
- 1.3 Finally it serves as a supplement to the Cocupational Health and Safety Act, Act 85 of 1993 as well as highlighting and simplifying of pertinent sections and regulations of the OHS Act.
- 1.4 An additional purpose is to bring his code of Practice in line with SABS ISO 9000 guidelines.

2. <u>DEFINITIONS/ DESCRIPTIONS (GRAPHICAL AND WRITTEN)</u>

2.1 USER (Act 85 (1993)

"User", in relation to plant or machinery, means the person who uses plant or machinery for his own benefit or who has the right of control over the use of plant or pachinery, but does not include a lessor of, or any person employed in connection with that plant or machinery.

- No. // a Transnet context the user could be any of the following:
 - ♦ The CEO of Transnet:
 - ◆ The CEO of the particular business unit;
 - ♦ The particular regional or corridor manager;
 - ♦ The manager of the particular workshop or depot;
 - ♦ The operations manager;
 - ♦ The supervisor

2.2 OPERATOR

For the purpose of this instruction, and in terms of the Act, the "*Operator*" shall be the person physically operating the plant, equipment or machinery.

- An "*Operator*" must be, certified to operate the equipment, physically able to do so and of sound mind. These requirements will be included in the 2 yearly re-testing program.
- **2.3** SUPERVISOR (Ref. Old Code 29 Clause B.1,1)

Page 10 of 31 Issue 96/1 (Am 0)

CODE OF PRACTICE No.29 PART 2: ADMINISTRATIVE INSTRUCTIONS



For the purpose of this instruction, and in terms of the Act, the "Supervisor" shall be the supervisor responsible for the maintenance or examination of the equipment.

2.4 OPERATIONS MANAGER

For the purpose of this instruction, and in terms of the Act, the "Operations Manager" shall be the person with the authority to control the day to day operations of any particular piece of plant, machinery of equipment.



2.5 EXAMINER (Ref. Old Code 29 Clause B.2,1)

The **examiner** shall be an artisan or similarly **competent person** in terms of the Act to undertake the duties as set out in clause 4.3 of the Administrative Instructions of this Code of Practice. He/she will be appointed as such. (General Machinery Regulation1.(a),(b),(c) and (d)).

2.6 INSPECTOR

The *inspector* shall be a *competent person* appointed with the authority, responsibility and duty to determine the safety and condition of all machinery, plant and equipment, audit the related documentation and records as well as the ability of all the personnel byolyed with operating, maintaining, examining and managing it.

2.7 CHAINBLOCK or BLOCK AND TACK E (Act 85 of 1993)

This is a lifting device consisting of one or more pulley blocks reeved with chains, wire or fibre ropes used solely of the aising and lowering of a load or moving a load horizontally:

2.8 JIB-CRANE (Act 85 of 1993)

This is any crane of which the load is supported by a projecting horizontal or inclined member, known as a jib;

Note: This demition also includes truck mounted cranes e.g. Hiab.

2.9 LIFTING MACHINE (Act 85 of 1993)

This is a power driven machine which is designed and constructed for the purpose of raising or lowering a load or moving it in suspension, and includes a block and tackle, hoist, crane, lift truck or jib-crane, but does not include an elevator, escalator, goods hoist or builder's hoist;

2.10 LIFTING TACKLE (Act 85 of 1993)

Lifting tackle means chain slings, rope slings, rings, hooks, shackles, swivels, spreaders or similar appliances;

2.11 LIFT TRUCK (Act 85 of 1993)

It means a mobile lifting machine, but does not include-

- 2.11.1 a vehicle designed solely for the purpose of lifting or towing another vehicle;
- 2.11.2 a mobile earth-moving machine; or
- 2.11.3 a vehicle designed solely for the removal of a waste bin;

2.12 CERTIFICATED ENGINEER (Act 85 of 1993)

Page 12 of 31 Issue 96/1 (Am 0)

CODE OF PRACTICE No.29 PART 2: ADMINISTRATIVE INSTRUCTIONS



This is any person to whom a certificate of competency referred to in regulation E1 (1) of the Regulations, published under Government Notice R.929 of 28 June 1963, has been granted and includes any person who is the holder of a certificate of competency in mechanical or electro-technical engineering issued before 1 January 1966 under the Mines and Works Act, 1956 (Act 27 of 1956);

• Note: For the purpose of this Code of Practice only certificates of competency as mechanical engineers will be recognised.



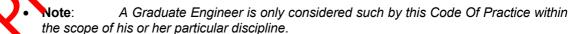
2.13 COMPETENT PERSON (Act 85 of 1993)

This is any person who -

- 2.13.1 has served an apprenticeship in an engineering trade which included the operation and maintenance of machinery, or has had at least five years' practical experience in the operation and maintenance of machinery, and who during or subsequent to such apprenticeship or period of practical experience, as the case may be, has had not less than one year's experience in the operation and maintenance appropriate to the class of machinery he is required to supervise;
- 2.13.2 has obtained an engineering diploma in either the mechanical or electro-technical (heavy current) fields with an academic qualification of at least T3 or N5, or of all equivalent level, and who subsequent to achieving such stualification has had not less than two year's practical experience in the operation and maintenance appropriate to the class of machinery he is required to supervise;
- 2.13.3 is a graduate engineer who has had not less than two years post graduate practical experience in the operation and maintenance appropriate to the class of machinery he is required to supervise and who has passed the examination on the Act and the regulations made thereunder, held by the Commission of Examiners in terms of regulation E5 (2) of the regulations published under Government Notice R.929 of 28 June 1963; or
- 2.13.4 is a certificated engineer;

2.14 GRADUATE ENGINEER (Act 85 of 1993)

This is any person who has obtained a degree in mechanical or electrical engineering at a South African university, or a degree recognised by the Department of National Education as equivalent to any such degree;



2.15 PROFESSIONAL ENGINEER (Act 114 of 1990)

This is any person that has been registered with the Engineering Council of South Africa as a *Professional Engineer* in terms of the Engineering Profession of South Africa Act (Act 114 of 1990)

• **Note**: A **Professional Engineer** is only considered such by this Code Of Practice within the scope of his or her particular discipline.

2.16 LOAD ATTACHMENT DEVICE

Any device or system of devices that connects the load with the lifting appliance i.e. slings, hooks, twist locks or spreaders etc. etc.



2.17 REACHSTACKER

A reachstacker is a lift truck with the following characteristics:

- 2.17.1 It is generally driven by some kind of internal combustion engine;
- 2.17.2 It is fitted with rubber tyres on two axles with steering located on the rear axle.
- 2.17.3 It has an extendible lifting boom usually attached and hinged above the rear wheels or rear half of the chassis and which is supported by one or more hydraulic cylinders mounted on the front half of the chassis;
- 2.17.4 It carries most of the load, when laden on its front wheels;
- 2.17.5 It is generally fitted with a container presider;
- 2.17.6 It has the ability to stack several centainers high in the second or third rows; and
- 2.17.7 It is generally able to lift, rotate herizontally, tilt, side shift and move around with a load without the use of outriggers, though outriggers may be fitted.

2.18 REPORTABLE INCIDEN (Ad 85 of 1993)

Each incident occurring at wolk or arising out of or in connection with the activities of persons at work or in connection with the use of plant or machinery in which, or in contequence of which -

- 2.18.1 ary person dies, becomes unconscious, suffers the loss of a limb or part of a limb or is otherwise injured or becomes ill to such a degree that he is likely either to die or to suffer a permanent hysical defect or likely to be unable for a period of at least 14 days either to work or to continue with the activity for which he was employed or is usually employed;
- 2.18.2 a major incident occurred; or
- 2.18.3 the health or safety of any person was endangered and where 2.18.3.1a dangerous substance was spilled;
 - 2.18.3.2the uncontrolled release of any substance under pressure took place;
 - 2.18.3.3machinery or any part thereof fractured or failed resulting in flying, falling or uncontrolled moving objects; or
 - 2.18.3.4machinery ran out of control,

2.19 INCIDENTS WHERE INVESTIGATION IS MANDATORY

Any incident during which one of the following occurred:

2.19.1 any of the criteria for a **Reportable Incident** was met;



- 2.19.2 a person was injured or could potentially have been injured;
- 2.19.3 equipment, plant or machinery was damaged;
- 2.19.4 a load was damaged during handling or operation of the equipment, plant or machinery and which could possibly result in a claim:
- 2.19.5 any unlawful action in connection with equipment, plant or machinery;
- 2.19.6 Transnet suffered a loss or disadvantage due to the improper operation, maintenance or control of equipment plant or machinery; or
- 2.19.7 If in the opinion of the General Manager Engil eering, Spoornet, The Group Risk Manager or the *supervisor*, such an investigation is necessary.
- 2.19.8 If an examiner finds that a piece of quit ment, plant or machinery was used without certification.
- 2.19.9 If an examiner finds that a piece of equipment, plant or machinery was used without indicated repairs being completed.

2.20 OEM

The original Equipment Manufacturer.

3. REFERENCES

- 3.1 Occupational realth and Safety Act (Act 85 of 1993) and its Regulations
- 3.2 The Engineering Profession of South Africa Act and it's Regulations (Act 114 of 1991)
- 3.3 National Road Traffic Act and it's Regulations (Act 93 of 1996)
- 3 Oser and Maintenance Manuals of Original Equipment Manufacturers (**OEM**'s)
- 3.5 Relevant SABS Standards and Codes of Practice

4. DUTIES

- 4.1 GENERAL DUTIES OF EMPLOYERS AND USERS OF MACHINERY. (Act 85 of 1993)
- Every employer shall provide and maintain, as far as is reasonably practicable, a working environment that is safe and without risk to the health of his employees.
- Without derogating from the generality of an employer's duties the matters to which these duties refer include in particular-



- 4.1.1 The **provision and maintenance of systems** of work, plant and machinery that, as far as is reasonably practicable, are **safe and without risks to health**:
- 4.1.2 **Taking such steps** as may be reasonably practicable **to eliminate or mitigate any hazard or potential hazard** to the
 safety or health of employees before resorting to personal
 protective equipment;
- 4.1.3 **Making arrangements for ensuring**, as far as reasonably practicable, **the safety and absence of risks** to health in connection with the production, processing, us, handling, storage or transport of articles or substances;
- 4.1.4 **Establishing**, as far as reasonably olacticable, what **hazards to the health or safety** of persons are attached to any work which is performed, any article or substance which is produced, processed, used handled stored or transported and any plant or machinery which is used in his business, and he shall, as far as reasonably practicable, further establish what precautionary measures should be taken with respect to such work article, substance, plant of machinery in order to protect the health and safety of persons, and he shall provide necessary means to apply such precautionary measures;
- 4.1.5 Providing such information, instructions, training, and supervision as may be necessary to ensure, as far as reasonably practicable, the health and safety at work of his employees;
 - As far as reasonably practicable, **not permitting any employee to do any work** or produce process, use ,handle, store or transport any article or substance or to operate any plant or machinery, **unless the precautionary measures** contemplated in paragraphs 4.3.2 and 4.3.4, or any other precautionary measures which may have been prescribed, **have been taken**;
- 4.1.7 taking all necessary measures to ensure that all the requirements of this Act are complied with by every person in his employment or on premises under his control where plant or machinery is used;
- 4.1.8 **Enforcing such measures as may be necessary** in the interest of health and safety;
- 4.1.9 **Ensuring that work is performed** and that plant or machinery is used **under the general supervision** of a person trained to understand the hazards associated with it **and who have the**



- authority to ensure that precautionary measures taken by the employer are implemented; and
- 4.1.10 causing all employees to be informed regarding the scope of their authority as contemplated in section 37(1)(b) of Act 85 of 1993.
- **4.2 DUTIES OF THE SUPERVISOR** (Ref. Old Code 29 Clause B.3)
 - 4.2.1 The *supervisor* must first and foremost act as the **person** responsible for maintenance and safety of equipment plant or machinery under his jurisdiction and thus act as representative of the *user* in this regard.
 - Note: The only way in which the Supervisor can remove this
 responsibility from himself is if the user understands and still
 disregards his written warnings or instructions regarding the safety
 of the relevant equipment plant or machinery.
 - 4.2.2 The **Supervisor** must further at all times be **aware** of the condition of the equipment maintained by his staff and **ensure** that the equipment is kept in a good and safe condition. He must withdraw from service any equipment which will prejudice safe working or endanger staff under his jurisdiction or members of the public
 - 4.2.3 The Supervisor must ensure that all the machinery, plant and equipment under his jurisdiction is examined in terms of extant instructions and that the findings of these examinations are ecorded on the logsheet pertaining to the plant concerned.

 (See clause 10.1 Administrative Instructions)
 - ♣.2.4 The Supervisor must scrutinise, date and initial all logsheets under his jurisdiction immediately after the Operations Manager has examined and signed the log-sheets. Where the examiner's report on the logsheet requires that remedial or other action must be taken, the Supervisor must take the action required as soon as possible in conjunction with the particular Operations Manager. The Supervisor must endorse the logsheets with particulars of the action taken. Such endorsements must be made directly below the last remarks made by the examiner.
 - 4.2.5 The *Supervisor* must arrange for the periodic annealing (where applicable) and testing of lifting tackle components, such as chains, hooks, shackles, etc., the periodic de-carbonising of air compressors and the cleaning of air receivers.



- 4.2.6 When equipment is due for routine attention the **Supervisor must** not wait until it is logged by the examiner, but must take the necessary action without delay in conjunction with the particular **Operations Manager**.
- 4.2.7 Any plant or **equipment** covered by a logsheet, when **loaned** to another business division, business unit or station, must be accompanied by the logsheet or logsheets and it is the duty of the owner to arrange for the logsheets to be forwarded to the new **Supervisor**. **The borrower must have the equipment examined** and scrutinise the logsheet or logsheets prior to placing the equipment in service. The new **Supervisor** must arrange for the necessary examination and testing during the period the plant or equipment is on loan.
- 4.2.8 The *Supervisor* must arrange that, when plant or equipment covered by a logsheet or logsheets, is transferred to another business division, business unit or station, the logsheet or logsheets accompanies the plant or equipment concerned. The *Supervisor* who receives such transferred plant must have the equipment examined and scrutinise the logsheet or logsheets prior to placing the plant or equipment in service. Where applicable the *Supervisor* must arrange to re-stamp slings, etc., with the station and depot code mark and identification number applicable to the new centre.
- 4.2.9 **Stocryisors** must **retain a record of local identification numbers** with particulars of lifting tackle components and assemblies under their jurisdiction.
 - The **Supervisor** must arrange to **file all logsheets**, **defect reports**, **modification and repair authorisations**, pertaining to
 plant and equipment under his jurisdiction in such a manner that
 they are **readily available for inspection**. Such documentation
 should be kept in the proximity of the equipment they cover, so
 that the logsheets can be referred to, should circumstances
 warrant it.
- **Note:** In the case of a depot or terminal where several pieces of equipment are being used throughout the terminal a centralised point should be established where all records are kept and made available.
- 4.2.11 When the **examiner** reports that some of the **equipment is not**available for examination the **Supervisor** must **take immediate**action in conjunction with the particular **Operations Manager**to try and find the missing equipment. If it cannot be found within a period of one month he must advise the **Operations Manager** in writing that the equipment must not be used and when found, that it must be reported to the **Supervisor** who will



then have it be examined. A notice to the effect that the item of equipment is missing and is considered unsafe must also be displayed on a conspicuous notice board. The equipment must be withdrawn from service with the necessary endorsement on the applicable logsheet. The Equipment must then be reported stolen and a copy of the Police report and the reference No. must be placed on the equipment file. A copy of the above documents must also be sent to the Group Risk Manager as well as the census authority.

- 4.2.12 Should a item of equipment, plant or machinery that previously was considered untraceable be found, the fact must immediately be reported to the SAPS, **Decrations Manager*, Risk Manager* as well as the Census authority. An investigation must then be made of the circumstances regarding the temporary loss of the item of equipment, plant or machinery. The report with details of the action taken must be filed in the equipment file and copies sent to the Risk Manager, Census authority and innecessary the SAPS.
- 4.2.13 Where lifting equipment bearing a code mark foreign to the centre or depot is found and where no arrangements have been made regarding the loan of such equipment, the lifting equipment must be returned to the department and/or centre to whole, it belongs, i.e. as indicated by the code mark stamped or stensined on the lifting equipment.
- **4.3 DUTIES ON THE EXAMINER** (Ref. Old Code 29 Clause B.4)
 - The examiner must thoroughly examine all machinery, plant and equipment situated within his defined area of examination, for defects, deficiencies or wear that affect, or could affect, the safe operation of the machinery, plant and equipment. He must also ensure that the provisions of regulations promulgated to ensure the safe operation of machinery, plant and equipment are met.
 - **Note:** Where steel structures form part of machinery or plant, the **examiner** must also thoroughly examine the structure for damage, cracks, corrosion or other defects which could affect the safe operation of the machinery or plant concerned.
 - 4.3.2 The findings of each examination must be entered on the logsheet (or logbook) applicable to the item examined. The date of the examination and the examiners signature must be endorsed on the logsheet.



- Note: Where no defects, deficiencies, etc., are apparent the examiner must endorse the logsheet, "In good order". The use of ditto or similar inscription marks on logsheets is not permitted.
- 4.3.3 The **examiner** and the **Supervisor** must ensure that **logsheets** are kept in a good order and arrange for replacement or repair of any torn or damaged logsheets. If logsheets are replaced the torn or full logsheets must be filed in the equipment file.
- 4.3.4 The *Examiner* must have in his possession a complete list showing clearly each item of machinery, plant and equipment examined by him. This list must be and tell after every inspection regarding new, withdrawn or transferred equipment.
- 4.3.5 Examiners must ensure that machinery, plant or equipment which they consider unsale for use, after examination, is not used. In all instances where unsafe machinery, plant or equipment is found during the examination the examiner must endorse the logs neet "UNSAFE NOT TO BE USED" and must advise the operator that the machinery, plant or equipment must not be used until repairs are affected.
- 4.3.6 The **exampler** must directly after this examination **inform both** the **Operations Manager** and the **Supervisor** about his remarks on the logsheet and retain their signatures as acknowledgement. The **Operations Manager** in conjunction with the particular **Supervisor** must then ensure that the machinery, plant or equipment is repaired or disposed of as scrap.
 - Where equipment is not available for examination the examiner must endorse the relevant logsheet accordingly, stating the reasons, and advise the Supervisor that he has not examined the said equipment. The Supervisor must then immediately inform the Operations Manager in his capacity as user of the unavailability of the equipment. The responsibility then rests with the Operations Manager in his capacity as user to take the necessary action to ensure the safety of the relevant equipment.

4.4 DUTIES OF THE OPERATIONS MANAGER

4.4.1 The *Operations Manager* is firstly responsible for **ensuring that** his staff complies with the minimum standard (*knowledge*, ability and certification) before allowing them to operate any



piece or item of plant, machinery or equipment covered by this code of practice.

- 4.4.2 The *Operations Manager* must further at all times be **aware** of the condition of the equipment used by his staff and **ensure that the equipment is kept in a good, safe, clean and neat condition**. He must withdraw from service any equipment which will prejudice safe working or endanger staff under his control or members of the public.
- 4.4.3 The *Operations Manager* must also **ensure** hat any piece or item of plant, machinery or **equipment being used by staff** under his control **complies with** the requirements of The **Occupational Health and Safety Act**.
- 4.4.4 The *Operations Manager* must ensure that any piece or item of plant, machinery or equipment being used by staff under his control is regularly inspected and tested according the guidelines of this code or practice.
- 4.4.5 The **Operations flanager** must **co-ordinate with the supervisor** and **make the equipment available for inspection and testing** as required by this code of practice.
- 4.4.6 The **Operations Manager** must ensure that **no equipment**, which is **not sumbered**, or **not covered by a certificate**, or is not in accordance with extant instructions, **be used**.
- 4.4.7 The Operations Manager must scrutinise, date and initial all ogsheets of equipment under his control immediately after the examiner has examined the equipment and endorsed the log-sheets. Where the examiner's report on the logsheet requires that remedial or other appropriate action must be taken, the Operations Manager must arrange with the Supervisor for the necessary remedial action to be taken and ensure that the equipment is not used until such a time that the abovementioned remedial action has been taken.
- 4.4.8 The *Operations Manager* must inform the *Supervisor* of any transfer scrapping or delivery of equipment whether new, hired, borrowed or transferred. He is also responsible to inform the census authority of the above changes.
- 4.4.9 Should any piece or item of plant, machinery or **equipment being used by staff** under his control be lost or untraceable the **Operations Manager** must firstly **investigate the circumstances of the loss**. Should the item still not be traceable he/she must then **immediately report the situation to The Risk Manager**,



S.A Police Services as well as the census authority. The **SAPS case No. must be included** in the correspondence to the Risk Manager and Census authority. **All documentation**, whether original or copies, must also be **filed in the equipment file**.

4.4.10 Should a item of equipment, plant or machinery that previously was considered untraceable be found, the fact must immediately be reported to the SAPS, Supervisor, Risk Manager as well as the Census authority. An investigation must then be made of the circumstances regarding the temporary loss of the item of equipment, plan or machinery. The report with details of the action taken must be filed in the equipment file and copies sent to the Risk Manager, Census authority and if necessary the SAPS.

4.5 **DUTIES OF THE OPERATOR**

The **operator** of equipment must ensure that:

- 4.5.1 he/she is **certified to coerate the particular piece of equipment** (in the case of a linetruck with a lifting capacity of 750 kg or more or in the case of a jib crane with a lifting capacity of 5000kg or more the **toerator** should be in possession of a valid certificate issued by TVTB [Transnet training board]);
- 4.5.2 the equipment or plant that he/she operates is in a safe condition before use, by doing a general visual inspection and if applicable, complete the daily logbook and/or checkheet for that piece of equipment.
- he/she **reports any defect or dangerous situation** in connection with the equipment immediately to the **supervisor**;
- 4.5.4 he/she **operates the equipment safely** and within it's designed limits;
- 4.5.5 he/she ensures that the equipment is in a safe condition when he/she leaves or stores it.

4.6 DUTIES OF THE INSPECTOR

4.6.1 The *inspector* is the enforcer of this Code of Practice, and as such must always be on the lookout for possible transgressions of this Code of Practice.



- 4.6.2 The *inspector* must do regular spot checks on the condition of machinery plant and equipment in his area of responsibility and the related documentation.
- 4.6.3 The *inspector* must do a systematic inspection on the condition of all the machinery plant and equipment in his area of responsibility and the related documentation at least once a year.
- 4.6.4 The *inspector* must give a full report of an 'inspection' to the person responsible for the equipment and forward a copy of the report to the Group Risk Manager, Transnet, the report must contain among other items at least the following:
 - 4.6.4.1 Equipment status report.
 - 4.6.4.2 Report on the quality and status of Cocumentation.
 - 4.6.4.3 Report on the standard and quality of examination.
 - 4.6.4.4 Report on the standard and quality of maintenance.
 - 4.6.4.5 Report on the standard of cereating.
 - 4.6.4.6 Report on the environment in which the particular piece of machinery, plant or equipment is used.

5. DATABASE OF LIFTING EQUIPMENT

- In order to proporty manage the equipment falling under the scope of this code of practice a database will be created and maintained by The General Manager Engineering, Spoornet.
- The following information will be required for every piece of equipment (Form A2):
 - 5.21 Asset no.
 - 5.z.2 Description.
 - 5.2.3 Category e.g. Overhead Electric crane, sling etc.
 - 5.2.4 Manufacturer
 - 5.2.5 Serial No
 - 5.2.6 Year of manufacture
 - 5.2.7 Capacity
 - 5.2.8 Centre
 - 5.2.9 Owner
 - 5.2.10 Date of last logsheet entry
 - 5.2.11 Date of last performance test.
- 5.3 A yearly census of the equipment will be done by **supervisors** and **users** at the beginning of each financial year. The census requires that all involved parties resubmit the information required by clause 5.2 on form to the database maintainer.



6. <u>AUTHORITY AND RESPONSIBILITY</u>

6.1 GENERAL DELEGATION OF AUTHORITY AND RESPONSIBILITY

- 6.1.1 The Managing Director of Transnet has delegated the authority to ensure the safe operation of the various types of equipment covered by this code of practice to the relevant executive directors who in their turn delegated the authority to the GEO.'s of the business units under their control. These CEO.'s have delegated the authority down their company structure in regulated and documented ways to the individual *users* and *perators* of the equipment.
- 6.1.2 The delegation of authority and the connected responsibility must be done in writing by any line manager but can only be done to the extent that he has received authority to delegate from his superiors. A copy of the letter of delegation must be forwarded to the Group Risk Manager for record keeping.

6.2 RECORD OF DELEGATED AT THORITY AND RESPONSIBILITY

- 6.2.1 The Group Risk manager is responsible to create and update a record of the structure of all delegated responsibilities and authorities related to this Code of Practice.
- 6.2.2 At the beginning of each financial year the Group Risk Manager is responsible for sending to each person, that it has record of, a letailed statement of his responsibility and authority. This has to be connected to an audit of all responsibilities to ensure that all the areas of exposure of Transnet has been adequately covered.

DELEGATED AUTHORITY AND RESPONSIBILITY OF *OPERATIONS MANAGERS*

- 6.3.1 The *Operations Manager* is responsible for ensuring the safe use of machinery, plant and equipment under his control.
- 6.3.2 The *Operations Manager* is responsible for ensuring that only machinery, plant and equipment under his control which are properly certified and for which the proper documentation has been issued are used.
- 6.3.3 The *Operations Manager* is responsible for ensuring that the *operators* operating the machinery, plant and equipment under his control are qualified, capable and duly certified to do so.



- 6.3.4 The *Operations Manager* has the responsibility and authority to suspend the certification of any *operator* that he deems not capable of competently operating a particular piece of machinery, plant or equipment under his control. The operator's operators card must be endorsed "Suspended pending re-certification by the TNTB".
- 6.3.5 The **Operations Manager** has the responsibility and authority to have any particular piece of machinery, plant of equipment under his control repaired and made safe to operate
- 6.3.6 The *Operations Manager* has the responsibility to report any defects on a particular piece of machinery, plant or equipment which becomes apparent either to him or the operator before or during operation as soon as possible to the *Supervisor*.
- 6.3.7 The **Operations Manager** has the responsibility and authority to withdraw any particular piece of machinery, plant or equipment under his control from service
- 6.3.8 The **Operations Manager** is responsible for ensuring that the **Supervisor** at well as the Census authority is informed of any scrapping transier or procurement of new machinery, plant and equipment under his control.
- 6.3.9 The **Operations Manager** is responsible for ensuring that all **Reportable Incidents** in connection with any particular piece of machinery, plant and equipment under his control is duly reported as required in Clause 7.1 of the Administrative Instructions of this Code of Practice.
- Incidents With Mandatory Investigations in connection with any particular piece of machinery, plant and equipment under his control are duly reported and investigated as required in Clause 7.4 of the Administrative Instructions of this Code of Practice.
- 6.3.11 The *Operations Manager* has the responsibility and authority to institute disciplinary action against *operators* that he deems to have acted negligently or irresponsibly in connection with any particular piece of machinery, plant or equipment.
- 6.3.12 The *Operations Manager* has the responsibility and authority to recommend in writing to the controlling officer of any other person that he deems to have acted negligently or irresponsibly in connection with any particular piece of machinery, plant or equipment that disciplinary action must instituted against the



particular person. A copy of such written recommendation must be filed on the equipment file. Details of any action or inaction of the particular controlling officer must also be filed in the equipment file.

6.4 DELEGATED AUTHORITY AND RESPONSIBILITY OF SUPERVISORS

- 6.4.1 The **Supervisor** is responsible for ensuring that machinery, plant and equipment which he is responsible for and are in service are safe to use
- 6.4.2 The **Supervisor** is responsible for ensuing that only machinery, plant and equipment under his jurisdiction which are safe to use are issued with proper certification and documentation.
- 6.4.3 The **Supervisor** has the responsibility to recommend in writing to the **Operations Manager** to suspend the certification of any **operator** that he deepes not capable of competently operating a particular piece of machinery, plant or equipment. The recommendation and details of the action or inaction of the **Operations Manager** must be filed in the equipment file of the particular piece of equipment, plant or machinery.
- 6.4.4 The **Supervisor** has the responsibility and authority to have any particular piece of machinery, plant or equipment under his junction repaired and made safe to operate.
- 6.4.5 The **Supervisor** has the responsibility and authority to withdraw he certification of any particular piece of machinery, plant or equipment that he deems to be unsafe or likely to sustain major consequential damage due to it's condition.
- The **Supervisor** has the authority to use his discretion in allowing the **Operations Manager** limited use of a particular piece of machinery, plant or equipment, mentioned in clause 6.4.5, should the situation require it..
- 6.4.7 The **Supervisor** however has the authority to issue a **stop certificate** for any particular piece of machinery, plant or equipment, mentioned in clauses 6.4.5 and 6.4.6, that he deems to be unsafe or likely to sustain major consequential damage due to it's condition even if the situation is critical.
- 6.4.8 The **Supervisor** has the authority to serve any person, performing actions in connection with any particular piece of machinery, plant or equipment, that he deems to be unsafe with a **warning notice**. A copy of such notice has to forwarded to the person's controlling



officer who then has to investigate whether disciplinary action can be taken against such person. Another copy of such notice must be filed in the equipment file.

- 6.4.9 The **Supervisor** has the responsibility and authority to declare any incident that he deems to have been dangerous, potentially dangerous or unnecessarily damaging to equipment, as "**an** incident where investigation is mandatory"
- 6.4.10 The *Supervisor* is responsible for ensuring that all *Guarantee defects* in connection with any particular piece of machinery, plant and equipment under his jurisdiction is duly reported as required in Clause 7.2 of the Administrative Instructions of this Code of Practice.
- 6.4.11 The **Supervisor** is responsible or ensuring that all **Recurring defects** in connection with any particular piece of machinery, plant and equipment under his jurisdiction is duly reported and dealt with as required in Clause 7.3 of the Administrative Instructions of this Coar of Practice.
- 6.4.12 The **Supervisor** has the responsibility and authority to institute disciplinary action against **examiners** that he deems to have acted negligently or irresponsibly in connection with any particular piece of machinery, plant or equipment.

6.5 **DELEGATED JUTHORITY AND RESPONSIBILITY OF EXAMINERS**

- 66.1 The **Examiner** is responsible for ensuring that all machinery, plant and equipment, which he examines and certifies, are safe to use and properly maintained.
- The **Examiner** has the responsibility to report all defects that he may find during his examination of any particular piece of machinery, plant or equipment and note it down on the relevant logsheet.
- 6.5.3 The **Examiner** is responsible for issuing machinery, plant and equipment, which he examined and found to comply with the requirements, with proper certification and documentation.
- 6.5.4 The **Examiner** has the responsibility to report any **operator** that he deems not capable of competently operating a particular piece of machinery, plant or equipment to the **Supervisor** for appropriate action by him/her.



- 6.5.5 The *Examiner* has the responsibility and authority to withdraw the certification of any particular piece of machinery, plant or equipment that he deems to be unsafe or likely to sustain major consequential damage due to it's condition. In such a case a stop certificate (Form A10) must be issued by him/her.
- 6.5.6 The *Examiner* has the responsibility to report any person, performing actions in connection with any particular piece of machinery, plant or equipment, that he deems to be unsafe to the *Supervisor* for appropriate action by him/her.
- 6.5.7 The **Examiner** has the responsibility to report any incident that he deems to have been dangerous, potentially dangerous or unnecessarily damaging to equipment it the **Supervisor** for appropriate action by him/her.
- 6.5.8 The **Examiner** has the authority to enter any premises where any particular piece of machiner, plant or equipment that he is responsible for examining is operated, situated or stored.

6.6 DELEGATED AUTHORITY AND RESPONSIBILITY OF INSPECTORS

- 6.6.1 The *Inspecto* r has the authority to enter any premises where any particular piece of machinery, plant or equipment that is owned by Transness operated, situated or stored.
- 6.6.2 The **Inspector** has the authority to request any information data or logsleet of any particular piece of machinery, plant or equipment that is owned by Transnet
 - The *Inspector* has the responsibility and authority to withdraw the certification of any particular piece of machinery, plant or equipment that he deems to be unsafe or likely to sustain major consequential damage due to it's condition.
- 6.6.4 The *Inspector* has the responsibility to investigate the competency of either or both the *Supervisor* and the *Examiner* in the instance that he had to enact clause 6.6.3 with out a request from either of the previously mentioned parties.
- 6.6.5 The *Inspector* has the responsibility and authority to declare any incident that he deems to have been dangerous, potentially dangerous or unnecessarily damaging to equipment, as "an incident where investigation is mandatory"

6.7 DELEGATED AUTHORITY AND RESPONSIBILITY OF OPERATORS



- 6.7.1 The *Operator* has the responsibility to operate any particular piece of machinery, plant or equipment safely, and only if certified to do so.
- 6.7.2 The *Operator* has the responsibility not to operate any particular piece of machinery, plant or equipment if it is not safe to be operated.
- 6.7.3 The *Operator* has the responsibility to report any defects on a particular piece of machinery, plant or equipment which becomes apparent before or during operation as soon as possible to the *Operations Manager*.
- 6.7.4 The *Operator* has the authority and responsibility to refuse to operate any particular piece of machinery, plant or equipment should it be:
 - 6.7.4.1 Unsafe to operate due to the condition of the equipment;
 - 6.7.4.2 Over the rated limits of the particular piece of machinery, plant or equipment.
 - 6.7.4.3 Unsafe to open to due to environmental conditions;
 - 6.7.4.4 Illegal to operate that particular piece of machinery, plant or equipment

7. FEEDBACK / REPORTING

7.1 REPORTABLE INCIDENTS

- 7.1.1 All **Nerortable Incidents** must immediately be reported to the Department of Labour on the form prescribed by the OHS Act. This form would also be available at local Risk Management officers.
- Copies of these reports should also be sent to the local Risk Management officer, the Executive Manager whose staff maintains the particular piece of machinery, plant or equipment as well as to the Executive Manager whose staff operates the particular piece of machinery, plant or equipment.

7.2 GUARANTEE DEFECTS

- 7.2.1 All defects on a particular piece of machinery, plant or equipment still under guarantee have to be logged on the logsheet with details about the action taken.
- 7.2.2 A report on the defect has to be sent to the Executive Manager whose staff maintains the particular piece of machinery, plant or equipment. (Form A-3)



7.2.3 A copy of each guarantee defect report must be filed in the equipment file.

7.3 RECURRING DEFECTS

- 7.3.1 All similar or identical defects which occur more than three times within a reasonable time on the same particular piece of machinery, plant or equipment being maintained or used by Transnet must be investigated by a competent third party independent from both the maintenance and perational staff.
- Copies of the report on the defect investigation has to be sent to: 7.3.2 7.3.2.1 the Executive Manager whose stuff maintains the particular piece of machine, picnior equipment;
 - 7.3.2.2 the Executive manager whose staff operates the particular piece of machinery, plant or equipment;
 - 7.3.2.3 The Risk Manager of the particular Business Unit; and 7.3.2.4 Group Risk Manager, Transnet.
- 7.3.3 The Managers of the mentenance and operational sections must decide in which shere the cause of the defect falls. Should this be impossible me services of a independent third party must be used. Appropriate action (disciplinary or preventative etc.) must then be decided upon and implemented.
- Transpet Risk Management will monitor trends for equipment 7.3.4 Transhet wide, and if the occurrence of a particular defect on a articular piece of equipment has too high a risk attached to it, the Noct Risk Manager is responsible to take appropriate measures to revent or reduce the risk of it reoccurring.
- A copy of recurring defect report and details of the action taken must be filed in the equipment file.

INCIDENTS WITH MANDATORY INVESTIGATIONS

- 7.4.1 All the investigations for the above type of incidents must be performed by a competent third party independent from both the maintenance and operational staff
- 7.4.2 Copies of the report on the investigation has to be sent to: 7.4.2.1 the Manager whose staff maintains the equipment; 7.4.2.2 the manager whose staff operates the equipment; and 7.4.2.3 Transnet Risk Management.
- 7.4.3 The Managers of the maintenance and operational sections must decide in which sphere the cause of the incident falls. Appropriate



action (corrective or preventative measures etc.) must then be decided upon and implemented.

8. <u>EQUIPMENT UPDATES / INSTRUCTIONS / SERVICE BULLETINS</u>

- 8.1 Should a manufacturer of a particular piece of machinery, plant or equipment issue an equipment update, instruction or service bulletin, copies will be forwarded to all the *users*, owners and maintenance staff for that particular series or type of equipment. The database of equipment will be used to determine to whom copies should be sent.
- 8.2 The *user* and *supervisors* must then ensure that the equipment update, instruction or service bulletin is then acted upon
- 8.3 A copy of the equipment update, instruction or service bulletin as well as details of the actions take in regards of it must be placed on the equipment file.
- 8.4 Should the particular piece of evalpment not be at the centre the *supervisor* will then be responsible to ensure that the bulletin reaches the relevant persons and that his fied appropriately.

9. SAFETY DEVICES / OPERATIONS

9.1 REQUIREMENT

- 9.1.1 All power driven lifting machines with a capacity of more than 5 ton must have a device in one form or another to prevent the **perator** from lifting a load higher than the rated capacity of the machine. (Act 85, Driven Machinery regulations 18.2.b.ii)
- 9.7.2 These safety devices must be mounted such that they do not have to be re-calibrated after regular maintenance both to the machine as well as to the device.

9.2 INSPECTIONS

9.2.1 The safety devices must specifically be examined during the regular examinations of the machinery and all examinations must be individually noted and signed off on the equipment logsheet.

9.3 CALIBRATION

9.3.1 The devices must be calibrated yearly or more often if necessary and a program for these calibrations must be filed in the equipment file. All calibrations must be individually noted and signed off on the equipment logsheet.



10. ROUTINE

10.1 GENERAL EXAMINATION PROCEDURES OF MACHINERY, PLANT AND EQUIPMENT

- 10.1.1 Logsheets, numbers 9, 10 and 66, must be used by **examiners** to record the results of periodic examinations with a view to report and attend to all defects, wear or malfunction, which may affect the safe operation of the equipment or the safety of the **operator** or other persons.
- 10.1.2 **Supervisors** must arrange the following for all new machinery, plant and equipment under their juric diction before the item concerned is placed in service:
 - 10.1.2.1the issue of initial logsheets, weept where the equipment has been manufactured by a Transnet workshop and logsheets and certification has been issued by them;
 - 10.1.2.2open an equipment fie for it;
 - 10.1.2.3ensure that logsherts, valid load test and material certificates, contracts and other relevant certificates, documentation and information from the manufacturing centre are filed in the equipment like as required by clause No. 16.1
 - 10.1.2.4con sleep and send a census form (Form A-2) to the census authority according to the instructions in clause 5 of these instructions.
- 10.1.3 The last date of certification or testing shown on a completely illed logsheet and the date of manufacture, if known, must be endorsed prominently on the new logsheet. Where equipment is subject to periodic testing, the expiry date for the valid test certificate must be endorsed in red on the bottom right hand corner of the relevant logsheet.
- 10.1.4 Where the last date of test is unknown, or if any doubt exist when the last test was carried out, the new logsheet must be endorsed: "To be Tested". The particular piece of machinery, plant or equipment must be withdrawn from service and only placed back in service when it has successfully been tested.
- 10.1.5 In the event of a logsheet for a particular piece of machinery, plant or equipment being lost (See also Clause 16.1.4 of these instructions):
 - 10.1.5.1Every effort must be made to trace the missing logsheet and/or establish how the logsheet was lost.



- 10.1.5.2The **Supervisor** must advise all concerned that the logsheet has been lost, including:
 - 10.1.5.2.1The *Examiner* of the particular piece of machinery, plant or equipment;
 - 10.1.5.2.2The *Operations Manager*;
 - 10.1.5.2.3The Risk Manager of the Business Unit;
 - 10.1.5.2.4The Group risk Manager; and
 - 10.1.5.2.5 The census authority
- 10.1.5.3Details as to how the logsheet was lost, or presumed lost, must be recorded in one or more affidavits by the **Supervisor** and/or relevant parties.
- 10.1.5.5The affidavit/s must be filed in the equipment file.
- 10.1.6 When it is necessary due to new excifications to alter existing information appearing in the heading of a logsheet, the existing information must be crossed out in such a manner that it remains legible and the new internation must be inserted. Letters, reports or other documen ation explaining the changes must be filed in the equipmentalie.
- 10.1.7 The identification number appearing on the logsheet may not be altered freder any circumstances. Where the identification number is changed a new logsheet must be issued and the existing logsheet including letters, reports or other documentation explaining the changes must be filed by the *Supervisor* in the equipment file.
- 01.8 Under no circumstances may correction fluid be used to obliterate any information or entries on a logsheet.

DAILY / SHIFT TASKS

- 10.2.1 The *operator* of the piece of equipment must ensure that the equipment is safe to operate before he/she starts to operate it. For this purpose the *operator* must perform a daily task. The *operator* must complete the relevant daily task form(Form A7 Logsheet No. 385) should there be no form for that particular piece of equipment a visual as well as a functional check of the piece of equipment must be made by the *operator* before he/she starts to operate it.
- 10.2.2 In the case of multiple users during a shift, the user must assign one person to do the above mentioned shift task.



11. AUTHORITY FOR EXEMPTIONS / REPAIR / MANUFACTURE.

11.1 EXEMPTIONS FROM AND EXTENSIONS TO EXAMINATION AND/OR TESTING PERIODS

- 11.1.1 If exceptional circumstances exist and all other alternatives have been considered, and the only solution is the exemption or extension in respect of the examination and/or testing of equipment for a maximum of one regular inspection, the *Supervisor* can make this decision provided that the maximum safety is ensured at all times. Should an immediate second or permanent exemption be necessary the exemption may only be granted by a *Professional Engineer*
- 11.1.2 In each case where an exemption of extension in respect of the examination and/or testing has been granted, the relevant logsheets must be endorsed accordingly with the amended periods for examination and or testing, and will only be valid while conditions exist that leads the application as described in Clause 11.1.1.
- 11.1.3 If the exemption of extension in respect of the examination and/or testing are withdrawn because of changed circumstances, the prescribed examination and test periods must be restored.
- 11.1.4 If **evalures** and other authorised officers consider it necessary in the interest of safety, they shall at all times have the right to cancel an exemption or extension in respect of the examination and/or testing periods. The person concerned must endorse the elevant logsheet accordingly.
- If **examiners** and other authorised officers consider it necessary in the interest of safety, they shall at all times have the right to required the immediate examination and/or testing of any particular piece of equipment even if it has a valid exemption certificate. The person concerned must endorse the relevant logsheet accordingly including the reasons for the particular action.

11.2 WELDING ON LIFTING TACKLE AND LIFTING EQUIPMENT

11.2.1 No electric arc or oxyacetylene welding or flame cutting is permitted on lifting tackle components and lifting appliances without prior written authority from a *Professional Engineer*. All requests to undertake such welding or cutting must indicate the proposed method of welding or cutting and other relevant information. (Where possible drawings must be provided).



- 11.2.2 After completion of the welding or cutting an examination and performance test must be done by a *competent person* and the Logsheet must be endorsed as such.
- 11.2.3 The written authorisation for the welding or cutting as well as inspection reports, X-ray photos etc. must be filed in the equipment file and a copy of the authorisation must be attached to the Logsheet.

11.3 MODIFICATION TO EXISTING LIFTING EQUIPMENT

- 11.3.1 Proposed modifications to load bearing parts of existing lifting appliances (e.g. cranes, chain blocks, stinddle-carriers, etc.) must be referred to a *Professional Engiseer* for approval before the modification work is commenced and the drawings for existing lifting equipment must be amended whenever modifications to such equipment are effected.
- 11.3.2 After completion of the modification an examination and performance test must be done by a *competent person* and the Logsheet must be endersed as such.
- 11.3.3 The written authorisation for the modification, new drawings as well as inspection reports, X-ray photos etc. must be filed in the equipment ite and a copy of the authorisation must be attached to the Logsheet.

11.4 COMBINING LIFTING APPLIANCES OF DIFFERENT CAPACITIES

- (i.e. a 3 ton chain block on a 500 kilogram runway) should be avoided wherever possible but where combinations of unequal capacity in use for a relatively short period, e.g. while chain blocks are removed for testing, the **Supervisor** must ensure that the capacity of the equipment which can safely accept the lesser load is not exceeded during the period the lifting equipment safe working loads are at variance.
- 11.4.2 Where combinations of unequal capacity are permanent, the equipment which has the higher capacity must be de-rated to that of the equipment with the lower capacity and may not be upgraded again without the written authority of a *Professional Engineer*.
- 11.4.3 In the case of gantries, runways, swing jibs, etc., the reduced safe working load must be stencilled on the girder or jib and in the case of electric or pneumatic hoists, chain blocks, etc., a brass plate must be fitted in such a manner that it, as far as possible,



- obscures any maker's capacity markings. The brass plate must bear the identification number and the reduced safe working load.
- 11.4.4 In cases where the safe working load is typed on the hook, the existing safe working load markings must be peened out and the de-rated safe working load typed onto the hook.
 - Note: The safe working load of the hook may never be upgraded again.
- 11.4.5 Maker's capacity markings, cast or forged in relief on the hook must be ground off, in such a manner that the main body of the hook is neither damaged or reduced in cross-section.
- 11.4.6 The relevant logsheets must be endersed accordingly, the reduced safe working load must be indicated and all documentation detailing the reasons for the change must be filed in the equipment file.

11.5 LIFTING EQUIPMENT WORK NO IN TANDEM

- 11.5.1 When it is necessary to use lifting equipment of equal capacity in tandem, the lead to be lifted must not exceed 90% of double the safe working load of both items of such equipment used in this combination.
- 11.5.2 When it is necessary to use lifting equipment of unequal apacity in tandem, the load to be lifted must not exceed 90% of double the safe working load of the item of equipment with the smaller load capacity used in this combination.
- Two cranes working in tandem and employing a compensating device, the design of which has been approved by a *Professional Engineer*, may lift a single load provided that the load does not exceed ninety per cent of double the safe working capacity of the smaller capacity crane used in the combination.
- 11.5.4 Both the cranes used for a tandem operation must be of the positive power lowering type. Cranes with "free-barrelling" features may only be used if this feature can be positively excluded. Cranes which, due to the electrical wiring, require the controller to be passed through the "free-barrelling" position of the controller before entering the power lowering condition, may under no circumstances be used for tandem working.
- 11.5.5 The Engineer or Manager, whose staff maintains the cranes, (with the concurrence of a *Professional Engineer* in the instance that he/she does not have a suitable qualification and/or suitable experience) must agree in writing that the



- selected cranes are suitable for this method of working and is satisfied that the selected cranes are in good safe working order.
- 11.5.6 All lifts undertaken using the compensating device must be personally supervised by the **Supervisor** or any other responsible person appointed by the **Supervisor** and the lifting of loads must be avoided while strong winds prevail.
- 11.5.7 It must not be presumed that because it was previously agreed upon to work in tandem, future tandem working may be undertaken without requesting and receiving authorisation for it. Each case will be considered and decided on it's merits.
- 11.5.8 The written authorisation for the lift as well as any relevant inspection reports must be filed in the equipment file and a copy of the authorisation must be attached to the Logsheet.

11.6 AUTHORISATION TO OVER OND TRANES

- 11.6.1 Cranes may not be loaded in excess of their safe working load, but should circumstances arise where an exception is necessary, full particulars must be referred to the relevant manager or engineer who may authorise, with the concurrence of a *Professional Engineer* in the instance that he/she does not have the necessary qualification and enough suitable experience, an overload in writing of up to twenty five per cent above the safe working load on cranes which are maintained by staffunder their control.
 - Overloads, which are above the safe working load plus twenty five per cent of the safe working load, will not be permissible under any circumstances.
- 11.6.3 On receipt of an application the manager must arrange for an examination of the crane and ensure that all aspects of the crane are in good working order.
- 11.6.4 In all cases of overloads the manager must keep a permanent record indicating :
 - 11.6.4.1By whom the overload was authorised.
 - 11.6.4.2Crane number.
 - 11.6.4.3Full details of the load lifted (including mass).
 - 11.6.4.4Date load was lifted.
 - 11.6.4.5Details of *Professional Engineer's* concurrence



- 11.6.5 Every possible alternative must be examined before seeking authority to overload a crane. For instance, the division of the load, or the assistance of other cranes may overcome the difficulty.
- 11.6.6 When an overload has been authorised, it must not be presumed that future similar overloads may be lifted without prior authority. Each case will be considered and decided on it's merits.
- 11.6.7 The operation of lifting an overload must be supervised by an Artisan (Millwright work), or other competent employee and must be avoided while strong winds prevail.
- 11.6.8 After completion of the overload an examination of the crane must be done and the **examiner** must be satisfied that all aspects of the crane are still in good working order.
- 11.6.9 The written authorisation for the overload and written reports of the lift as well as inspection reports before and after the lift must be filed in the equipment lile and a copy of the authorisation must be attached to the corpnect.

12. STORAGE OF EQUIPMENT (MOTHBALL)

- 12.1 STORAGE OF SURPLUS OR REDUNDANT SLINGS, LIFTING TACKLE AND/OK EQUIPMENT
 - or surplus because of changed conditions or methods and the condition of the slings, lifting tackle and/or equipment is such that scrapping cannot be justified, the **Supervisor** can store the above mentioned equipment until required, or until disposal is arranged.
 - 12.1.2 The slings, lifting tackle and/or equipment must be placed in storage in an area which can be securely locked to prevent the entry of unauthorised persons and which is so constructed that material stored therein cannot be removed without consent of the *Supervisor*. This place of storage should not be such that other staff are required to regularly enter the area to obtain other materials stored therein.
 - 12.1.3 The **Supervisor** must accept full responsibility for slings, lifting tackle and/or equipment held in storage under his jurisdiction and must take reasonable care that deterioration will not easily occur.



- 12.1.4 The relevant logsheets must be endorsed, "PLACED IN STORAGE", and while the equipment remain in storage the examination, annealing, (where applicable) and testing may be suspended.
- 12.1.5 Where it is necessary to withdraw a item from storage for further use, the item concerned must be thoroughly examined, and if applicable, annealed and tested irrespective of the last date of examination and/or testing and the relevant logsheet endorsed accordingly.

13. PROHIBITIONS

13.1 LIFTING EQUIPMENT OF RAIL CONSTRUCTION

- 13.1.1 Under no circumstances must rails by used for future lifting equipment or lifting appliances and all existing lifting appliances or equipment of rail construction may not be used in future.

 Examiners and Supervisors bust cancel all logsheets and/or logbooks for lifting appliances or equipment of rail construction.
- Note: Where self's poorting jib cranes, constructed in accordance with drawing CME 2531/15-000 have been reinforced in accordance with letter NHH.B. 1365 of 26 August 1975, this equipment may be retained in service.
- 13.1.2 In all cases where it is essential that rails be used, e.g. the track on overhead crane structures these must not be taken into account in the way of load bearing, for design purposes.

13.2 LIFTING EQUIPMENT: BOILER TUBES AND SIMILAR STEEL TURING

13.2.1 Second-hand boiler tubes and similar steel tubing must not be used in the manufacture of lifting equipment or scaffolding, nor for lifting purposes.

14. DERATING LIFTING EQUIPMENT

- 14.1 When it is necessary to de-rate lifting equipment (i.e. reduce the safe working load) the *Supervisor* and the *Operations Manager* must concur that the lifting equipment be de-rated.
- 14.2 The **Supervisor** must advise the head of the business division or the business unit concerned, in writing, that the lifting equipment has been derated and the reasons therefore.



- 14.3 All load/radius indicators, load diagrams or charts, etc., fitted to or provided with the lifting equipment, must be changed to the de-rated safe working load.
- 14.4 The existing safe working load stencilled on the lifting equipment must be obliterated and the new de-rated safe working load must be stencilled on in place thereof.
- 14.5 The existing safe working load stamped on the lifting equipment components eg. hook/s etc., must be obliterated and the new de-rated safe working load stamped on in place thereof and any other existing load marks which are contrary to the de-rated safe working load must be obliterated.
- 14.6 All logsheets/logbooks appertaining to the lifting equipment, including those for components e.g. hooks, etc., hust be endorsed to show that the safe working load has been de-rated and the reasons therefore.

15. STENCILING OF LIFTING EQUIPMENT

- 15.1 Every crane must be sten illed with the following particulars:
 - 15.1.1 Number.
 - 15.1.2 Safe working load (in kilograms below 1 000 kilograms and in tons and decreas thereof for 1 000 kilograms and over) and where applicable:
 - 15.1.3 The maximum radius at which the safe working load can be lifted.
- 15.2 When Stendilling the safe working load on cranes the abbreviation SWL must be used.
- 15.3 This stencilling must be maintained in a legible condition. Where necessary, i.e. in locomotive sheds, the stencilling must be cleaned of dirt, soot, etc., at regular intervals.
- A notice bearing the wording: "This crane may only be operated by staff who have been certified competent in terms of Code of Practice No. 30 and are in possession of a valid TNTB operators card.." must be displayed in a prominent place in crane cabs.
- 15.5 This information must be stencilled, under competent supervision, in a prominent position on the crane, as follows:

TYPE OF CRANE	POSITION IN WHICH INFORMATION MUST BE STENCILLED
Overhead electric and hand operated overhead travelling cranes, "Goliath" type cranes, etc.	On both sides of the overhead cross girder of the crane.
Hand, steam, petrol or diesel powered travelling jib	On both sides of the crane jib.

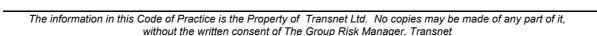


cranes (including break down cranes). Monorail jib cranes, Morgan and scotch derricks, self supporting and wall mounted swing jibs. Truck mounted jib cranes, etc.	
Portal and wharf cranes, "Titan" type cranes. Container handling cranes, etc.	On both sides of the portal structure facing the direction of travel.
Runways, of the single longitudinal girder type, etc	At suitable intervals on both sides of the longitudinal girder.

 Note: On runways over tracks used by steam locomotives the safe working load may be stencilled on both ends of the girder or in some other prominent position outside the area affected by smoke. The logsheet for the runway concerned must be endorsed accordingly.

Gantries (consisting of two uprights and a fixed cross member).	On both sides on the cress member or prominently an both sides of one of the uprights.
---	--

 Note: A suitable board, securely attached to the appliance, may be used instead of stencilling in some applications.



16 RECORDS

16.1 EQUIPMENT FILE

- 16.1.1 Each piece or set of equipment subject to this Code of Practice shall have a file.
- 16.1.2 This file will be the responsibility of the *user*.
- 16.1.3 The file shall contain the following for the particular piece of equipment if applicable:
 - 16.1.3.1A copy of the initial contract for the procurement.
 - 16.1.3.2The initial Load test certificates.
 - 16.1.3.3All defect reports during the warm nty period.
 - 16.1.3.4All jobcards for maintenance work done.
 - 16.1.3.5All accident reports related to the equipment.
 - 16.1.3.6All service bulletins and equipment updates.
 - 16.1.3.7All authorisations or relairs including drawings.
 - 16.1.3.8All authorisations for modifications including drawings.
 - 16.1.3.9All authorizations for welding including drawings.
 - 16.1.3.10All authorizations for special lifts e.g. overloads etc...
 - 16.1.3.11All authorisations for exemptions of this Code of Practice.
 - 16.1.3.11 All logsheets older than one year.
- 16.1.4 Skeuld there not be such a file for that piece of equipment or fit you ast or destroyed the fist items in the new equipment file should be affidavits by both the *supervisor* and the *user* as well as other relevant parties, explaining the reasons for the creation of a new file. Copies of these affidavits must also be sent to the Group Risk Manager, Transnet with all the details of the equipment.
- 16.1.5 This equipment file must be kept by the *user* for at least five years after the equipment has been scrapped.
- 16.1.6 If equipment is transferred from one *user* to another the equipment file must be transferred with the equipment to the new *user*.

16.2 LOGSHEETS

16.2.1 All load tests, inspections maintenance work etc. must be noted and signed off on the logsheet by a *competent person* or the *examiner*.



- 16.2.2 The logsheet must serve as permanent record of all incidents related to the particular piece of equipment. All incidents related to it must be individually noted on the logsheet.
- 16.2.3 The correct logsheet must be used for the correct type of equipment.

17 PROCUREMENT

- All procurement of equipment, plant and machinery for Transnet which falls under the jurisdiction of this Code of Practice must be done according to the following requirements:
- 17.1 The instructions of the Transnet Tender Rules must be followed as far as the particular business unit is bound by them.
- 17.2 The equipment must be procured and supplied according to specifications approved by a **Professional Engineer** acting within the scope of his/her discipline.
- **Note:** If specification, does not exist for the particular equipment required, it must be a lower up.
- 17.3 The specifications mentioned above must as a minimum in general contain the following requirements and information:
 - 17.3.1 Description of the general requirements.
 - 17.8.2 Operating Conditions.
 - 3.3 Performance requirements including requirements for:
 - 17.3.3.1Capacity.
 - 17.3.3.2Expected economical life.
 - 17.3.3.3Safety standards.
 - 17.3.4 Quality Standards required (Generally along ISO 9001 lines)
 - 17.3.5 Legal requirements.
 - 17.3.6 Ergonomical requirements
 - 17.3.7 Documentation requirements including:
 - 17.3.7.1 Material certificates.
 - 17.3.7.2Load test certificates.
 - 17.3.7.3 Operations and maintenance manuals.
 - 17.3.7.4Spares lists.
 - 17.3.8 Training requirements.
 - 17.3.9 Warranty requirements.
 - 17.3.10 Service and back up requirements.
 - 17.3.11 Requirements for delivery and commissioning.
- 17.4 The technical recommendation for the equipment must be approved by a *Professional Engineer*.



17.5 It is advisable not to buy any equipment from a supplier who is not willing to supply his/her equipment with adequate and proper certification, documentation, training, warranty and after sales service.

18 HIRED EQUIPMENT

- All machinery, plant and equipment which would fall under the jurisdiction of this code of practice must be supplied with the necessary certification.
- The above mentioned machinery, plant and equipment must be treated as Transnet property and the necessary documentation must be issued for it.
- All the stipulations such as regular examinations and the required performance tests as required by the Code of Practice must be complied with as the user is still responsible for the safety of the equipment.
- Note: The resp (nsiblity for regular inspections may contractually rest with the lessor. However if the period of inspection is more than that prespribed by this Code of Practice, parallel inspections according to the requirements of this Code of Practice must be carried out.

19 RENTING OUT TRANSNET EQUIPMENT

- 19.1 All machinery, plant and equipment which would fall under the jurisdiction of this code of practice and is rented out to any private concern must be supplied to the lessee with the necessary certification.
- These above mentioned machinery, plant and equipment stays the property of Transnet and it must be ensured that the equipment is maintained in a proper and safe condition.
- 19.3 Thus regular inspections must be done on the equipment according to the stipulations of this Code of Practice.
- **Note:** It must be ensured that the lessee is contractually bound to the stipulations of this Code of Practice. Should this not be possible or practical the business unit that is renting out the machinery, plant and equipment must carry the responsibility and cost for ensuring that the relevant examinations and performance testing is done,



20 AMENDMENTS

- 20.1 This Code of Practice will be amended from time to time as it will need to change in order to stay relevant and practical.
- 20.2 The reasons for amendments can be placed the following categories
 - 20.2.1 Statutory environment changes.
 - 20.2.2 Changes in the company structure
 - 20.2.3 Practicality changes.
 - 20.2.4 Changes in technology.
- 20.3 Any **user** of this Code of Practice may propose changes to it be it business units or employees of the Transnet group. Proposed amendments must be sent to the Group Risk Manager, Transnet on Form A-1.
- 20.4 Each proposal will be considered on its own merits as well as on the impact it will have or the company.
- 20.5 Changes in legislation that directly affects this Code of Practice will force a mandatory amendment to it.
- 20.6 Each amendment will be approved by Transnet's CEO, or someone delegated by him in writing, before issue.
- 20.7 Amendments will only be sent to registered holders of copies of this cole of Practice.
- Zo8 Each amendment will be entered by the holder into the amendment register in the front of the Code of Practice.
- 20.9 Each amendment will come with instructions about the removal and destroying and replacement of certain pages. These instructions must be followed as failure to do so will out date the particular copy of the Code of Practice.
- 20.10 When the amount of amendments become impractical a complete new issue of this Code of Practice will be issued.

21 DISTRIBUTION

21.1 In order to ensure that all holders of this Code of Practice receives amendments, a distribution list for this Code of Practice will be held by the issuer - The Group Risk Manager, Transnet.



- 21.2 Each distributed copy will have an unique number.
- 21.3 Each holder of a copy of this Code of Practice will be personally responsible to inform the Group Risk Manager, on the provided tear off forms, of:
 - 21.3.1 A change of address;
 - 21.3.2 A change of owner ship of the code
 - 21.3.3 Receipt of amendments.
- 21.4 Any requests for copies of this Code of Practice must be addressed to The Group Risk Manager Transnet, Transnet Park, Parktown.

22 **RELEVANT ADRESSES**

The Group Risk Manager Transnet,

Transnet Park, **PARKTOWN**

The Lifting Equipment Census Authority

Roon 420 Lek street **BRAMFONTEIN**

The Director (Mechanical)

Occupational Safety Dept of Labour Private bag X117 **PRETORIA**

0001

The Transnet Lifting Equipment Inspection Authority

(TLEIA)

c/o The Group Risk Manager

Transnet Park, **PARKTOWN**

Mr A S le Rodi Chief Executive

(Spoorret) Room Umjantshi House

JOHANNESBURG

Mr C A Möller Chief Executive

(Petronet) Room 107

202 Smith Street

DURBAN

Mr I Funnell Chief Executive

(Portnet) Room 603

101 De Korte Street

BRAAMFONTEIN

Mr N P Mageza Chief Executive

(Autonet) Room 313

Autonet Building

2 Carse O'Gowrie Road

PARKTOWN

Me. Hazel Ralefeta **Managing Director**

Viamax (Pty) Ltd Ground Floor Cradock Place

Mr M F Myburgh Chief Executive

(Airways) 6th Floor

Airways Park



10 Arnold Road ROSEBANK

Jones Street
JOHANNESBURG INTERNATIONAL AIRPORT

Mr L R Raath
Acting Chief Executive
(Promat)
11th Floor
Promat Centre
27 Stiemens Street
BRAAMFONTEIN

Mr van Jaarsveld Chief Executive Officer Room 100 Apron Handling Building JOHANNESBURG INTERNATIONAL AIRPORT

Mr D W Janisch Chief Executive Manager (Protekon) Room 800 Union Square Building 80 Plein Street JOHANNESBURG Mr A M E Schultze Chief Executive (Transtel) Level 4 FORUM III Braampark BPAV MFONTEIN

Mr C Smit
Chief Executive Manager
(Transwerk)
Room 1, Transwerk Park
Lynette Street
Kilnerpark
PRETORIA

Mr M S S Mackintosh Ge eral Manager (Property) 12th Floor Room 1200 Total House 209 Smit Street BRAAMFONTEIN

Mr A Strauss
Executive Manager
Transnet Haritage Foundation
South Station Building
Cnr. Eloitana De Villiers Streets
JOHANNESBURG



COS4 ONIV

CODE OF PRACTICE NO. 29

Part 3: Equipment Instructions



PREVIEW CORY ONLY



Part 3: Equipment Instructions

1. **PURPOSE**

- 1.1 The purpose of this section of this Code of Practice is to determine firstly the general inspection procedure for plant and machinery, with emphasis on lifting equipment, within Transnet.
- 1.2 Secondly its purpose is to determine the inspection, testing as well as design, manufacturing and/or procurement critical procedures for particular groups of equipment.
- 1.3 Thirdly it's purpose is to do all of the above aimed at specified equipment which are in some cases unique to Transnet.

2. **REFERENCES**

- 2.1 Occupational Health and Cafety Act and Regulations Act 85 of 1993
- 2.2 Original Equipment Manufacturer's (OEM) operating, maintenance and inspection and testing instructions and manuals.
- 2.3 High mast light instructions.
- 2.4 Transmet Code of Practice No. 30.
- 2.5 Transnet Code of Practice No. 7
- Z. Relevant SABS Standards including:
 - 2.6.1 SABS 1126
 - 2.6.2 SABS 1144
 - 2.6.3 SABS 1358
 - 2.6.4 SABS 1594
 - 2.6.5 SABS 1599
 - 2.6.6 SABS 1636
 - 2.6.7 SABS 1637
 - 2.6.8 SABS 1638
 - 2.6.9 SABS 1639
 - 2.6.10 SABS 1640
- 2.7 Relevant BS Standards including:
 - 2.7.1 BS 466
 - 2.7.2 BS 2573 Parts 1 & 2
 - 2.7.3 BS 3481
- 2.8 Relevant ISO Standards



3. **GENERIC TEST AND EXAMINATION PROCEDURE**

- 3.1 The testing of the equipment must be undertaken by a competent artisan , delegated by the Supervisor to undertake these duties. He must be conversant with the maintenance of the equipment he is required to test.
- The mass piece used for testing purposes must be within 2.5% of the actual mass prescribed for the test.
- 3.3 The test piece must be lifted evenly without jerking or swaying to the height stipulated, maintained for at least end (Y) minute under normal as well as under E-stop conditions and thereafter lowered in the same manner.
- 3.4 Immediately after the test, the artisan conducting the test must thoroughly examine the appliance for signs of damage or defects which may become appart at as a result of the test. These defects, if any, must be endorsed on the applicable logsheet for the attention of the Supervisor and the logsheet cancelled.
- Note: Demage or defects which are apparent before the test, must at the discretion of the Supervisor, be repaired prior to the test being and claken.
- 3.5 The artist of conducting the test must endorse on the relevant logished the following detail:
 - 3.5.1 Mass of test load used, in kilograms
 - 3.5.2 Date of test
 - 3.5.3 Whether test was satisfactory or not
 - 3.5.4 Result of the post-test examination
 - 3.5.5 His name and signature
 - 3.5.6 Any comments he might have
- 3.6 The Supervisor in charge of the artisan undertaking the test must countersign the entry on the relevant logsheet, to certify that the test was properly conducted.

This competent artisan is known as an examiner (See definition 2.4 & 2.11)



4. **GENERIC EQUIPMENT INSTRUCTIONS**

4.1 HOISTS, CHAIN- AND ROPE PULLEY BLOCKS AND ASSOCIATED EQUIPMENT

- 4.1.1 Chain blocks, pull lifts, hand-, electric, or pneumatic powered hoists, equipped with link or roller load chains, must be tested annually to 1,25 times their maximum safe working load. The entire length of load chain, except for one half turn around the sprocket, gypsy or load sheave, must be run out and carefully examined. The test load must then be lifted to a height of 50% of the length of chain so run out. This will ensure that the entire length of chain and the hook is subjected to the test load. The entire length of chain, including that around the sprocket, gypsy or load sheave, must be thoroughly examined.
- 4.1.2 Where appliances are permanently fixed and operate in one location only, the feet load i.e. 1,25 times maximum safe working load must be placed flat on the ground under the appliance and then lifted from this position, through 50% of the normal working height of the appliance. The full length of chain must be carefully examined for defects, damage or wear on completion of the test.
- 4.1.3 It relectric or pneumatic powered hoist is not capable of affting 1,25 times it's safe working load, it must be tested to 1/1 times it's safe working load. The chain must be removed and tested with the hook to 1,25 times the safe working load of the powered hoist. The entire length of the chain and hook must be thoroughly examined on the completion of the test.
- 4.1.4 Hand-, electric-, or pneumatic powered hoists equipped with steel wire hoist ropes must for purposes of examination and testing be regarded as overhead cranes. The hooks (and cross heads where applicable) fitted on such hoists must be removed and tested at the prescribed intervals.
- 4.1.5 It is not necessary that chain blocks, pull lifts, suspended scaffold hoist (of the manually operated drum type), hauling blocks and single or multiple sheave blocks purchased from private industry, be tested prior to being placed in service if a manufacturer's test certificate is provided. Such test certificates will remain valid for one year from the date the equipment concerned was placed in service.



- Note: Where the above mentioned equipment is operated under cover of a manufacturer's test certificate, the test certificate number and date the equipment was placed in service must be reflected on the applicable logsheet.
- Electric or pneumatic powered hoists equipped with link or roller load chains must be tested before being placed in service irrespective of whether a manufacturer's test certificate is provided.
- 4.1.6 Chain blocks, electric or pneumatic hoists, pull lifts, rope pulley blocks and suspended scaffold hoists must have a factor of safety of not less than 5. Finaling and pulling blocks must have a factor of safety of not less than 4. Steel wire rope and natural or man made fixe ropes shall have a factor of safety as prescribed in clause 6.26 of Part 3 of this Instruction.
- 4.1.7 Rope pulley blocks, chain blocks, electric and pneumatic hoists, pull lifts, puting and hauling blocks, suspended scaffold hoists etc., must be examined at least once every month in a systematic manner, by the examiner and the result of this examination be recorded on the applicable logsheet.
- 4.1.8 Rope pulley blocks, chain blocks, electric and pneumatic noists, pull lifts, suspended scaffold hoists, pulling and bauling blocks, etc. must have stamped on them the following particulars
 - 4.1.8.1 Number
 - 4.1.8.2 Safe working load in kilograms below 1 000 kg and in tons and decimals thereof, for 1 000 kg and over.
 - **Note:** The markings are to appear in addition to the existing capacity markings of the manufacturer.
- 4.1.9 The marking of the above mentioned particulars on rope pulley block sheaves of light construction may be carried out using an electric stylus marking device instead of stamping with figure or letter types, if so desired.
- 4.1.10 Sheave blocks for rope pulley blocks must be individually numbered by means of a suffix a or b following the unit number. Sheave blocks for rope pulley blocks must as far as possible not be interchanged. Where it is necessary to replace one sheave block in the unit this sheave block must



be correctly numbered with the applicable unit number and suffix.

- 4.1.11 Suspended scaffold hoists of the manually operated drum type i.e. where the hoisting wire is manually wound around a drum to effect lifting action, must be tested annually to 1,25 times their maximum safe working load over a lifting height of not less than 5 metres. The full length of steel wire rope must be carefully examined for defects, damage or wear.
- 4.1.12 Hauling and pulling blocks, and suspended scaffold hoists, of the type where pairs of friction jaws progressively grip and pull against a steel wire rope, must be tested annually to 1,25 times their maximum safe working load, after being stripped, examined and repaired if necessary. The full length of steel wire rope must be examined for defects, damage or wear.
- Note Haulin and pulling blocks are included as it is possible that they ould be used for lifting a load at any time.
- 4.1.13 Single or multiple sheave blocks that are used in conjunction with hauling blocks, snatch blocks, and similar sheave blocks must be tested annually by suspending them from a fixed point and applying the under mentioned test loads for a period of at least one minute.
 - 1.13.1**Single sheave blocks**: Test load to be 2.5 times the maximum safe working load of the sheave block concerned.
 - 4.1.13.2**All other multiple sheave blocks**: Test load to be 2 times the maximum safe working load of the sheave block concerned.
- Note There is no objection to single or multiple sheave blocks being tested in a chain testing machine
- 4.1.14 Fibre or steel wire rope must be removed from rope pulley block assemblies and the single or multiple sheave blocks must be tested (including the bracket) annually to the test loads specified in clause 4.1.14 of part 3 of this Instruction. The fibre or steel wire rope must be carefully examined for defects, damage or wear before being replaced on the assembly.



- 4.1.15 If the hooks and/or chains on chain blocks, pull lifts, hand-, electric-, and pneumatic hoists fitted with load chains, and hauling blocks, are found to be damaged or defective they must be scrapped and replaced by a new hook or chain. Repairs to these components are not permitted.
- 4.1.16 Where shackles, rings, chains, etc., are used to suspend chain blocks, pull lifts, hoists, pulley blocks, etc., they must receive regular attention as prescribed.
- 4.1.17 The prescribed testing of rope pulley blocks, chain blocks, electric and pneumatic hoists, pull lifts and hauling blocks and suspended scaffold hoists, may be done by the respective Supervisors provided that suitable facilities are available and that the prescribed procedures are rigidly adhered to.

4.2 **BINS**

- 4.2.1 Bins for handling and, swarf and other materials must be examined at least once every three months by the examiner and the result of this examination be recorded on the applicable logoheet.
- 4.2.2 Ony bins of a design which has been approved by a craituate Engineer and which have successfully passed a proof loading of twice the intended safe working load, before being placed in service, may be used for the handling of materials in areas where staff are working. Also, that during design, due cognisance is taken of the type of material to be handled, the methods of handling to be employed as well as the magnitude of the loads involved.
- 4.2.3 The safe working load, in kilograms, must be stencilled prominently on all bins for handling sand, swarf and other materials.
- 4.2.4 Bins must be tested to twice the safe working load before being placed in service and after heavy repairs. The results of these tests must be endorsed on the applicable logsheet.

4.3 BULK CARGO BUCKETS AND SCOOPS

4.3.1 Bulk cargo buckets and scoops must be examined at least once every three months by the examiner and the result of this examination be recorded on the applicable logsheet.



4.3.2 The safe working load, in kilograms, must be stencilled prominently on all bulk cargo buckets and scoops.

4.4 GRABS OWNED BY TRANSNET

- 4.4.1 Mechanical or hydraulic grabs must be examined at least once every three months by the examiner, or where such grabs are used for loading or off-loading ships, on completion of the loading or off-loading of the ship concerned, by the examiner.
- 4.4.2 The results of the examination in terms of clause 4.4.1 must be recorded on the applicable logs nets. No. 9 and 66.
- 4.4.3 The operating chains (where fitted on grabs must be tested at least once every year and the result of this tests be recorded on the logsheet 10. 6t applicable to the operating chain concerned.

4.5 LADLES

- 4.5.1 Foundry lad es fitted with tilting mechanism and the lifting beam ascembly a all ladles must be examined at least once every month by the examiner and the result of this examinations be recorded on the applicable logsheets No. 9 and 6t respectively.
- 4.5.2 The lifting beam assemblies fitted on ladles, including mponents such as hooks, rings, links, etc. must be regularly tested at the periods as prescribed.
- The safe working load, in kilograms, must be stencilled on all lifting beam assemblies fitted to ladles.

4.6 BULK CARGO BUCKETS AND SCOOPS

- 4.6.1 Cages, platforms and similar type bulk cargo buckets and scoops for the raising or lowering of persons must be designed for that purpose only, have a factor of safety of not less than ten and be approved by a Professional Engineer.
- 4.6.2 The elevating mechanism and controls must be examined at least once every month by the examiner and the result of this examinations be recorded on the applicable logsheet No. 9.
- 4.6.3 The lifting appliance concerned must be tested to full capacity (Safe Working Load) prior to being placed in service and after every heavy repair and the safe working load that may be lifted must be clearly stencilled on the appliance.



4.7 LIFTING AND WORK PLATFORMS

- 4.7.1 Lifting and work platforms (hydraulic, mechanical and mobile) must be examined at least once every month by the examiner and the results of this examinations be recorded on the applicable logsheets.
- 4.7.2 Lifting and work platforms must be tested to 110% of it's safe working load prior to being placed in service and after every heavy repair and the safe working load that may be lifted must be clearly stencilled on the appliance.
- Note The operator must example and test the unit functionally after it has been assumbled, before use, and also before use at the comment ement of each shift.
- 4.7.3 Permanently installed work platforms with an adjustable height for maintenance to the outside of rolling stock in workshop areas in ust be examined systematically at least once every three nonths by the examiner and the result of this examinations be recorded on the applicable logsheets.

4.8 SKY-CLIMBERS

- 4.8.1 Powered scaffold hoists "Sky-climbers" are used either single or in multiples to raise or lower boatswains chairs, work-cages or platforms (with or without extensions) and must be examined at least once every three months by the examiner and the result of this examinations be recorded on the applicable logsheets.
- 4.8.2 The safety device and the optional automatic safety device must be stripped and tested functionally by a competent person, with experience of the maintenance of this equipment, at least once every two years.
- **Note** The functional test for the safety device requires that the steel wire rope be pulled through the unit sharply, to test the locking ability of the safety device.
- 4.8.3 The functional test for the optional automatic safety device requires that the independent safety rope be slackened to test the locking ability of the optional automatic safety device. This optional automatic safety device is provided as a safety measure should the steel wire rope break or slacken whilst the unit is in service.



- 4.8.4 The complete assembly must be thoroughly examined and tested functionally by the operator prior to use.
- 4.8.5 The powered scaffold hoists must be individually numbered and the safety devices and optional automatic safety devices, because they are easily detachable, must also be individually numbered.

4.9 SHEAR LEGS, TRIPODS AND DERRICK POLES

- 4.9.1 Shear legs, tripods and derrick poles must be examined at least once per month by the examiner and the result of this examinations be recorded on the applicable logsheets.
- 4.9.2 The safe working load, in knowns, must be clearly stencilled in a prominent position on all shear legs, tripods and derrick poles.
- 4.9.3 The shackle and not at the head of the shear leg or tripod (and where previoud on derrick poles) is subject to test procedures is prescribed.

4.10 WINCHES

- 4.10.1 Which is used for the lifting of loads must be systematically examined at least once every month by the examiner.
- must be systematically examined at least once every six months by the examiner.
- 4.10.3 The result of these examinations must be recorded on the applicable logsheets.

4.11 **ELECTROMAGNETS**

- 4.11.1 Electromagnets used in conjunction with cranes for lifting purposes must have the under mentioned information stamped in a prominent place on all such electromagnets.
 - 4.11.1.1Positive identification number.
 - 4.11.1.2Rated load (capacity) of the magnet in kilograms.
 - 4.11.1.3 Mass of magnet in kilograms.



- Note Manufacturer's name plates, indicating the serial number, type, capacity, etc., of the magnet must not be removed from such electromagnets.
- 4.11.2 Electromagnets used in conjunction with cranes for lifting purposes, must be examined at least once per month by the examiner.
- 4.11.3 At least once every six months such electromagnets must be subjected to an insulation test to earth and a continuity test of the coils. At the same time the terminal box and plug connections must be cleaned and checked.
- 4.11.4 The result of this examinations and tests must be recorded on the applicable logsheet No. 9.
- 4.11.5 Where supporting chain slings or bridles are provided on magnets, these attachments must be covered by a logsheet No. 66 and must be regularly examined and tested in terms of extant instructions.

4.12 AIRCRAFT CABIN LOADERS AND HYDRAULIC CARGO HOISTS

- 4.12.1 Aircraft cabin loaders and hydraulic cargo hoists must be systematically examined at least once every month by the examiner and be tested functionally to 110% of it's safe working load before being placed in service, after every beavy repair and thereafter at yearly intervals.
- The result of this examinations and tests must be recorded on the applicable logsheet No 9.
- 4.12.3 Manufacturers name plates, indicating the safe working load of aircraft cabin loaders and hydraulic cargo hoists must be retained and where not provided the safe working load must be stencilled in a prominent position.

4.13 MOTOR VEHICLE LIFTS

- 4.13.1 Motor vehicle lifts must be systematically examined at least once every month by the examiner and be tested functionally to 110% it's safe working load (capacity) before being placed in service, after every heavy repair and thereafter at yearly intervals.
- 4.13.2 The result of this examinations and tests must be recorded on the applicable logsheet No. 9.



4.13.3 Manufacturers name plates, indicating the capacity of motor vehicle lifts must be retained and where not provided, the safe working load (capacity) must be stencilled in a prominent position.

4.14 LIFTING BELTS

- 4.14.1 All lifting belts, e.g. belts for traction armatures, manufactured to drawing *CME 3164/15-000*, must be examined at least once every month by the examiner and be tested at least once per annum to 1,5 tin es the safe working load.
- 4.14.2 The result of this examinations and tests must be recorded on the applicable logsheet No. 9.
- Note The SABS is in the process of drawing up a Standard / Code of Practice for the inspection and testing of textile lifting belts. When it is accepted please refer to that code of Practice / Standard.

4.15 **BOATSWAINS CHAIRS**

- 4.15.1 Boats ains chairs must be examined at least once every much by the examiner and the result of this examinations be recorded on the applicable logsheet No. 9.
 - Doatswains chairs shall be so constructed as to prevent any occupant from falling there from and must be securely attached to prevent unintended detachment from the lifting medium.



 Note In the case of boatswains chairs of open construction, e.g. the marine type, the chair shall be fitted with a lifeline which shall be securely fastened around the occupant's waist to prevent the occupant from injury, should he fall from the chair.

4.16 TRACK LAYING GANTRIES

- 4.16.1 Track laying gantries and rail loaders must be examined at least once every month by the examiner and be tested to 110% of it's safe working load before, being placed in service, after every heavy repair and thereafter at yearly intervals. This test must be carried but by a reliable and competent person.
- 4.16.2 The result of this examinations and test must be recorded on the applicable logsheets.
- 4.16.3 The safe working load must be stencilled in a prominent position on all gan tes and loaders.
- 4.16.4 Lifting components used in conjunction with track laying gantries, and fail loaders i.e. scissors grips, etc., must be examined, tested and logged in accordance with extant instructions applicable to this type of equipment.

4.17 LIFT NO BAGS AND ANCILLARY EQUIPMENT

- Lifting bags and ancillary equipment, including regulators, control units, hoses, etc. must be examined at least once every three months by the examiner.
- Note During this examination, and after use, the
 examiner must inflate the lifting bags and check the bags for
 damage or leaks and check that the pressure regulators,
 relief valves, gauges, etc., are working correctly according to
 the manufacturers specification to ensure that the equipment
 is always in good working order for future use.
- 4.17.2 The result of this examinations must be recorded on the applicable logsheets.
- 4.17.3 A separate logsheet must be provided for each individual numbered item of the unit e.g. pressure regulators, control units, lifting bags, etc., because of the possible inter-change of items between units.



- 4.17.4 In addition to this examinations the equipment must be visually examined before use by the operator and leaking lifting bags and/or faulty regulators or control units must not be used for lifting purposes.
- 4.17.5 Manufacturers labels indicating the maximum lifting capacity and pressure must be retained on the lifting bags. Should the manufacturers labels be defaced or removed the maximum lifting capacity and pressure must be painted on the lifting bag.

4.18 **JACKS**

- 4.18.1 All manually operated jacks, with a lifting capacity in excess of two ton and a lifting height in excess of five hundred millimetres, must be systematically examined at least once every three months by the examiner.
- 4.18.2 Type A track jacks are exempted from the provisions of this clause, provided they are not used at any time to lift loads under which staff viii be required to work.
- Note The lifting height of a jack is defined as the difference in height from the fully lowered position to the fully raised position.
- 4.18.3 All power-operated jacks, excluding those which form part of machine designed for a purpose other than that of a jack, must be systematically examined at least once every month by the examiner.
- 4.18.4 The result of this examinations must be recorded on the applicable logsheets.
- 4.18.5 All jacks must have the following particulars stamped on them.
 - 4.18.5.1Number
 - 4.18.5.2Safe working load, in kilograms, below 1 000 kg and in tons and decimals thereof from 1 000 kg and over.
 - Note The above mentioned markings are to appear in addition to the existing markings of the manufacturer.

4.19 TRESTLES



- 4.19.1 For purposes of this instruction the term trestle shall be deemed to mean any device, whether adjustable or otherwise, used to support loads, e.g. motor vehicles or rail wagons undergoing repairs, etc. and on or under which staff may be required to work.
- 4.19.2 Trestles must be properly designed by competent staff and the design must be approved by a Professional Engineer. A registered and approved drawing must be prepared for each design.
- 4.19.3 Trestles must have the design safe working load in kilograms and the identification number clearly stencilled on the trestle in a prominent place.
- 4.19.4 Trestles must be examined before use by the person using the trestle and at least once every six months by the Examiner. The results of the examination undertaken by the Examiner must be recorded on a logsheet (Transnet No.9) (Form A4).
- 4.19.5 All such entries to include date, Examiner's signature and identification number of trestle, in addition to the condition report.
- 4.19.6 Defective, deformed or damaged trestles must be withdrawn from service for scrapping or repair. Steps must be taken to easure that such damaged or defective trestles are not inadvertently used.
 - **Note** A large number of drawings for various types of trestles are available from the Executive Manager (Transwerk) Killer Park. Requests for drawings must include full details of the type of trestle required, the mass to be placed on the trestle and the purpose for which the trestle will be used.
- 4.19.7 Trestles bought need not comply to 4.19.2 but must be supplied with a test certificate or else it must be thoroughly examined and a performance test of 2 x SWL must be done by a competent person. The SWL must be clearly stencilled in a prominent place on the new trestle before placing it in service.

4.20 LADDERS

4.20.1 All ladders, including telescopic, extension, free standing or self-supporting ladders, must be examined at least once



every six months by the Examiner and also before use by the person using the ladder.

- 4.20.2 The result of this examination of each ladder must be recorded on a Transnet Logsheet No.9
- 4.20.3 Fixed vertical ladders are to be constructed according to drawing *CME 1920/15-000* or to a design approved by a Professional Engineer.

5. CRANES

5.1 GENERAL

- 5.1.1 All types of cranes must be explained, tested and operated in terms of the act and the instructions contained herein. The following general list of cranes are subject to these regulations:
 - 5.1.1.1 Wharf graves
 - 5.1.1.2 Con aine handling wharf cranes
 - 5.1.1.3 Container handling stacking and road/rail transfer
 - 5.1.14 Overhead electric travelling cranes
 - 5. Mobile cranes (road or rail mounted travelling jib cranes including steam, petrol and diesel powered jib cranes)
 - 51.1.6 Breakdown cranes (steam and diesel powered)
 - 5.1.1.7 Gantries and runways of the single girder type and similar lifting structures
 - 5.1.1.8 Hand operated portable jib cranes
 - 5.1.1.9 Self-supporting or wall mounted swing jibs
 - 5.1.1.10Truck mounted jib cranes. (hydraulic or mechanically operated)
 - 5.1.1.11Cranes and derricks mounted on floating craft
 - **Note**: This list is not complete and is only to be considered for general purposes.
 - **Note**: Davits, used for purposes other than lifting or launching lifeboats on quays, vessels, etc., are subject to the provisions of this section..
- 5.1.2 All cranes must be examined for defects and wear at least once every month in a systematic manner, by the examiner. Multi-column gantries and crane rails on which overhead cranes operate must be examined for defects, etc., at least



once every six months, by the examiner and the result of this examination is to be endorsed on the relevant logsheets.

- 5.1.3 Mobile cranes must be staged on a level surface whilst any work is being carried out on the crane. The vehicle's hand brake must be applied and sufficient wedges or blocks placed in front of the wheels to prevent inadvertent movement of the crane if the hand brake should fail.
- 5.1.4 Supervisors must satisfy themselves that all cranes under their control are examined and certified to be in a satisfactory working condition before placing them in service.
- 5.1.5 Before cranes are placed in socice after every overhaul, and when re-erected on a new site they must be tested to an overload of twenty five per centrabove the safe working load and thereafter, a yearly penemiance test of ten per centrabove the safe working load over the complete lifting range.
- 5.1.6 Cranes may only be operated by staff who are certified competent in accordance with Code of Practice No. 30 (Instructions for Poiler Attendants, Operators and/or Divers of Plant), controlled by the General Manager (Infrastructure).

5.2 BREAKDOWN CRANES (STEAM AND DIESEL POWERED)

- 5.2. Breakdown cranes must be examined after returning from a breakdown. The results of this examination must be endorsed on the relevant logsheets.
- 5.2.2 Breakdown cranes whilst employed on breakdown duties at the scene of accidents are exempt from the provisions regarding overloading, but the officer-in-charge of the breakdown operations must assume responsibility for the safe working of the crane and all staff working in conjunction with the crane during such operations.
- 5.2.3 The officer in charge of breakdown operations must be a competent person or else another competent person with enough authority to overrule the officer in charge must be appointed as the responsible person and he must be present during such overload lifts.

5.3 GANTRIES AND RUNWAYS OF THE SINGLE GIRDER TYPE AND SIMILAR LIFTING STRUCTURES

5.3.1 For the purpose of this instruction a gantry is defined as a lifting structure consisting of two uprights and a single fixed



cross-member and does not include gantries with multiple uprights on which overhead cranes travel. Such multiple upright gantries are considered as an integral part of the overhead crane.

- 5.3.2 Gantries in the service of Transnet must at all time be in a safe condition and clearly marked with the safe working load. (In kilograms below 1 000 kilograms and in tons and decimals thereof for 1 000 kilograms and over).
- 5.3.3 Before a gantry is used, the Artisan must do an inspection for defects and the result of this inspection must be endorsed in the relevant logbook.

5.4 HAND OPERATED PORTABLE JUSCHANES

- 5.4.1 Hand operated portable jib cranes having link or roller type load chains must be tested annually to 1,5 times their maximum safe working load.
- 5.4.2 Hand operated portable jib cranes equipped with steel wire hoist ropes must be treated the same as cranes. Where hooks are perhanently fixed to the telescopic jibs, i.e. by welding or niveting, and which for some reason cannot be modified so that the hook can be detached, the hook tegether with the first section of the telescopic jib or beam to which it is attached must be sent to a Transnet workshop for testing.

5.5 F-SUPPORTING OR WALL MOUNTED SWING JIBS

5.5.1 Where swing jibs are used in a position where they may interfere with the operation of an overhead electric travelling crane, they must be painted a bright yellow colour to render them as conspicuous as possible. The painted jibs must be kept clean and re-painted when necessary.

5.6 TRUCK MOUNTED JIB CRANES. (HYDRAULIC OR MECHANICALLY OPERATED (THE "HIAB" TYPE))

- 5.6.1 Truck mounted jib cranes must be tested to the safe working load applicable to the crane.
- 5.6.2 Gantry type appliances mounted over truck platforms must not be considered as truck mounted cranes and the instruction relevant to gantries, chain blocks or hoists are applicable.



 Note Before use of a Truck mounted jib crane may be used, a daily task must be done and the relevant logsheet 385 must be completed.

5.7 CRANES AND DERRICKS MOUNTED ON FLOATING CRAFT

5.7.1 Cranes and derricks mounted on barges, lighters, pontoons or other floating craft and used for grab-dredging or lifting purposes are subject to the requirements as for cranes.

5.8 CRANES LIFTING PERSONS

- 5.8.1 Cranes or similar lifting machines may only be used to raise or lower persons provided that the trane or lifting machine is operated by a operator with proper certification.
- 5.8.2 In the case of a mobile crane the following is required:
 - 5.8.2.1 the cran must be properly secured on its outriggers
 - 5.8.2.2 the persons who are being hoisted must be effectively anchored to the cage, platform, etc.
 - 5.8.2.3 The cage, platform, etc must be fitted with an additional unstressed sling over the hook.

6. STEEL WIRE AND THE ROPES USED ON LIFTING EQUIPMENT

- 6.1 Steelwife and fibre rope slings, crane ropes and other ropes used for the purposes of lifting, lowering or suspending loads must be examined at least once every month by the examiner and the result of his examinations be recorded on the applicable logsheet No. 10.
- Steel wire or fibre ropes which form an integral part of any appliance must be examined at the prescribed periods for the appliance concerned, except that ropes fitted on cranes used in applications where the steel wire rope is subject to severe heat e.g. handling molten metal must be examined at least once every two weeks.
- When damage in a steel wire rope is suspected, white spirits must be used to thoroughly clean specific sections of the steel wire rope to enable further inspections. Under no circumstances must paraffin be used for this purpose.
- A metal label must be securely attached to all coils or drums of steel wire rope supplied to Transnet indicating the rope classification, number and size of rope and the coil or reference number.

 Supervisors must ensure that this information is inserted on the relevant logsheets when the rope is used for lifting purposes.



- 6.5 For a logsheet No. 10 to be a valid certificate the applicable line, i.e. in the case of new logsheets the first line, columns 1 and 2 must bear the date of manufacture of the sling or rope and the endorsement "New sling/rope issued, manufactured from Grade steel wire rope to Specification ..." (or in the case of fibre ropes or slings (both natural and manmade fibre) "New sling/rope issued, manufactured from fibre rope purchased to Specification"), followed by the signature of the person who prepared the sling or rope, and the signature of his Technical Supervisor in control of the shop in which the sling or rope was manufactured or prepared, which are to be reflected in columns 3 and 4 respectively.
- When slings or ropes used for lifting parcess, are prepared or manufactured, the manufacturing depot must issue the required certificate. In the case of the replacement of existing slings or ropes, the relevant logsheet must be certified and in the case of new slings or ropes a new logsheet must be provided and certified.
- 6.7 Steel wire rope slings made from new steel wire rope in a Transnet workshop, must have the steel wire rope manufacturer's name, certificate or coil number and date of manufacture for the new rope inserted on the legshebt.
- 6.8 Slings maintain tured by workshops outside Transnet shall be supplied with a load test certificate as well as the information required by 6.7
- A penyanent record, in book form, is to be maintained by each negural facturing workshop of all slings made and the Technical Superintendent of the shop concerned shall regularly peruse, date and initial this record, to ensure that it is properly maintained.
- In regard to separable lifting tackle assemblies such as four legged steel wire rope slings, lifting beams with steel wire rope components, etc., an identification number for the complete unit may be used and this number, together with a suffix (a, b, c or d, etc.) may be used to identify each individual component concerned. One logsheet must be used for all the steel wire or fibre rope components of each assembly. (Iron or steel components are certified on a logsheet No. 66).
- Full information in respect of each component constituting the assembly must be reflected against its specific suffix, on the logsheet concerned.
- 6.11 The safe working load for the assembly must be clearly stamped on the ring or other end unit. Instances where it is necessary to interchange steel wire ropes or components on essential lifting tackle



assemblies (i.e. container handling spreaders) the Supervisor may decide to allocate an individual number to each detachable steel wire rope or component and an individual number for the beam or spreader.

- 6.12 In these cases a separate logsheet No. 10 must be provided for each steel wire rope or for each set of steel wire ropes concerned, with a suitable logsheet for the lifting beam or spreader.
- 6.13 Natural and man-made fibre rope used in various applications should, as far as possible be of the types and sizes specified in the under mentioned specifications.
- 6.14 Natural fibre rope

Manila (Grade 2)	Specification	or	isa	al SABS 911-1980 Table 2
Cotton	Specification SABS 911-1980 Table 5		BS 911-1980 Table 5	

6.15 Man-made fibre repe

Polyamide (Nylon)	Specification BS 4928 Part 2 1974 Table 1 36
Polyerter	Specification BS 4928 Part 2 1974 Table 2
Pd ye hylune	Specification BS 4928 Part 2 1974 Table 3
Polypropylene	Specification BS 4928 -1973 Table 1

- (Manila grade 2 ropes are identified by a black thread in the centre of each of two strands of the rope and sisal ropes are identified by a red thread in the centre of one strand. Fibre ropes not being so identified should not be used for lifting purposes as they could be a lower quality rope. Cotton rope is not recommended for lifting purposes as it is very much weaker, size for size, than both manila and sisal rope. The practical working mass loads of the various types of fibre ropes are listed on drawing *CME 9195/0-000*).
- 6.15.2 Fibre ropes and fibre rope slings used for handling loads must be spliced only by competent, qualified persons. It is preferable that such ropes or slings be manufactured or spliced in a Transnet workshop.



- 6.15.3 The relevant identification details for the coil of fibre rope from which a fibre rope sling was made, must be recorded in the right hand top corner of the logsheet.
- 6.15.4 Fibre rope, especially man-made fibre rope, is susceptible to damage by various acids and other chemicals and deteriorates when continually exposed to direct sun-light and to the weather. Care must thus be taken when storing fibre rope and/or fibre slings, so that the possibility of undue damage or deterioration is eliminated.
- All steel wire rope and fibre rope slings, except flat woven fibre lifting slings and stringers on fruit skids, must be lifted with a standard black washer in one of the soft eyes often the main rope, stamped with the following particulars:
 - 6.16.1 Depot or station code mark
 - 6.16.2 Departmental code mark
 - 6.16.3 Number of slift
 - 6.16.4 Safe working load (in kilograms)
- 6.17 If preferred by manufacturers, the particulars in accordance with clause 6.16 can be engraved on the aluminium alloy ferrule used for splicing steer wire ropes by using a round stylus tip.
- 6.18 If how ver, manufacturers prefer stamping, it can be done to the wing specifications:
 - 7.18.1 Ferrule code No. 8 to 16 : 3 mm high x 0,5 mm deep
 - 6.18.2 Ferrule code No. 17 to 24 : 4 mm high x 0,8 mm deep
 - 6.18.3 Ferrule code No. 25 to 40 : 5 mm high x 1,0 mm deep
 - 6.18.4 Stamping on ferrules smaller than code No. 8 is not permissible.
- 6.19 Stringers of fruit skids must be fitted with a copper ferrule in place of the standard black washer. The particulars required in clause 6.16 must be stamped on the copper ferrule.
- 6.20 Flat woven fibre lifting slings must be clearly marked with the particulars required in terms of clause 6.16 Such marking must be printed in clear capital letters, using a black marking pen on a specially provided label or on the body of the sling.



- 6.21 The above mentioned identification or other particulars of all ropes or slings must also be recorded on the applicable logsheet in the spaces provided.
- Where steel wire rope is inseparably attached to a metal other than wrought iron, forging or casting by means of hand or machine splicing the steel wire rope may, if necessary, be subjected to the same test load as is applied to the metal forging or casting.
- Where fibre ropes are inseparably attached to ametal forging or casting by means of splicing, the fibre rope must be cut off prior to the test load being applied to the metal forging or casting, unless the test can be conducted without damaging or verloading the fibre rope.
- 6.24 After the test has been completed a new rope must be spliced, or the existing rope (after examination) must be re-spliced, to the metal component.
- Detachable interconnecting shackles must be used to connect steel wire or fibre rope slings to cumbersome lifting beams or spreaders, where it is impractical because of size or mass, to test or manufacture such assemblies as a unit.
- 6.26 A safety factor of six at least shall be used in the design calculations for all cited wire rope slings. A safety factor of ten at least shall be used in the design calculations for all natural or man-made fibre rope slings.
- 6.27 The safe working loads of two, three or four-legged slings must be reduced as the angle between the legs increases. An included angle of 120 degrees for any two legs is the maximum permitted angle, and when legs are so spaced, the safe working load is one half that at 0 degrees, i.e. the load capacity of one leg of the sling. The load reduction factors to be employed as the angle between the legs increases are as follows:

Included angle between legs	0°	30°	60°	90°	120°
Load reduction factor	1.0	0.96	0.86	0.7	0.5

EXAMPLE:

A one-leg sling:

Angle 0° safe working load 1 000 kg

A two-legged sling:

Included angle between legs:



0°	safe working load	2 000 kg
30°	safe working load	1 920 kg
60°	safe working load	1 720 kg
90°	safe working load	1 400 kg
120°	safe working load	1 000 kg

- 6.28 Under no circumstances may one leg of a two-legged sling assembly be used to lift a load in excess of half the indicated safe working load of the assembly.
- 6.29 For the purpose of calculating safe working loads, three and four-leg slings are to be treated as two-leg slings: The ring or other top-end unit on a three or four-leg sling must therefore be stamped with the safe working load applicable to a two-leg sling.
- 6.30 The provisions of clause 6.29 to not apply where multiple steel wire rope slings are attached to lifting beams, spreaders, etc., which are designed to flex under uneven load distribution.
- 6.31 Steel wire rope slings must not be used in applications where the sling is subject to severe leat, e.g. handling molten metal.
- 6.32 Steel wire or libre rope slings must not be used at Bosch tanks or chemical baths where the rope and splicing ferrule may be subjected to the conserve effect of the chemicals used.
- 6.33 It is presentable that steel wire rope slings are not provided with a permanent covering of any kind, e.g. rubber hose, foam plastics, etc. however where it is essential that such protection for loads be provided, the length of the covering must be less than half of the length between splicing ferrules or splices and such covering must be free to move over the full distance between splicing ferrules or splices.

7. <u>STEEL WIRE OR FIBRE ROPES ON OTHER APPLIANCES</u>

- 7.1 Once a steel wire rope fitted to a coaling appliance has been found to be defective and replacement of the steel wire rope has been recommended on the logsheet, the examiner must examine the steel wire rope concerned at least once every two weeks until the steel wire rope is replaced. The results of these examinations must be recorded on the relevant logsheet.
- 7.2 Whilst it is not usually considered necessary to examine steel wire or fibre ropes which are not used for lifting purposes, there are some applications where the failure of a steel wire or fibre rope used for haulage, etc., could have serious consequences. In these instances



there is no objection to the steel wire or fibre ropes used in these applications being treated in the same manner as those used for lifting purposes.

- 7.3 Wherever practicable, the steel wire or fibres ropes fitted to appliances shall be of sufficient length to provide at least three full turns on the drum at all times.
- 7.4 Steel wire ropes fitted to appliances used for lifting purposes, must be free of joints and must be of a construction and diameter which is suited to the diameter of the drums and sheaves over which they are to operate.
- 7.5 Steel wire ropes fitted to appliances used for lifting purposes, other than those mentioned specifically in this instruction, must have a factor of safety of at least six.
- 7.6 Steel wire ropes fitted to appliances other than those used for lifting purposes must have a factor of safety of at least four. Fibre ropes either natural or man-made fitted to appliances other than those used for lifting purposes hust have a factor of safety of at least eight.
- 7.7 Cranes used in applications where the rope is subject to severe heat, e.g. when handling molten metal in foundries, must be fitted with a steer wife rope having an Independent Wire Rope Core (I.W.P.C.)
- 7.8 Steel wire ropes on cranes used in applications where the rope is subjected to severe heat must be examined at least once every two walks.
- Steel wire ropes on wharf cranes used for "grabbing", i.e. using grabs to load or unload bulk commodities, must be examined at least once every two weeks by the examiner during the period they are used for grabbing purposes. The results of these examinations must be recorded on the relevant logsheet.
- 7.10 Once a steel wire rope fitted to a wharf crane has been found to be defective and replacement of the steel wire rope has been recommended by the examiner (or the Supervisor) on the logsheet, the examiner must examine the steel wire rope concerned at least once every two weeks until the steel wire rope is replaced. The results of these examinations must be endorsed on the relevant logsheet.
- 7.11 The safety factor for steel wire rope used on cranes, varies considerably, dependent upon the type of crane, the purpose for which it is used, and the intensity of use.



- 7.12 As a general rule it can be accepted that the safety factor for running steel wire ropes on cranes must equal or exceed the figures quoted below:
 - 7.12.1 Mobile road type cranes : Not less than 5.0
 - 7.12.2 Wharf and container handling cranes: Not less than 8,0
 - 7.12.3 All cranes not listed above : Not less than 6,0
 - 7.12.4 The safety factor for standing cases on cranes should not be less than 5.0.
- 7.13 Steel wire ropes fitted on cranes must be free of joints and must be of sufficient length to provide a least three full turns on the drum when lowered to the lowest vorking position. Steel wire ropes fitted on cranes must be of a construction and diameter which is suited to the diameter of the drums and sheaves over which they are to operate.
- 7.14 The rope used to support the conveyance or balance mass piece on a goods host must be such that the breaking load of the rope is at least six times the maximum working load for the hoists. When the load is equally shared by two or more ropes the factor of safety may be calculated with respect to the sum of their breaking loads.
- 7.15 Steel wire ropes fitted on goods hoists must be free of joints and must be of sufficient length to provide at least three full turns on the drum at all times.
- 7.16 Synchrolift hoist wires must meet the requirements of specification *No. 43-219* (Specification for steel wire rope for synchrolift).
- 7.17 Steel wire rope must be discarded and not used again for the purpose of lifting loads if :-
 - 7.17.1 In any length of rope equivalent to ten diameters of the steel wire rope concerned, the total number of **VISIBLE BROKEN WIRES** exceeds 5% of the total number of wires:

 OR
 - 7.17.2 The steel wire rope shows signs of damage or kinking which could reduce the load carrying capacity of the steel wire rope:

OR



7.17.3 The steel wire rope shows signs of severe external and/or internal corrosion.

OR

7.17.4 The core of the steel wire rope is broken and/or protrudes through the lays of the steel wire rope:

OR

7.17.5 It shows signs of excessive chafing, wear or undue uneven wear, e.g. flats on the area of the strands;

OR

- 7.17.6 The steel wire rope shows signs of other defects which reduce the load carrying capacity of the steel wire rope.
- 7.18 In order to determine the condition of the core and to establish if the internal corrosion is present, it is necessary for the examiner to periodically open the lays of the steel wire rope at suitable distances along the length of the rope, using a marlin spike.
- 7.19 Flat woven man-made fibralifting slings are made of nylon, polyester, or polyprobylene illament yarn and must be purchased in accordance with British Standard Specification Number 3481: Part 2. However, as the British Standard Specification No. 3481 uses a factor of safety of six and Transnet requires a factor of safety of ten, this discrepancy must be taken into account when establishing the size of six averagined, prior to placing the order.
- 7.20 Flaword man-made fibre lifting slings must be examined throughout their length for surface chafe, cross or longitudinal cuts in the webbing, cuts or other damage to the selvedges and any deficiency in the stitching or damage to the eyes. Where metal end fittings are provided these must be examined for defects.
- 7.21 The effective length of a flat woven man-made fibre lifting sling must be measured as shown in drawing MTV 517 Sheet 26 (Page xix).
- 7.22 Flat woven man-made fibre lifting slings are to be used in the configurations as shown in drawing MTV 517 Sheet 27 (Page xx).

8. LIFTING TACKLE COMPONENTS

- 8.1 Materials specified and used by Transnet for use in the manufacture of lifting tackle components fall within four basic metallurgical categories, namely:
 - 8.1.1 Wrought iron (Grade A)
 - 8.1.2 Mild steel (Grade 300)



- 8.1.3 Higher tensile steel (Grades 400 and 500)
- 8.1.4 Alloy steel (high tensile steel, grades 700 and 800)
- Note: The tensile strength of the materials used to manufacture a component increases progressively from wrought iron through to alloy steel.
- Therefore a hook manufactured from mild steel will be, dimensionally, considerably larger than a hook of the same capacity manufactured from alloy steel.
- It is therefore most important that Supervisors insist that staff under their control look at the safe working load stamped on a lifting tackle component prior to using the lift a mass. A lifting tackle component must not be subjected to loading above the safe working load stamped on the component.
- It is a very dangerous practice to use the physical size of a lifting tackle component as a measure of the components' load carrying ability e.g. the person concerned who may in the past have used alloy stren components and uses the comparative size of these components as a guide could in practice end up using a wrought had component with half the load carrying capacity.
- 8.2 Lifting tackle and lifting tackle components for manufacture, must be designed and approved by a Professional Engineer prior to commencement of manufacture and prints of this approved designs must be forwarded to the General Manager (Infrastructure) for record purposes.

WROUGHT IRON

- 8.3.1 Transnet is systematically phasing out lifting tackle components and chains manufactured from wrought iron and new or replacement lifting tackle components must no longer be manufactured from wrought iron.
- 8.3.2 The repair of defective or damaged lifting tackle components or chains, manufactured from wrought iron, must only be undertaken in special circumstances. Where possible all defective or damaged lifting tackle components and chains manufactured from wrought iron must be replaced by components or chain manufactured from steel.
- 8.3.3 Lifting tackle components and chain, except pitched chain, manufactured from wrought iron must be annealed, as prescribed in extant instructions, at the periods prescribed.



- 8.3.4 The annealing of lifting tackle components and chains manufactured from wrought iron must be undertaken only in a workshop of Transnet.
- 8.3.5 Where existing inseparable lifting tackle assemblies contain components made from mild steel or where chain manufactured from wrought iron has in the past been repaired with links made from mild steel the whole assembly or chain must be annealed (including the mild steel components). However if the lifting tackle assembly or chain requires further repair the wrought iron components must be scrapped and suitably substituted with steel components or chain.
- 8.3.6 Pitched chains (i.e. chains which engage on a pitched sprocket or gypsy for driving purposes) manufactured from wrought iron are exempt from annealing. All such chains must be tested annually to 1,5 times the safe working load during which time the pitch of the chain must be checked to ascertain whether or not stretching has taken place.

8.4 MILD STEEL (Grade 300

- 8.4.1 Transpet purchases lifting tackle components manufactured from mild steel to the under mentioned specifications:
 - o. 1.1 **Chain**: Specification SABS 251: 1971 Long link steel chain (Grade 300) for general purposes. (Not to be used for the manufacture of lifting equipment).
 - **Note:** Short link chain is purchased dimensionally to Specification SABS 189: 1971 and with material strength to Specification SABS 251: 1971, this chain is suitable for lifting purposes.
 - 8.4.1.2 **Hooks**: Forged steel hooks for chains, slings, blocks and general engineering purposes. (Manufactured to Specification BS.482 which is obsolete and has been withdrawn).
 - 8.4.1.3 **Ramshorn hooks** : Specification BS.3017 : 1958 Ramshorn Hooks.
 - 8.4.1.4 **Shackles** : Specification SABS 812 : 1973 Mild Steel Shackles.
- 8.4.2 Lifting tackle which consists of mild steel chain or components must be designed to have a safety factor of six, at least.



8.5 **HIGHER TENSILE STEEL** (GRADES 400 AND 500)

- 8.5.1 Transnet purchases lifting tackle components, manufactured from higher tensile steel, to the under mentioned specifications:
 - 8.5.1.1 **Chain**: Specification SABS 189: 1971 Short link steel chain (Grade 400) for lifting purposes.
 - Note: Grade 500 steel chain is purchased to the above specification except that the material must have a minimum breaking strength of 500 MPa.
 - 8.5.1.2 **Hooks**: Specification BS 2903: 1970 Higher tensile steel hooks
 - 8.5.1.3 **Shackles** : Specification BS 3032 : 1958 Higher tensile steel shackles.
- 8.5.2 Lifting tackle consisting of higher tensile steel chain or components have be designed to have a safety factor of five, at least.
- 8.6 ALLOY SIGEL (HIGH TENSILE STEEL, GRADES 700 AND 800 also Hergyloy & Rogtuff)
 - 8 6.1 4. present no recognised standards organisation specification is available for alloy steel lifting tackle components.
 - 8.6.2 Lifting tackle consisting of alloy steel chain or components must be designed to have a safety factor of four, at least.
 - 8.6.3 Due to its' hardness alloy steel chain and lifting tackle components are more susceptible to fracture from the "notch effect" and lifting tackle components or chain manufactured from this grade of steel must be protected from "nicking" or "notching".
- 8.7 Lifting tackle components are defined as, lifting beams, spreaders, chains, rings, links, hooks, shackles, some eyebolts, plate or girder grips, armature lifting caps, and similar.
 - 8.7.1 All lifting tackle components must be examined at least once every month by the examiner.
 - 8.7.2 All lifting tackle components must be tested to the prove load at the periods as specified in these instructions.



- 8.7.3 It is not necessary that lifting tackle components purchased from private industry be tested prior to being placed in service if a manufacturer's test certificate is provided. Such test certificates will remain valid until the testing is again required in terms of extant instructions, calculated from the actual date placed in service, i.e. where extant instructions require that a component be tested annually, the test certificate will remain valid for one year after the date the component was placed in service, thereafter the component must be sent to a Transnet workshop for testing.
- 8.7.4 Where a lifting tackle component is operated under cover of a manufacturer's test certificate the test certificate number and date and the date the component was placed in service must be reflected on the applicable logsheet.
- 8.7.5 Where, because of size or capacity, it is impractical to test lifting tackle components, such as lifting beams, spreaders, etc., these components must be carefully examined, by the examiner, at the periods prescribed for testing after approval for this has been obtained in writing from a Professional Engineer.
 - This approval must be filed in the equipment file and a copy must be attached to the logsheet.
 - 87.5.2 All the detachable components used in conjunction with, and attached to, the component mentioned above, must however be removed and, if practical, subjected to the prescribed testing procedures.
 - **Note:** The Supervisor must in all cases concur that it is impracticable to test the lifting tackle components in question.
 - 8.7.5.3 In all cases where the examination of lifting tackle components result in defects, damage or other unsatisfactory features, being logged by the examiner, the Supervisor must arrange for the component to be repaired or replaced.
- 8.7.6 The results of the above mentioned examinations and test must be endorsed on the relevant logsheet No. 66 or logsheet No. 9 in the case of lifting beams or spreaders fitted with mechanical, hydraulic or electrical operating equipment.



- 8.7.7 Where an inseparable lifting tackle assembly is made up of components of a similar category of material, i.e. wrought iron or steel etc., only the end unit must be typed with the identification particulars.
- 8.7.8 Components of dissimilar categories of material, e.g. wrought iron, mild steel etc., must not if possible, be inseparably joined together.
- 8.7.9 Detachable interconnecting shackles must be used in all composite assemblies where it is necessary to:
 - 8.7.9.1 Connect wrought iron components to steel components or to steel wire a fibe rope.
 - 8.7.9.2 Connect components manufactured from different categories of steel, e.g. mild steel to alloy steel.
 - 8.7.9.3 Connect steel wife or fibre rope slings or other lifting tackle convonents to cumbersome beams or spreaders where it is impractical, because of size, e.c., it manufacture or test such an assembly as a unit.
- 8.7.10 Hocks shackles, etc., fitted to cranes and hoists must also be marked by typing with the information required. Usually in these cases the crane or hoist number is used as the identification number. Where two or more hooks, shackles, etc. are fitted on a single crane a suffix (a, b, c or d, etc.) can be included in the identification number.
- 8.7.11 When lifting tackle components are annealed, tested or repaired the existing code marks and identification numbers must be examined and, if necessary, be re-stamped to provide a clear and legible marking.
- 8.7.12 When chains and other lifting tackle components are used for handling molten metal, the safe working load typed on the component must be de-rated by 25% and the new safe working load thus obtained must not be exceeded.
- 8.7.13 Workshops must type the applicable safe working load on the component and must not type the de-rated safe working load on components destined for use in handling molten metal.
- 8.7.14 Chains or lifting tackle components must not be used, without prior authority from the head of the business division



or business unit concern, in applications where the temperature of the said chains or lifting tackle components can exceed 400°C.

8.7.15 Requests for the above-mentioned authority to use chains or lifting tackle components subject to severe heat conditions must include all details of the application involved, the mass to be lifted and details of chains or lifting tackle components it is proposed to use.

8.8 PERIODS AT WHICH LIFTING TACKLE MUST BE TESTED AND THOROUGHLY EXAMINED:

	,
DESCRIPTION	TEST AND THOROUGH LY EXAMINE AT LEAST ONCE EVERY
Wrought iron chain slings in cluding mose forming part of a lifting tackle assembly or lifting beam	6 months
Steel chain slings (intereng those forming part of a lifting tackle assembly or lifting beam). Wharf - crane hook and chain assemblies. Foundry ladle lifting beam assemblies and wrought iron or steel chain fitted on cranes, chains on grabs, (other than those used for loading, or off-loading ships), twist-locks	12 months
Lifting boards, spreaders, plate and girder clamps and lifting tackle components (i.e. hooks, cross-heads, shackles, rings, links, turnbuckles, eyebolts, armature lifting caps, etc.) up to and including 10 000 kilogram capacity	12 months
Lifting beams, spreaders, and lifting tackle components (i.e. hooks, cross heads, shackles, rings, links, turn buckles, eyebolts, etc.) over 10 000 kilogram but under 25 000 kilogram capacity	36 months
Lifting beams, spreaders, and lifting tackle components (i.e. hooks, cross heads, shackles, rings, links, turn buckles eyebolts, etc.) of 25 000 kilogram capacity and over	60 months
Chains on grabs used for loading or off-loading ships	On completion of loading or off loading of the ship



concerned

8.9 PERIODS AT WHICH LIFTING TACKLE MUST BE ANNEALED

DESCRIPTION	ANNEAL AT LEAST ONCE EVERY
Wrought iron chain slings (including those forming part of a lifting tackle assembly or lifting beam)	6 months
Wrought iron chains fitted to cranes, wrought iron what crane hook and chain assemblies, wrought iron lifting bears and foundry ladle lifting beam assemblies	12 months
Wrought iron lifting tackle components (i.e. hocks, cross-heads, shackles, rings, links, turn buckles, eyebolts etc.) up to and including 10 000 kilogram capacity	12 months
Wrought iron lifting tackle components (i.e. hooks, cross-heads, shackles, rings, links, turnbuckles, eyebolts etc.) over 10 000 kilogram but under 25 000 kilogram capacity	36 months
Wrought iron lifting tackle components (i.e. hooks, cross-heads, shackles, rings, links, turnbuckles, eyebolts, etc.) 25 000 kilogram capacity and over.	60 months

8.10 TEST LOADS TO BE APPLIED WHEN TESTING LIFTING TACKLE DESCRIPTION TEST LOAD TO BE APPLIED

DESCRI	TION TEST LOATO BI APPLIE
Wrought iron and steel chain slir	gs 2 .x SWL
Wrought iron or steel wharf crane hook and chain assemblies, wrought iron or steel chain fitted on cranes, wrought iron or steel chains on grabs	
Wrought iron or steel, foundry ladle lifting beam assemblies, lifting beams and spreaders, plate and girder clamps, turnbuckles, twistlocks	

Wrought iron or steel lifting tackle components (i.e. hooks, cross-heads, shackles, rings, links, eyebolts, armature



lifting caps, etc.)

Up to and including 50 000 kilogram capacity

Over 50 000 kilogram capacity but under 100 000 kilogram capacity

Capacity

100 000 kilogram capacity and over

SWL + 50 000 kilogram

1.5 x SWL

- 8.11 All lifting tackle components must be typed with the under mentioned particulars using steel letter or numeral types:
 - 8.11.1 Depot or station code mark
 - 8.11.2 Departmental code mark
 - 8.11.3 Number of components r assembly
 - 8.11.4 Safe working loop in kilograms)
- 8.12 In addition the grade of the material from which the component has been manufactured must be typed on the component. This figure being enclosed in a suitable size circle viz.:
 - 8.12.1 Wrought iron A
 - 8 12 2 Mid steel..... M
 - 8.42.3 Higher tensile.....S
 - 8.12.4 Alloy steel..... T
 - Note: Each component in a separable composite assembly must be marked with the above mentioned information.
 Only the main component (end unit) of an inseparable composite assembly (i.e. where components are not readily detachable) must be marked. The individual components must not be marked.
- 8.13 The typing of identification or other details in areas other than those specified is not permitted.
 - **Note:** The use of punch marks (by using a blunt punch) to determine the throat opening of hooks is permitted.



- 8.14 The above mentioned details must be typed only in the areas depicted in the drawings MTV 517 Sheets 28 to 40 (See pages xxi to xxxii).
- 8.15 The maximum allowable wear on lifting equipment is as follows:

8.15.1 **HOOKS**:

8.15.1.1 Maximum wear is -15% of original cross section.

Maximum throat opening is +15% of original opening for mild steel hooks only.

8.15.2 **SHACKLES**:

8.15.2.1 Maximum wear is -15% of original cross section at any point of the sharks.

8.15.3 RINGS, LINKS AND ENEBOLTS:

8.15.3.1Max mun wear is -15% of original cross section at any point of the ring, link or eyebolt.

8.15.4 **CHAINS**

4. Maximum wear is -15% of original cross section at any point. Maximum permissible stretch of chain link is +3% above the standard length measured over the outside of the link.

8 NOOKS

- 8.16.1 The threads on the shank and nut of all hooks, eyebolts, etc. fitted to cranes or lifting tackle, having a capacity of 25 000 kilograms and over, must be examined at least once every three years, and after testing, by the artisan responsible for the maintenance of the crane or lifting tackle. The threads must be properly cleaned and examined and the wear established by screwing the nut on the shank thread and checking the free-play. On hooks under 25 000 kilograms capacity the threads must be examined whenever the hooks are tested.
- 8.16.2 In the case of hooks of 25 000 kilograms and over the results of the above mentioned examination must be recorded on the relevant logsheet No. 66.



- 8.16.3 Gin-blocks fitted to cranes must be so designed as to permit the hook and cross-head to be removed for testing.
- Note: Existing gin-blocks which do not meet this requirements may be retained in service provided the Supervisor concerned is satisfied that it is possible to test the complete gin-block as a unit.
 - 8.16.4 All hooks, which will be used for lifting purposes, manufactured in Transnet workshops must be tested by the magnetic crack detection method in mediately after manufacture. This test will be in addition to the normal overload test.

8.17 HOOKS FOR BREAKDOWN WORK

- 8.17.1 In some applications connected with breakdown work, it is necessary to use smook with the point cut back as illustrated in drawings (ITV 517 sheets 41 & 42 (Pages xxxiii and xxxiv).
- 8.17.2 This modification is only permitted on hooks which are used for the express purpose of clearing wreckage, etc., from the scene of accidents, derailments, etc.
- 8.17.3 Request to modify hooks for breakdown work must be approved by the Regional Engineer (Mechanical Equipment and Vehicles) concerned.
- 8.17.4 Where authority is approved the reference and date of the authority must be endorsed on the relevant logsheet.

8.18 WHARF CRANE HOOK AND CHAIN ASSEMBLIES

- 8.18.1 Wharf crane hook and chain assemblies manufactured from wrought iron must be stripped completely for annealing and testing. All components must be thoroughly examined before re-assembly.
- 8.18.2 Wharf crane hook and chain assemblies manufactured from steel must be partially stripped for testing. The nuts on the hook and eyebolts must be removed and after the threads have been examined, must be temporarily replaced, without the thrust races for testing.



- 8.18.3 The pins may be examined in position, however if there is doubt as to their condition, the pins must be removed for further examination. All components must be thoroughly examined before the thrust races and nuts are replaced.
- 8.18.4 Before replacing the nuts on eyebolts and hooks of hook and chain assemblies during final assembly, the artisan must check the "free play" of the threads by screwing the nuts onto the threads.

8.19 **SHACKLES**

- 8.19.1 The pins on shackles must be secured in such a manner that they cannot be accidentally disloged during lifting operations. Where shackles form part of an inseparable lifting tackle assembly, or where the shackles are so positioned that it cannot be seen by the user, the pins of the shackles must be secured as depicted on drawings MTV 517 Sheets 33 & 34. So weeked pin shackles may be used where it is necessary to letach shackles during lifting operations.
- 8.19.2 It is acceptable that shackle pins are integral parts of the shackle and, as such, must be subjected to testing and certification in conjunction with the shackle. When shackles are sent for testing, etc., the shackle pins must accompany the shackle.
- identification number for the shackle plus the appropriate suffix on the end of the pin. This information must also be endorsed on the logsheet concerned. (It is accepted that smaller size shackle pins do not allow for such marking).
- 8.19.4 Only shackles covered by proof-loading test certificates (provided by the supplier), must be used for lifting purposes.
- **Note:** A type of shackle, known as commercial shackle, is marketed by a number of suppliers. These shackles are not recommended for applications involving the lifting of loads. This type of shackle is not provided with a proof-loading test certificate from the manufacturer.

8.20 **CHAINS**

8.20.1 All steering chains are to be annealed (where applicable) and tested at least once per year.



8.20.2 Chains in lifting tackle assemblies, or used for lifting purposes, must not be used if chain links have been bolted or wired together to effect a repair. The repair of chain links by means of welding may only be undertaken in a Transnet workshop.

8.21 TWIST-LOCKS (USED FOR HANDLING CONTAINERS)

- 8.21.1 Care must be exercised when testing twist-locks to ensure that they are tested for the designed safe working load and are not subjected to loads in excess of the permissible test load (Not more than **0.35 x SWL** of spreader)
- 8.21.2 Under no circumstances may (wisi-locks be repaired (including repairs by welding ar heating). Defective, damaged or worn twist-locks must be discarded and replaced by new twist-locks.
- 8.21.3 During the regular periodic examinations the examiner must report on any twist lock which is bent, deformed or otherwise damaged or where the wear on the twist-lock lips is in excess of the allowed in extant instructions.

8.22 **EYE-BOLTS**

8.22.1 Colveye-bolts which are used for general slinging work are subject to periodic examination and testing. Eye-bolts which are permanently fitted to electric motors, gearboxes, etc., and are used solely for the purpose of lifting the electric motor, gearbox, etc., at infrequent intervals, are exempted from examination and/or testing.

PLATE AND GIRDER LIFTING CLAMPS

- 8.23.1 Plate and girder lifting clamps must be provided with a locking device which prevents the gripping pawl from disengaging under vibration or when the load on the pawl is suddenly released.
- 8.23.2 The moving parts, such as toggles, cams or pawls, of plate and girder lifting clamps must be examined for wear and damage by an artisan prior to being tested.
- 8.24 **CONNECTING LINKS** (See drawing MTV 517 Sheet 32)



- 8.24.1 Connecting links may be used only in combination with other lifting tackle assemblies or components which are subjected to regular testing.
- 8.24.2 Connecting links are considered as a part of the lifting tackle assembly or component with which it is used e.g. where a connecting link is used to join a length of chain to a hook to make a chain sling, this assembly will be considered as an inseparable assembly.
- 8.24.3 The logsheet No. 66 for the lifting tackle assembly or component fitted with a connecting link, must be clearly endorsed that a connecting link is provided.
- 8.24.4 Where lifting tackle assemblies or components are provided with a connecting link, the connecting link must be examined and tested at the same time as the assembly or component concerned.
- 8.24.5 Connecting link loca pins (or in some instances the spring catch which locks the load pin) must be examined at the same time as the connecting link. If the load pin still fits tight into the connecting link and the spring catch is not damaged it can be used again.
- 8.24.6 Where a connecting link is used as a separate component, or breakdown work (derailments), it must be marked in accordance with drawing MTV 517, Sheet 32. The relevant information must be recorded on a separate logsheet.
- 8.2 SHORTENING CLUTCH (See drawing MTV 517 Sheet 30)
 - 8.25.1 Shortening clutches may be used only in combination with other lifting tackle assemblies or components which are subjected to regular testing.
 - 8.25.2 Shortening clutches are considered as an inseparable part of the lifting tackle assembly with which they are used.
 - 8.25.3 The logsheet No. 66 for a lifting tackle assembly fitted with a shortening clutch must be clearly endorsed that a shortening clutch is provided.
 - 8.25.4 Where lifting tackle assemblies are provided with a shortening clutch, the shortening clutch must be examined and tested at the same time as the assembly concerned.



8.25.5 Where the bolt or pin which secures the shortening clutch to the lifting tackle assembly is worn or damaged it must be replaced by a correct size bolt or pin provided by the manufacturer of the shortening clutch. Under no circumstances must mild steel bolts or pins be used to replace such worn or damaged bolts or pins in shortening clutches.

8.26 **REEVABLE EGG LINK** (See drawing MTV 517 Sheet 38)

- 8.26.1 Where the bolt or pin which secures the reeveable egg link to the lifting tackle assembly is worn or damaged it must be replaced by a correct size bolt or pin provided by the manufacturer of the reeveable egg link. Under no circumstances must mild stack bolts or pins be used to replace such worn or damaged bolts or pins in reeveable egg links.
- 8.26.2 It is accepted that pins or bolts used to secure reeveable egg links to the lifting tackle assembly are integral parts of the reeveable egg link, and as such, must be subjected to testing and certification in conjunction with the reeveable egg link. When reeveable egg links are sent for testing, etc., the pins of bolts must accompany the reeveable egg link.

8.27 LIFTING BEAMS AND SPREADERS

- 8.27. Lifting beams or spreaders must be designed to have a safety factor of four, at least.
- 3.27.2 The results of the examinations and tests on lifting beams and spreaders must be endorsed on a logsheet No. 66, except where lifting beams and spreaders are fitted with mechanical, hydraulic or electrical operating equipment (e.g. container handling spreaders, telescopic spreaders etc.), in which case a logsheet No. 9 must be used for the lifting beam or spreader and a logsheet No. 66 for all detachable lifting tackle components, e.g. rings, twist-locks, etc.
- 8.27.3 When lifting beams or spreaders fitted with mechanical, hydraulic or electrical operating equipment are examined or tested the operating equipment must also be examined and defects or deficiencies must be recorded on the relevant logsheet No. 9.

8.28 TURNBUCKLES (RIGGING SCREWS OR BOTTLE-SCREWS) USED FOR LIFTING PURPOSES



8.28.1 After turnbuckles have been tested, in accordance with extant instructions, the threaded sections must be carefully examined for wear or damage.

REVIEW CORY



9 MACHINERY, PLANT AND EQUIPMENT

9.1 WIRE GRIPPING DEVICES ("COME-ALONG" CLAMPS)

- 9.1.1 These wire gripping devices are used for tensioning overhead wires and are not used for lifting purposes and therefore are not normally subject to testing.
- 9.1.2 However where this type of device, if defective, could cause injury where it is used by Electrical Department staff, the device must be examined at least once every three months by a competent person and the result of this examination be endorsed on a logsheet No. 9.
- 9.1.3 The above mentioned wire gripping devices must be individually provided with an identification number.
- 9.1.4 When these clamps are used a Crosby type clamp must be used as a safety device but not as the primary form of gripping.

9.2 **GRAVING DOCKS**

- 9.2.1 All stair rever providing access into and out of graving docks must be provided with suitable handrails on both sides.
- 9.2.2 All fixed ladders in graving docks, for use in times of embrgency, must be provided with a notice at the bottom of the ladder that is clearly marked "Emergency Exit".
- 9.26 A danger zone, clearly indicated in three languages, must be demarcated around all graving docks.
- 9.2.4 Where private contractors make use of suspended platforms in conjunction with wharf cranes to raise or lower persons, work may only be allowed to commence if they conform to the following requirements.
 - 9.2.4.1The platform must be examined at least once every month by a competent person and the result of this examination be recorded in a book kept for this purpose.
 - 9.2.4.2The platform be stencilled with the safe working load in a conspicuous position.



- 9.2.4.3An effective safety device must be used to prevent the platform from falling in case of accidental dislodging of the crane hook from the shackle.
- 9.2.4.4Persons working on these platforms must wear a safety belt of which the rope must be secured to the platform. Should this prove to be impractical, some other effective means must be used to ensure the safety of the people working on the platform.
- 9.2.4.5The contractor must provide the local Fisk

 Management Officer with a safe working procedure for the platform. This procedure must include staff on the dock's edge controlling the platform with ropes.

9.3 PRESSURE AND VACUUM GAUGES

9.3.1 The procedures applicable to the testing, maintenance and handling of pressure and yaccum gauges are detailed in instructions (*Reference*) LT.11/15/704.

9.4 GAS PRODUCER INSTALLATIONS

9.4.1 Gas producer installations must be maintained and operated in accordance with the provisions of the relevant code of practice.

9.5 GRAIN ELEVATOR SHIPPING SPOUTS

- 2.5. Rower driven shipping spouts at grain elevators must be examined at least once every month by the examiner and the result of this examinations be recorded on the applicable logsheet No. 9.
- 9.5.2 Luffing, slewing or telescopic moving steel wire ropes must be logged on a logsheet No. 10.
- 9.5.3 Staff who are required to operate power driven shipping spouts at grain elevators must be trained and certified competent to operate such spouts, in accordance with the instructions issued in this regard.

9.6 SHOT-BLAST EQUIPMENT AND SHOT-PEENING MACHINES

9.6.1 All shot-blast chambers, shot blast machines and shot-peening machines must be inspected at least once every six months by the local Risk Manager and the *Supervisor* in charge of the maintenance of the equipment.



9.6.2 A joint report compiled by the local Risk Manager and the Supervisor must be submitted to the local Operations Manager detailing the results of the above mentioned inspection.

9.7 PILING PLANTS, INCLUDING THOSE MOUNTED ON FLOATING CRAFT

9.7.1 Piling plants must be systematically examined at least once every month by the examiner and the result of this examinations be recorded on the relevant logs heet No. 9.

9.8 HIGHMAST LIGHTING INSTALLATIONS

- 9.8.1 High mast lighting installations which are provided with a luminare mounting unit which can be lowered, to facilitate the replacement of lamps, etc., and subsequently raised, must be examined and/or tested in accordance with instruction P.027 in this regard, is and by the General Manager, Engineering, Spoornet, Johannesburg.
- 9.8.2 Where detachable to sting winches or separate man-carrying maintenance cages are provided, individual logsheets No. 9 must be provided for this equipment. Hooks, links, shackes, etc., used in conjunction with this equipment must be examined and tested in accordance with extant instructions and the result of this examinations and tests be recorded on the relevant logsheets No. 66.

Note Where the above mentioned equipment, or part of the equipment are not in use for long periods, it can be stored provided the procedures as set out in clause 9.5 are observed.

9.8.3 Hinged, medium high mast lighting installations (up to 18 metres), both hydraulically and winch operated types, are not considered to be in the same category as high mast lighting installations for the purpose of examination and certification. It is therefore not necessary that these masts be subjected to regular examination. The prerogative remains however with the Supervisor who can, if he so desires, arrange for regular examination of the masts in question.

9.9 HORIZONTAL SLIDING DOORS

9.9.1 All sliding doors fitted to buildings must be provided with a "keep" or other suitable device to prevent the door from becoming accidentally derailed or from collapsing should a derailment occur.



9.10 LIFTS AND ESCALATORS

9.10.1 Supervisors must regularly peruse the lift logbooks and escalator record books held for lifts and escalators under their control to ensure that such lifts and escalators are being examined at the correct intervals and must ensure that lifts are properly maintained.

9.11 GOODS AND MATERIAL HOISTS

9.11.1 Goods and material hoists must be examined at least once per month by the examiner and the result of this examinations be recorded on the retwart leasheet No. 9.

9.12 LIFTING BASKETS

- 9.12.1 Cane lifting baskets must be examined at least once per month by the examiner and the result of this examinations be recorded on the relevant ogsheet No. 9.
- 9.12.2 Lifting baskets with their lifting bridles and tipping ropes must be thoroughly examined for broken canes or ropes, chafing, deterioration or any defects which could reduce the safe working teal of the basket.
- 9.12.3 Litting baskets may under no circumstances be subjected to severe heat or be exposed to chemicals which can detrimentally affect the canes or the ropes.
- 2.4 All lifting baskets must have their identification particulars and the safe working load, in kilograms, prominently stencilled on a board which is securely attached to the basket.

9.13 HOISTING NETS

- 9.13.1 Hoisting nets of wire or rope must be examined at least once per month by the examiner and the result of this examinations be recorded on the relevant logsheet No. 10.
- 9.13.2 Hoisting nets may under no circumstances be subjected to severe heat or be exposed to chemicals which can detrimentally affect the wires or the ropes.
- 9.13.3 The identification particulars and the safe working load, in kilograms, of all hoisting nets must be stamped on a standard black washer or a copper ferrule which must be fitted to one of the eyes or one of the legs.



9.14 TRANSNET'S EQUIPMENT AT STONE QUARRIES USED BY PRIVATE CONTRACTORS

- 9.14.1 The contractor is made fully responsible for all Transnet's machinery, plant and equipment at stone quarries operated by him in terms of the contract.
- 9.14.2 The contractor is required to operate and maintain all the Transnet machinery, plant and equipment at sone quarries operated by him in accordance with the requirements of the Mines and Works Act and Regulations

9.15 CHAIN TOW-CONVEYOR INSTALLATION

9.15.1 Under-floor chain tow-conveyor installations consist of a driven chain running below foor level, to which platform trolleys or similar trailers are nitched, to tow the said trolleys or trailers from one place to another. These installations are used extensively in the larger goods sheds, etc.

9.16 AIR COMPRESSOR'S (INCLUDING INTER- OR AFTER COOLERS AND AIR RECEIVERS)

9.16.1 The exprination and logging procedure as well as the instructions regarding the maintenance and safe operation of air compressors and air receivers are covered in *Instruction No. 5334 (THE SAFETY, OPERATION, CARE AND MAINTENANCE OF AIR COMPRESSORS)*.

9// MAY-SAFETY BLOCK

- 9.17.1 This type of safety block is marketed under the trade name, "Sala Safety Block, Type SB57".
- 9.17.2 Safety blocks, including the rope and swivel hook, must be examined and checked for correct operation (by giving the rope a jerk) at least once every month by the examiner.
- 9.17.3 Safety blocks must be subjected to a thorough examination and functional test at least once every year, or after the block has been subjected to a load from a fall, or if any damage is suspected. The block must be completely stripped, all components examined, repaired if necessary and reassembled, in accordance with the manufacturers instructions, prior to being subjected to the required functional test.



- 9.17.4 The results of the above mentioned examinations and tests must be recorded on the applicable logsheet No. 9.
- 9.17.5 Safety blocks, including the rope and swivel hook, must be examined and checked for correct operation (by giving the rope a jerk) prior to use by the operator.

9.18 POWER AND HAND-OPERATED TRAVERSERS AND TURN-TABLES FOR TURNING LOCOMOTIVES

9.18.1 Turn-tables, traversers, both power and hand operated, must be examined at least once every month by the examiner and the results of this examinations be recorded on the relevant logsheet No. 9.

9.19 GRINDING MACHINES AND DISC CUTTERS

- 9.19.1 All disc cutters, pedestal and bench grinders must be examined at least once per month by the examiner and the result of this examinations be recorded on the relevant logsheet No. 9.
- 9.19.2 A notice / symbolic high must be affixed in a conspicuous position of all fixed general purpose grinding machines, i.e. single and couble wheel floor, pedestal or bench grinding machines prohibiting a person from using the grinding machine unless he is wearing the proper eye protection.



- Note This notice / symbolic sign must also be fitted to grinding machines provided with perspex protective eye shields. Perspex protective eye shields are not considered as adequate eye protection.
- 9.19.3 The supervisor concerned shall be responsible for ensuring that suitable adequate eye protection is provided for operators of single-purpose grinding machines, general-purpose grinding machines and for persons who are required to use disc cutters, as part of their duties.
- 9.19.4 Unless the nature of the work precludes its use, all grinding machines must be provided with a substantial guard which shall enclose the grinding wheel as far as practicable and which shall be of sufficient strength to withstand the force of a rupturing wheel.
- 9.19.5 Except in the case where the work piece is not applied to the grinding wheel by hand, every grinding machine must be provided with a substantial, adjustable work rest which shall be securely fixed in position and which shall fit the contour of the grinding synact of the wheel. The surface of the rest should be free of grooves and indentations, i.e. a smooth surface.
- 9.19.6 This work rests shall at all times be kept in position and accusted as close as practicable to be within three millimetres maximum from the grinding surface of the wheel, unless the nature of any specific operation makes this impracticable.
- 2. 7.7 The Supervisor must decide whether dust extraction equipment must be provided or not, depending on the specific application of the grinding machines.
 - **Note** Existing and new dust extraction units must be kept in a good working condition.

9.20 STEEL CHIMNEYS

- 9.20.1 Steel plate chimneys, with their guys and anchorage's, where applicable, must be examined at least once every six months by the examiner and the result of this examinations be recorded on the applicable logsheet No. 9.
- 9.20.2 It is not the intention that small steel plate chimneys, such as are fitted to forges, etc., be included in the scope of this instruction. The Supervisor, in collaboration with the examiner must decide in terms of the possible safety hazard



involved, as to which of the smaller chimneys must be subject to the provisions of these instructions.

9.20.3 Steel wire rope guy-wires must be logged on a logsheet No. 10 and the rope anchorage's must be kept clear of dirt, rubble, grass, etc., for examination purposes.

9.21 SYNCROLIFTS (USED FOR LIFTING VESSELS OUT OF THE WATER)

9.21.1 The winches and hoist wires on synchrolifts must be examined at least once per month by the examiner and the result of this examinations be recorded on the applicable logsheets numbers 9 and 10.



9.22 TELESCOPIC GANGWAYS (USED AT HARBOURS)

- 9.22.1 Telescopic gangways, used at harbours, must be examined at least once per month by the examiner and the result of this examinations be recorded on the applicable logsheet No. 9.
- 9.22.2 The procedures and instructions to be followed by operators of telescopic gangways are detailed in *Part 7 of Code of Practice No. 30 (INSTRUCTIONS TO BOILER ATTENDANTS, OPERATORS AND DRIVERS OF PLANT)*.

9.23 **SAFETY BELTS**

- 9.23.1 Safety belts must be examined at least once every three months by the examiner and the count of this examinations be recorded on the applicable legishest No. 9.
- 9.23.2 All safety belts must be individually numbered for easy identification.
- 9.23.3 All safety belts used by Transnet's staff must meet the requirements of SABS specification number 809 (latest). The purchase of safety belts which do not meet the requirements of this specification is not permitted. (Safety belts that meets the requirements of a specification by another recognised standards organisation may after approval of the local Risk Management Officer be surchased)

9.24 REPRISERATION PLANTS

- 9.2.1 Pre-cooling plants at harbours must be maintained and operated in accordance with standing instructions and those issued from time to time.
- 9.24.2 All doors of refrigeration plant cool rooms, including associated air locks, must be capable of being opened easily and quickly from the inside.
- 9.25 VERTICAL SLIDING DOORS : INDUSTRIAL TYPE, INCLUDING FLIP-UP OR JACK-KNIFE TYPE DOORS, BUT NOT INCLUDING GARAGE TYPE TIP-UP DOORS
 - 9.25.1 The steel wire ropes, pulleys, balance mass pieces and brackets supporting pulleys or balance mass pieces, incorporated in industrial type vertical sliding doors must be examined at least once every six months by the examiner and the result of this examinations be recorded on the applicable logsheets No. 9 and 10.



9.26 AIRCRAFT PASSENGER STEPS

9.26.1 Aircraft passenger steps must be examined at least once every month by the examiner and the result of this examinations be recorded on the applicable logsheet No.9.

9.27 TYRE PRESSES ('DUQUESNE' TYPE OR SIMILAR)

- 9.27.1 Automatic tyre presses must be examined at least once every month by the examiner. During this examination special attention must be given to the balance mass piece supporting ropes.
- 9.27.2 The result of the above mentioned examination must be recorded on the applicable logs leets No. 9 and 10.
- 9.27.3 Where balance mass pieces on automatic tyre presses are so positioned that they constitute a danger to persons, the balance mass pieces it is to be provided with suitable guards.

10 **GENERAL**

- 10.1 Machine tools, including emery grinders, must be switched off when not in use and must not be allowed to run without the attendance of an operator.
- 10.2 Before a person switches on or uses a machine he must ensure that he does not place himself or other persons in danger.
- 10.3 Gates and doors of safety enclosures at hazardous areas must be provided with suitable notices, and where considered necessary by the Supervisor, must be provided with a positive means of locking to prevent unauthorised entry.
- 10.4 A positive means of ensuring that machinery cannot be operated by unauthorised persons or whilst repair work is in progress, must be provided where considered necessary by the Supervisor.
- 10.5 Artisans (Electrical) or Artisans (Millwright work) who are required to undertake maintenance work on machinery, which has not been electrically isolated by the Electrical Department, must switch off the main isolating switch and lock it in the "off" position with a suitable lock-out device that can accommodate three padlocks. The Artisan must retain the key on his person until the work has been completed and he removes his lock.
- 10.6 The interior of all totally enclosed fixed guards, as well as the area they cover on machinery, shall be painted an orange colour



(specification SABS 1040 Part II - 1978 Paragraph 4.3.2) so that the absence of a guard is easily noticed.

- 10.7 Specifications for new machinery, plant and equipment shall require that all moving parts of such machinery, plant and equipment, be fully and securely guarded or fenced, unless it is not possible to guard such moving parts by virtue of the nature of the operation thereof.
- 10.8 Specifications for machinery, which under operating conditions are noisy, shall specify the maximum acceptable noise level for the operation of such machinery. These levels shall comply with the requirements of Act 85.

11 SPECIFIED EQUIPMENT

11.1 FORKLIFTS AND SIDE-LIFTS

- 11.1.1 Forklifts and side-lifts must be examined at least once per month by the examine.
- 11.1.2 Forklifts and sideling must be tested to 100% of their safe working load through all motions i.e. lifting, tilting, travelling, etc., prior to being placed in service, after every heavy repair and their atter at yearly intervals. During the above mentioned test the load must be lifted through the full lifting height. This test must be carried out by a reliable and competent person.
- 1.1.3 The result of the above mentioned examination and tests must be recorded on the applicable logsheet No. 9.
- 7.1.4 The safe working load in kilograms must be stencilled on both sides of the uprights (mast).
- 11.1.5 Operators of forklifts and side-lifts, including technical maintenance staff, must be trained in the use of the forklift or side-lift, and in the case of a forklift or side-lift with a lifting capacity of more than 750kg, the operator must be in the possession of a valid Transnet training board certificate for that machine.
- 11.1.6 Persons required to drive forklifts and side-lifts on a public road, must be in possession of a valid drivers licence issued by the appropriate Registering Authority.
- 11.1.7 The wear limit on forks are 10%. When a fork has reached this limit (90% of its original thickness) it must be replaced. The examiner must measure the fork thickness in at least



three fixed places, calculate the percentage wear and record both the thickness and the wear on the logsheet with every regular examination.

11.1.8 The wear limit on load chains are 3% measured over 7 links. The examiner must measure the length of seven links in at least two randomly selected places per chain, calculate the percentage wear and record both the average length and the wear on the logsheet with every regular examination.

11.2 STRADDLE CARRIERS

- 11.2.1 Straddle carriers must be examined at least once per month by the examiner and the result of this examinations be recorded on the applicable logshed No. 9.
 - Note Where the straddle carrier is subjected to a daily service in accordance with the requirements of Instruction 6017 (Preventive Maintenance Scheme), the required examination should be carried out in conjunction with the daily service and the results recorded on the applicable logistee. No. 9.
- 11.2.2 Straddle carriers must be tested to an overload of 110% the safe working load through all motions, i.e. lifting, travelling, side shift (where applicable) etc., prior to being placed in service and after every heavy repair. During the above mentioned tests the load must be lifted through the full lifting height. This test must be carried out by a reliable and competent person at low speeds only.
- 2.3 The result of the above mentioned tests must be recorded on the applicable logsheet No. 9 and where applicable, on the Preventive Maintenance History Card for the machine concerned.
- 11.2.4 The safe working load, in kilograms, must be stencilled prominently on both sides of the vehicle.
- 11.2.5 Operators of straddle carriers, including technical maintenance staff, must be trained in the use of the straddle carriers, and in the case of straddle carriers with a lifting capacity of more than 5000g, the operator must be in the possession of a valid Transnet training board certificate for that machine.
- 11.2.6 Persons required to drive straddle carriers on a public road, must also be in possession of a valid drivers licence issued by the appropriate Registering Authority.

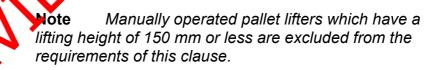


11.2.7 The wear limit on load chains are 3% measured over 7 links. The examiner must measure the length of seven links in at least two randomly selected places per chain, calculate the percentage wear and record both the average length and the wear on the logsheet with every regular examination.

11.3 FRONT-END LOADERS AND SWING-JIB LOADERS

- 11.3.1 Front-end loaders and Swing-jib loaders, used for purposes other than earth-works, must be examined at least once every month by the examiner and the result of this examinations be recorded on the applicable logsheet No. 9.
- 11.3.2 Operators of front-end loaders and swing-jib loaders, including technical maintenance staff must be trained in the use of the that machine, and in the case of front-end loaders and swing-jib loaders with a lifting capacity of more than 5000g, the operator must be in the possession of a valid Transnet training board certificate for that machine.
- 11.3.3 Persons required to drive front-end loaders and swing-jib loaders on a public road, must also be in possession of a valid drivers licence issued by the appropriate Registering Authorit.

11.4 LOWLIF AND PALLET TRUCKS



- 17.4.1 Low lift platform trucks and pallet trucks must be examined at least once every three months by the examiner.
- 11.4.2 Low lift trucks and pallet trucks must be tested to full capacity (safe working load) prior to being placed in service and after every heavy repair, by a reliable and competent person.
- 11.4.3 The result of the above mentioned examination and tests must be recorded on the applicable logsheet No. 9.
- 11.4.4 The safe working load, in kilograms, must be stencilled on both sides of the vehicle.
- 11.4.5 Low lift and pallet trucks may not be used on a public road.
 - **Note** In general persons who are required to operate manually powered vehicles of this type and vehicles



where the operator walks alongside the vehicle whilst operating the vehicle and the lifting capacity is less than 5000kg do not require a certificate of competency.

• The operator must however have received formal training in the operation of the particular piece of machinery.

11.5 **REACH STACKER**

- 11.5.1 Reachstackers must be examined at least once per month by the examiner and the results of the examinations recorded on the applicable logsheet No. 9.
- 11.5.2 Reachstackers must be tested to arroyelload of 10% above the safe working load prior to being placed in service and after every heavy repair. Reachstackers must also be tested to 110% it's safe working load annually. The tests must be conducted in accordance with the makers specifications by a reliable and competent person.
- 11.5.3 The safe working oad pocated in tons must be displayed in prominent positions or both sides of the reachstacker.
- 11.5.4 Operators of Reachstackers, including technical maintenests staff, must be trained in the use of the machines, and in the case of Reachstackers with a lifting capacity or more than 5000g, the operator must be in the possession of a valid Transnet training board certificate for that machine.
- 12.6 VALIOUS ATTACHMENTS USED FOR LIFTING PURPOSES
 FITTED TO, OR USED IN CONJUNCTION WITH, MECHANICAL
 HANDLING VEHICLES, BULLDOZERS OR TRACTORS
 - 11.6.1 All attachments used for lifting purposes fitted to or used in conjunction with mechanical handling vehicles, bulldozers or tractors, must be examined at least once per month by the examiner.
 - 11.6.2 All components and attachments used on mechanical handling vehicles for lifting purposes which are subject to testing in terms of this instruction, e.g. hooks, twist-locks, spreaders, etc., must be removed and tested at the stipulated periods. The results of these tests must be endorsed on the correct and relevant logsheet as required in terms of the section of this instruction, concerned.



- 11.6.3 Where possible, the safe working load in kilograms, must be stencilled on both sides of an attachment of this type.
- 11.6.4 All attachments used for lifting purposes fitted to, or used in conjunction with mechanical handling vehicles, bulldozers or tractors, must be individually numbered for identification purposes.





TRANSNET FREIGHT RAIL RME, a division of

TRANSNET SOC LTD

Registration Number 1990/000900/30 [hereinafter referred to as **Transnet**]

REQUEST FOR QUOTATION [RFQ] NO RM JHB 268/2014

FOR THE SUPPLY/PROVISIONON

EARLY AND QUARTERLY EXAMINATION
AND LOAD TESTING OF LIFTING
EQUIPMENT FOR PLANT, MACHINERY AND
EQUIPMENT ACCORDING TO TRANSNET'S
CODE OF PRACTICE 29

FOR DELEVERY TO: VARIOUS SITES

OMPULTORY BRIEFING SESSION: ON THE 03/11/2014 AT TRANSNET RME

ELANDSFONTEIN

ISSUE DATE: 29/10/2014

CLOSING DATE: 06/11/2014

CLOSING TIME: 12:00

Section 1 NOTICE TO BIDDERS

Quotations which must be completed as indicated in Section 2 of this RFQ are to be submitted as follows:

METHOD: Hand delivery / Courier
CLOSING VENUE: Main Reception Area

Transnet Freight Rail RME

Cnr Jetpark and Northreef Roads

Elandsfontein

1406

1 Responses to RFQ

Responses to this RFQ [**Quotations**] must not include documents a reference relating to any other quotation or proposal. Any additional conditions must be embodied in an accompanying letter.

2 Broad-Based Black Economic Empowerment [B-BBEE]

Transnet fully endorses and supports the covernment's Broad-Based Black Economic Empowerment Programme and it would therefore prefer to an bisiness with local business enterprises who share these same values. Transnet will accordingly allow a "preference" to companies who provide a valid B-BBEE Verification Certificate. All procurement transactions will be evaluated accordingly.

2.1 **B-BBEE Scorecard and Rating**

As prescribed in term of the Preferential Procurement Policy Framework Act (PPPFA), Act 5 of 2000 and its Regulations, Respondents are to note the following:

- Functionality is included at a pre-qualification stage with a prescribed percentage threshold of
- Proposals will be evaluated on price which will be allocated 80 or 90 points and preference which will be allocated 20 or 10 points, dependent on the value of the Services.
- The 90/10 preference point system applies where acquisition of the Services will exceed R1 000 000.00
- If the 90/10 preference point system is stipulated and all Bids received are equal to or below R1 000 000.00, the RFQ will be cancelled.
- In this RFQ, Transnet will apply 90/10 preference point system prescribed in the PPPFA.

In compliance with the Government Gazette No 34612, Notice No. 754 dated 23 September 2011, as from 1 October 2011 valid B-BBEE Verification Certificates must be issued by:

(i) Verification Agencies accredited by the South African National Accreditation System [SANAS]; or

(ii) Registered Auditors approved by the Independent Regulatory Board of Auditors [IRBA], in accordance with the approval granted by the Department of Trade and Industry.

Enterprises will be rated by such agencies based on the following:

- a) Large Enterprises [i.e. annual turnover greater than R35 million]:
- Rating level based on all seven elements of the B-BBEE scorecard
- b) Qualifying Small Enterprises QSE [i.e. annual turnover between R5 million and R35 million]:
- Rating based on any four of the elements of the B-BBEE scorecard
- c) Exempted Micro Enterprises EME [i.e. annual turnover less than R5 million]:

In accordance with B-BBEE Codes of Good Practice [Statement 000, Section 4], any enterprise with an annual total revenue of R 5 million or less qualifies as an EME.

- Automatic rating of B-BBEE Level 4 irrespective of race are ownership
- Black ownership greater than 50% or Black Women ownership greater than 50% automatically qualify as B-BBEE Level 3

Sufficient evidence to qualify as an EME would be a certificate (which may be in the form of a letter) from an auditor or accounting officer of a certificate from a Verification Agency accredited by SANAS. The certificate must confirm the company's turnover, black ownership / black female ownership, B-BBEE status level and validity date.

Respondents are required to curnish proof of the above to Transnet. [i.e. a valid detailed scorecard as stipulated above in Aspect of Large Enterprises and QSEs, or a valid certificate in respect of EMEs].

Transnet will according allocate a maximum of **10[ten] points** in accordance with the **90/10** preference coint system prescribed in the Preferential Procurement Policy Framework Act (PPPFA), Act 5 of 1000 and its Regulations to the Respondent's final score based on an entity's B-BBEE scorecard rating. [Refer <u>Annexure A- B-BBEE Preference Points Claim Form</u> for further deads].

P Failure to submit a B-BBEE certificate, which is valid as at the Closing Date of this RFP, will sult in a score of zero being allocated for B-BBEE.

[Refer clause Error! Reference source not found. below for Returnable Documents required]

3 Communication

Respondents are warned that a response will be liable for disqualification should any attempt be made by a Respondent either directly or indirectly to canvass any officer(s) or employee of Transnet in respect of this RFQ between the closing date and the date of the award of the business.

A Respondent may, however, before the closing date and time, direct any written enquiries relating to the RFQ to the following Transnet employee:

Name: Thabiso Letlatsa

Email: Thabiso.Letlatsa@transnet.net

Respondents may also, at any time after the closing date of the RFQ, communicate with the Secretariat of the Transnet Acquisition Council on any matter relating to its RFQ response:

Telephone 011 878 7196

Email Tlalane.Mokiba@transnet.net

4 Tax Clearance

The Respondent's original valid Tax Clearance Certificate must accompany the Quotation. Failure to provide this document with the RFQ submission will result in disqualification.

5 VAT Registration

The valid VAT registration number must be stated here: ______ [if applicable].

6 Legal Compliance

The successful Respondent shall be in full and complete compliance with my and all applicable national and local laws and regulations.

7 Changes to Quotations

Changes by the Respondent to its submission will not be considered after the closing date and time.

8 Pricing

All prices must be quoted in South Arican Rand on a fixed price basis, excluding VAT.

9 Prices Subject to Confirmation

Prices quoted which are subject to confirmation will not be considered.

10 Negotiations

Transnet reserves the right to undertake post-tender negotiations with selected Respondents or any number of she tested Respondents.

11 Pinding Offer

A y quotation furnished pursuant to this Request shall be deemed to be an offer. Any exceptions to this tatement must be clearly and specifically indicated.

12 Disclaimers

Transnet is not committed to any course of action as a result of its issuance of this RFQ and/or its receipt of a Quotation in response to it. Please note that Transnet reserves the right to:

- modify the RFQ's goods / service(s) and request Respondents to re-bid on any changes;
- reject any Quotation which does not conform to instructions and specifications which are detailed herein;
- disqualify Quotations submitted after the stated submission deadline;
- not necessarily accept the lowest priced Quotation;
- reject all Quotations, if it so decides;
- place an order in connection with this Quotation at any time after the RFQ's closing date;

- award only a portion of the proposed goods / service/s which are reflected in the scope of this RFQ;
- split the award of the order/s between more than one Supplier/Service Provider; or
- make no award at all.

In addition, Transfer reserves the right to exclude any Respondent from the bloding process who has
been convicted of a serious breach of law during the preceding 5 [five] years, including but not limited to
breaches of the Competition Act 89 of 1998. Respondents are required to indicate below whether or not
they have been found guilty of a serious breach of law during the past 5 [five] years:
I/We do hereby certify that I/we
have/have not been found guilty during the preceding 5 [five] years of a serious breach of law,
including but not limited to a breach of the Competition Act, 89 of 1998, by a court of law, tribunal or
other administrative body. The type of breach that the Respondent is relaired to disclose excludes
relatively minor offences or misdemeanours, e.g. traffic offences.
Where found guilty of such a serious breach, please disclose.
NATURE OF BREACH:
DATE OF BREACH:

Furthermore, I/we acknowledge that Transnet SOC Ltd reserves the right to exclude any Respondent from the bidding process, should that person or entity have been found guilty of a serious breach of law, tribunal or regulatory obligation.

13 Evaluation Crite ia

Transnet will ut se the following criteria [not necessarily in this order] in choosing a Supplier/Service Provider, if so required:

- dm. is rative responsiveness Completeness of response and returnable documents
 - Substantive responsiveness Prequalification criteria, if any, must be met and whether the Bid materially complies with the scope and/or specification given
- Technical threshold of 60%: Compliance to specification / quality, previous performance, delivery lead-time
- Weighted evaluation based on 90/10 preference point system as indicated in paragraph 2:
 - Pricing and price basis [firm] whilst not the sole factor for consideration, competitive pricing and overall level of unconditional discounts¹ will be critical
 - B-BBEE status of company

¹ Only unconditional discounts will be taken into account during evaluation. A discount which has been offered conditionally will, despite not being taken into account for evaluation purposes, be implemented when payment is effected.

Preference points will be awarded to a bidder for attaining the B-BBEE status level of contribution in accordance with the table below:

B-BBEE Status Level of Contributor	Number of points (90/10 system)
1	10
2	9
3	8
4	5
5	4
6	3
7	2
8	1
Non-compliant contributor	0

14	Validity Period
14	
	Transnet desires a validity period of 90 [thirty] days from the closing date of this RFQ.
	This RFQ is valid until
15	Banking Details
	BANK:
	BRANCH NAME / CODE:
	ACCOUNT HOLDER:
	ACCOUNT NUMBER:
16	Company Registration
	Registration number of company / C.C.
	Registered name of Company / C.C.
17	Disclosure of Prices Quoted
	R spondents must indicate here whether Transnet may disclose their quoted prices and conditions to
	o her Respondents:
	YES NO NO
18	Returnable Documents
	Returnable Documents means all the documents, Sections and Annexures, as listed in the tables
	below.
	a) Respondents are required to submit with their Quotations the mandatory Returnable

Failure to provide all these Returnable Documents at the Closing Date and time of this RFQ will result in a Respondent's disqualification. Respondents are therefore urged to

ensure that <u>all</u> these Documents are returned with their Quotations.

Respondent's Signature

Documents, as detailed below.

All Sections, as indicated in the footer of each page, must be signed, stamped and dated by the Respondent. Please confirm submission of these mandatory Returnable Documents by so indicating [Yes or No] in the table below:

b) In addition to the requirements of section (a) above, Respondents are further required to submit with their Quotations the following **essential Returnable Documents** as detailed below.

Failure to provide all these Returnable Documents may result in a Respondent's disqualification. Respondents are therefore urged to ensure that <u>all</u> these documents are returned with their Quotations.

All Sections, as indicated in the footer of each page, must be signed, stamped and dated by the Respondent. Please confirm submission of these essential Returnable bocuments by so indicating [Yes or No] in the table below:

Returnable Documents		Submitted Yes or No]
SECTION 1 : Notice to Bidders		
 Valid B-BBEE Verification Certificate [RSA Large Enterphse failure to provide a valid B-BBEE Verification Certificate and and time of the tender will result in a cuton atic so allocated for B-BBEE scorecard 	at the closing date	
Valid B-BBEE certificate from auditor accounting officer of Verification Agency [RSA EMEs] Note: failure to provide a valid R-BBED Verification Certificate and time of the tender will result in an automatic sallocated for B-BBEE scorecald.	cate at the closing	
- In the case of Joint Ventures, a copy of the Joint Ventures written confirmation of the intention to enter into a Joint V		
- SECTION 3: Standar' Terms and Conditions of Contract Services to Transne	t for the Supply of	
SECTION : Vendor Application Form		
- Orginal concelled cheque or bank verification of banking d	etails	
- Ortified copies of IDs of shareholder/directors/members [as applicable]	
ertified copy of Certificate of Incorporation [CM29/CM9 n	ame change]	
- Certified copy of share certificates [CK1/CK2 if C.C.]		
- Entity's letterhead		
- Certified copy of VAT Registration Certificate [RSA entities	only]	
- Certified copy of valid Company Registration Certificate [if	applicable]	
 A signed letter from Respondent's auditor or accountar recent annual turnover figures 	nt confirming most	
- ANNEXURE: : Technical Submission/Questionna	aire	
- MANDATORY (Must have to pass technical criteria)		
- Proof of letter of good standing with compensation commi	ssioner	

	Returnable Documents	Submitted [Yes or No]
-	Proof of LME Registration with DoL	
-	Proof of COP 29 Registration with Transnet Group Risk (Yes = 60% , No = 0%)	
_	Risk assessment including a safe working procedure (Yes = 20%, No = 0%)	
-	Proof that test equipment is calibrated and fit for use (Yes = 20% , No = 0%)	



Section 2 QUOTATION FORM

I/۱	Иe							

hereby offer to supply the goods/services at the prices quoted in the Price Schedule below, in accordance with the conditions related thereto.

I/We agree to be bound by those terms and conditions in:

- the Standard Terms and Conditions for the Supply of Goods or Services to Transnet [Section 3 hereof];
 and
- any other standard or special conditions mentioned and/or embodied in this request for Quotation.

I/We accept that unless Transnet should otherwise decide and so inform me/s, this Quotation [and, if any, its covering letter and any subsequent exchange of correst one once, together with Transnet's acceptance thereof shall constitute a binding contract between halfs and me/us.

I/We further agree that if, after I/we have been notified of the arceptance of my/our Quotation, I/we fail to deliver the said goods/service/s within the delivery lead-time quoted, Transnet may, without prejudice to any other legal remedy which it may have, cancel the order and recover from me/us any expenses incurred by Transnet in calling for Quotations of Sh and/or having to accept any less favourable offer.

Price Schedule

I/We quote as follows for the goods required, on a "delivered nominated destination" basis, excluding VAT:

Item No	Description of Goods / Services	Unit of Measure	Quantity	Unit Price (ZAR)	Total Price (ZAR)
1	Code 3 Dispection – Yearly and Quarterly Examination and Load Testing of Lifting Equipment for Plant, Machinery and Equipment and Equipment and period of Practice 29 and as period the attached Bill of Quantities and pecification. Delivery address: Various sites Contact person: Clapton Pillay at 083 687 4378	Sum	1		

Delivery Lead-Time from date of purchase order: _____ [days/weeks]

Notes to Pricing:

- a) All Prices must be quoted in South African Rand, exclusive of VAT
- b) To facilitate like-for-like comparison bidders must submit pricing strictly in accordance with this price schedule and not utilise a different format. Deviation from this pricing schedule could result in a bid being disqualified.
- c) Please note that should you have offered a discounted price(s), Transnet will only consider such price discount(s) in the final evaluation stage if offered on an unconditional basis.

Section 3

STANDARD TERMS AND CONDITIONS FOR THE SUPPLY OF GOODS OR SERVICES TO TRANSNET

A Supplier/Service Provider shall be obliged to adhere to the Standard Terms and Conditions for the Supply of Goods and Services to Transnet as expressed hereunder. Should the Respondent find any condition(s) unacceptable, it should indicate which condition(s) is/are unacceptable and offer an alternative(s). A Quotation submitted by a Respondent will be subjected to review and acceptance or rejection of its proposed contractual terms and conditions by Transnet's Legal Counsel, prior to consideration for an award of business.

1 SOLE AGREEMENT

Unless otherwise agreed in writing, these terms [**Terms** and each **Term**] and **I** ransnet's purchase order(s) [**Order** or **Orders**] represent the only conditions upon which Transnet SOC and [**Transnet**] procures goods [**the Goods**] or services [**the Services**] specified in the Order from the person to whom the Order is addressed [**the Supplier/Service Provider**]. Transnet does not accept any other conditions which the Supplier/Service Provider may specify, unless otherwise agreed to by Transnet in writing. In the event of any inconsistency between these Terms and any Order these Terms shall take precedence.

2 CONFORMITY WITH ORDER

Goods/Services shall conform strictly with the Order. The Supplier/Service Provider shall not vary the quantities specified and/or the specification, if any, stipulated in the Order, without the prior written consent of Transnet. The Supplier/S rvice Provider warrants that the Goods/Services shall be fit for their purpose and of satisfactory quality.

3 DELIVERY AND TITLE

- 3.1 The delivery datas and addresses are those in the Order. Time shall be of the essence in respect of the Supplier's ervice Provider's obligations under the Order.
- 3.2 The Supplied Service Provider will not be excused for delay in delivery or performance except due to circ mstrinces outside its control and then only subject to the Supplier/Service Provider having matriced Transnet in writing on becoming aware of such circumstances. Transnet may terminate an order, in whole or in part, without incurring any liability to the Supplier/Service Provider if such a delay becomes, in Transnet's absolute opinion, significant.
- 3.3 If on delivery, the Goods/Services do not conform to the Order, Transnet may reject the Goods/Services and the Supplier/Service Provider shall promptly rectify any defects or in Transnet's opinion, supply appropriate replacement Goods/Services at the Supplier's/Service Provider's expense within the specified delivery times, without any liability due by Transnet.

4 PRICE AND PAYMENT

4.1 Prices specified in an Order cannot be increased. Payment for the Goods/Services shall be made by Transnet against an original undisputed invoice(s) [a Tax Invoice], supporting documentation and month-end statement from the Supplier/Service Provider. Tax Invoices plus supporting documentation shall be posted to the address shown in the Order.

4.2 Payment of the Supplier's/Service Provider's valid Tax Invoice(s) will be made by Transnet in the South African currency and on the terms stated in the Order, the standard payment terms being 30 [thirty] days from date of receipt by Transnet of a month-end statement, unless otherwise agreed to in writing. Transnet shall arrange for payment of such Tax Invoices and any pre-authorised additional expenses incurred, provided that the authorised expenses are supported by acceptable documentary proof of expenditure incurred [where this is available]. Any amounts due in terms of these Terms shall be paid to the Supplier/Service Provider, taking into account any deduction or set-off and bank charges.

5 PROPRIETARY RIGHTS LIABILITY

If any allegations should be made or any claim asserted against Transnet that ownership of, or any act or omission by Transnet in relation to Goods/Services or any written material provided to Transnet relating to any Goods/Services or pursuant to an Order being a violation or infringement of any third party's contractual, industrial, commercial or intellectual property rights including by not limited to any patent, registered design, design right, trade mark, copyright or service many on any application thereof, the Supplier/Service Provider hereby indemnifies Transnet against and rola it harmless from any and all losses, liabilities, costs, claims, damages and expenses [including any least fees] arising directly or indirectly from such allegation or claim provided that this indemnity is all not apply where the allegation or claim arises solely as a result of the Supplier/Service Provider following a design or process originated and furnished by Transnet. The Supplier/Service Provider shall exhet.

- a) procure for Transnet the right to continue using the infringing Goods; or
- b) modify or replace the Goods/Services so that they become non-infringing,

provided that in both cases the Goods/Services shall continue to meet Transnet's requirements and any specifications stipulated in the order. Should neither option be possible, the Supplier/Service Provider may remove, with Transnets prior written consent, such Goods/Services and will pay to Transnet a sum equivalent to the purchase price. If Transnet refuses to give such consent, the Supplier/Service Provider shall have no liability in respect of any continued use of the infringing Goods/Services after Supplier's Fervice Provider's prior written request to remove the same.

6 PROPRIETARY INFORMATION

information which Transnet has divulged or may divulge to the Supplier/Service Provider and any information relating to Transnet's business which may have come into the Supplier's/Service Provider's possession whilst carrying out an Order, and the existence of the Order, shall be treated by the Supplier/Service Provider as confidential information and shall not, without Transnet's prior written consent, be disclosed to any third party, or be used or copied for any purposes other than to perform the Order. This clause does not apply to information which is public knowledge or available from other sources other than by breach of this Term. Upon request by Transnet, the Supplier/Service Provider shall return all materials issued pursuant to the Order and, pending this, shall protect Transnet's rights in any such materials. Such confidential information shall at all material times be the property of Transnet.

7 PUBLICITY

The Supplier/Service Provider shall not name Transnet or use its trademarks, service marks [whether registered or not] or Goods in connection with any publicity without Transnet's prior written consent.

8 TERMINATION OF ORDER

- 8.1 Transnet may cancel an Order in whole or in part at any time upon at least 7 [seven] days' written notice to the Supplier/Service Provider, or when there is a change in control of the Supplier/Service Provider or the Supplier/Service Provider commits any serious breach or any repeated or continued material breach of its obligations under these Terms and/or Order or shall have been guilty of conduct tending to bring itself into disrepute, on written notice to the Supplier/Service Provider when such work on the Order shall stop.
- Transnet shall pay the Supplier/Service Provider a fair and reasonable price for justified work in progress, where such price reflects only those costs not otherwise recoverable by the Supplier/Service Provider, at the time of termination, and the Supplier/Service Provider shall give Transnet full assistance to check the extent of such work incorogress. Payment of such price shall be in full and final satisfaction of any claims ariting out of such termination and upon such payment the Supplier/Service Provider shall deliver to transnet all work, including any materials, completed or in progress. The sum payable to the Supplier/Service Provider under this clause will not in any event exceed the total amount that would have been payable to the Supplier/Service Provider had the Order not been terminates.
- 8.3 In the event of termination the Sapplia/Service Provider must submit all claims within 2 [two] months of termination after which time claims will only be met in what Transnet considers exceptional circumstances.
- 8.4 If the Goods or Services are not provided in accordance with an Order, the Order shall be deemed terminated and the Supplier/Service Provider shall compensate Transnet for any costs incurred in obtaining sensitive Goods or any damage caused due to the failure or delay in the delivery.

9 ACCESS

The Copplict/Se vice Provider shall be liable for the acts, omissions and defaults of its personnel or agents who, for the purposes of the Order, shall be treated as if they are the Supplier's/Service Provider's employees. The Supplier/Service Provider shall ensure that any such personnel or agents, whilst on Transnet's premises, shall comply with Transnet's health and safety, security and system security rules and procedures as and where required.

10 WARRANTY

The Supplier/Service Provider warrants that it is competent to supply the Goods/Services in accordance with these Terms to the reasonable satisfaction of Transnet and that all Goods/Services delivered under the Order: (a) conform and comply in all relevant legislation, standards, directives and orders related to [inter alia] the Goods/Services in force at the time of delivery, and to any specifications referred to in the Order; (b) will not cause any deterioration in the functionality of any Transnet equipment; and (c) do not infringe any third party rights of any kind. The Supplier/Service Provider hereby indemnifies Transnet against all losses, liabilities, costs, claims, damages, expenses and awards of any kinds incurred or made against Transnet in connection with any breach of this warranty.

11 INSOLVENCY

If the Supplier/Service Provider shall have a receiver, manager, administrator, liquidator or like person appointed over all or any part of its assets or if the Supplier/Service Provider compounds with its creditors or passes a resolution for the writing up or administration of the Supplier/Service Provider, Transnet is at liberty to terminate the Order or Orders forthwith, or at its option, to seek performance by any such appointed person.

12 ASSIGNMENT

The Supplier/Service Provider shall not assign its obligations under an Order without Transnet's prior written consent, which consent shall not be unreasonably withheld or delayed.

13 NOTICES

Notices under these Terms shall be delivered by hand to the relevant addresses of the parties in the Order or may be served by facsimile or by email, in which event notice shall be deemed served on acknowledgement of receipt by the recipient.

14 LAW

Orders shall be governed by and interpreted in accordance with South African law and any disputes arising herein shall be subject to South African arbitration under the rules of the Arbitration Foundation of South Africa, which rules are deemed incorporated by reference in this clause. The reference to arbitration shall not prevent Transnet referring the matter to any South African courts, having jurisdiction, to which the Supplier/Service Provider hereby irr vocably capmits but without prejudice to Transnet's right to take proceedings against the Supplier/Service Provider in other jurisdictions and/or obtaining interim relief on an urgent basis from a court of competent jurisdiction pending the decision in other courts or from instituting in any court of competent jurisdiction any proceedings for an interdict or any other injunctive relief. If the Supplier/Service Provider does not have a registered office in the South Africa it will at all times maintain an agent for service of process in South Africa and shall give Transnet the name and address of such agent as such may be an ended, in writing, from time to time.

15 GENERAL

Coincidence termination of an Order shall be without prejudice to any Term herein which by its nature would be deemed to continue after completion or termination, including but not limited to clauses **Error!**Reference source not found., Error! Reference source not found., Error! Reference source not found. Headings are included herein for convenience only. If any Term herein be held illegal or unenforceable, the validity or enforceability of the remaining Terms shall not be affected. No failure or delay by Transnet to enforce any rights under these Terms will operate as a waiver thereof by Transnet. All rights and remedies available to either party under these Terms shall be in addition to, not to the exclusion of, rights otherwise available at law.

16 COUNTERPARTS

These Terms and conditions may be signed in any number of counterparts, all of which taken together shall constitute one and the same instrument. Any party may enter into this agreement by signing any such counterpart.

By signing this RFQ document, the Respondent is deemed to acknowledge that he/she has made himself/herself thoroughly familiar with all the conditions governing this RFQ, including those contained in any printed form stated to form part hereof and Transnet SOC Ltd will recognise no claim for relief based on an allegation that the Respondent overlooked any such condition or failed to properly take it into account for the purpose of calculating quoted prices or otherwise.

SIGNED at		on this	day of		20
				111	
				4	
	SPONDENT'S AUTHORISE	ED REPRESEN	TATIVE		
			_0		
DESIGNATION:					
		•			
REGISTERED NAME	OF COMPANY:				
PHYSICAL ADDRESS	S:	O)			
Respondent's cor	ntact person [Please co	omplete]			
Name					
Designați					
Telepho e					
Cell Phon	:				
acsi nile	:				
Email	:				
Website	:				

Transnet urges its clients, suppliers and the general public to report any fraud or corruption to TIP-OFFS ANONYMOUS: 0800 003 056

Section 4 VENDOR APPLICATION FORM

Respondents are to furnish the following documentation and complete the Vendor Application Form below:

- Original cancelled cheque OR letter from the Respondent's bank verifying banking details
 [with bank stamp]
- 2. **Certified** copy of Identity Document(s) of Shareholders/Directors/Members [where applicable]
- 3. **Certified** copy of Certificate of Incorporation, CM29 / CM9 [name change]
- 4. **Certified** copy of Share Certificates [CK1/CK2 if CC]
- 5. A letter on the company's letterhead confirm physical and postal addresses
- 6. **Original** valid SARS Tax Clearance Certificate
- 7. **Certified copy** of VAT Registration Certificate
- 8. **Certified copy** of valid Company Registration Certificate [if applicable]
- 9. A signed letter from your auditor or accountant confirming most recent annual turnover figures

Valdor Application Form

Company	tr ding name						
Com, any re	gistered name						
Con pany .	egistration Num	ber or ID Nur	nber if a Sole	e Proprietor			
form of extity [√] CC	Trust	Pty Ltd	Limited	Partnership	Sole Propriet	tor
AT number	[if registered]						
Company tele	phone number						
Compa	ny fax number						
Company	email address						
Company w	ebsite address						
Bank name				Branch & Bran	nch code		
Account holder				Bank account	number		
Destal address							
Postal address						Code	
Physical Address							

						Code	
Contact person							
Designation							
Telephone							
Email							
Annual turnove	er range [last financial year]	< R5 m		R5 - 35 m		> R35 m	
	Does your company provide	Products		Services		Both	
	Area of delivery	National		Provincia		Local	
	Is your company a p	oublic or private	entity	Public		Private	
Does your	company have a Tax Directiv	ve or IRP30 Certi	ficate	Yes		No	
Ma	ain product or services [e.g.	Stationery/Consu	lting1				
Complete B-BBEE C	Ownership Details:		U	,			
% Black ownership	% B	lack women ov ders lip		% Disabled	l Black	ownership	
Does	your company have a B-BB	£ celtificate	Yes			No	
W	/hat is your B-BBEE status [L	vel to 9 / Unk	nown]				
How ma	any personnel does the firm	mploy Pern	nanent		Pa	rt time	
If you are an existi	ing Vendor with Treasnet plea	ase complete the	followi	ing:			
Transnet	contact nerson						
(Contac number						
Transpet Op	eating Division						
Duly the sea to sig	gn for and on behalf of Com	pany / Organisati	ion:				
. Y .							
Name		Desig	nation				
Signature			Date				



TRANSNET FREIGHT RAIL



SPECIFICATION

Quarterly Examination, Load Testing & Certification of Lifting Equipment According to Code Of Practice 29 for Plant, Machinery & Equipment at the Track Engineering Works - Karoo Segment

Compiled by

TRANSNET RME
TRACK ENGINEERING WORKS

22/09/2014



Table of Contents

1.	Scope of the document	2
2.	Nature of work	2
3.	Registration of Examiner/Inspector	
4.	Subcontracting	4
5.	Completion of work	4
6.	Priority of work	4
7.	Initiation of work	4
8.	Access to & Location of Sites	4
9.	Site Access Certificate	5
10.	Schedule of Quantities	5
11.	Condition of Service	5
12.	Senior Contracts Manager	5
13.	Indemnities & Insurance	6
14.	Safety on Site	6
15.	Site Books	7
16.	Incompetent Employees	8
17.	Hours of Duty	8
18.	Accon medicion	8
19.	Payment	8
	White Added Tax	0



1. Scope of the document

This specification covers the examination and load testing, (if necessary) of various lifting equipment, for plant and machinery, on the Karoo Segment depots and sub depots ,by a suitably qualified Registered Lifting Machinery Inspector and/or Registered Code Of Practice 29 Examiner . The work must be done according to the Driven Machinery Regulations of the Occupational Health and Safety Act (85 of 1993) as well as the rules and regulations of Transnet's Code of Practice 29 (COP 29)

2. Nature of work

2.1 Examination and Load Testing

The Examiner must inspect all plant and equipment, for my type of latent defects, which may affect the safe operation of the equipment. The examiner must load test all plant and equipment and supply a valid Code of Practice 29 certificate for each item. He/she must also ensure that all rollsions of regulations promulgated, to ensure the safety of machinery plant and equipment are met.

2.2 Truck Mounted Cranes

Truck mounted cranes must be examined as per the following:

Note: The following are minimum requirements:

- (a) Check mounting bolts for tightness, damage or missing
- (b) Check general condition of structure.
- (c) Check for leaks on pines and pump supply tank.
- (d) Check outrigger clinder rams for damage.
- (e) Check loc in plates to ensure secure.
- (f) Check to draulic tank for leaks to ensure secure.(g) Check preserve relief valve seals.
- (h) C (ec) control levers for damage, plus light lubrication of pins, to ensure smooth operation.

Yearly load/performance test, 110 % above safe working load, must not be carried out to any truck mounted cranes. Authority may only be granted by the Senior Contract Manager.



2.3 Documentation

The findings of each item examined, must be entered on the **Log sheets No 9, 10 or 66**, applicable to the item that has been examined. The date the examination is carried out and the Inspector's signature must be recorded on the Log sheets.

Note – Where no deficiencies or defects are apparent the log sheets must be endorsed, "in good order". The use of ditto or similar inscription marks on log sheets is not permitted.

2.4 Filing

The contractor and Supervisor must ensure that log sheets are kept in good order and arrange for replacement or repair of any torn or damaged log speets when log sheets are replaced the torn or full log sheets must be filed in "Equation at MIE"

2.5 List of Equipment

The Examiner will be supplied, with a complete 1st of items that require inspection. This list must be updated after every inspection, regarding new, withdrawn or transferred equipment, and must be kept updated.

2.6 Stop Certificate

Examiners must ensure that machinery plant and equipment, which they consider unsafe, is not used. A STOP CERTIFICATE form A-10 must be issued to the User. The User is to be advised, that the equipment must not be used, until repairs are carried out. The Examiner and orses the STOP CERTIFICATE once the item is fit for use.

3. Registration of Examiner/Inspector

A copy of the registration, for the Lifting Machinery Inspector, with the Engineering Council of South Africa, and all competent personnel, according to the **Driven Machinery Regulations** of the **Occupational Health and Safety Act** to be forwarded with the tender application. (Certified copies of any application in order to register with ECSA as a LMI, to be provided. Should registration, not yet been approved). The Registration Certificate, as a Lifting Machinery Entity must also be provided, and attached to this document. A certified copy of the individual's certificate and attached covering letter from ECSA stating clearly what their "Scope of Work" is, must also be kept on the relevant equipment file, for the equipment being tested / examined. No one can do the work on their behalf.



4. Subcontracting

No work is to be subcontracted. All work must be done by the company submitting the tender. If any work required is subcontracted, transnet will cancel the order with immediate effect

5. Completion of work

The work is to be completed within the time frame, allocated on the purchase order.

6. Priority of work

The Contractor may be required to commence work with the lays of notification of acceptance of purchase order, failure to do this; can lead to the order being cancelled by Transnet.

7. Initiation of work

The contractor can only commence work once he/she has obtained a Site Instruction signed by the Service Manager (Mr (.Pillex). The contractor must supply the client with a central contact person that will receive the Site Instruction. Work must commence within 14 days from the date the instruction is signed. The site instruction template is shown in Annexure 1

8. Access to & Latatop of Sites

The contractor chall latisfy him/her self fully as to the nature and extent of the site and works, during the site inspection. Access to the site may only be allowed, by means of established maintenance roads.

The quipment, plant and machinery to be examined/ tested are mostly located in the following districts; however location of sites will not be limited to this list.

- 1. Bethlehem
- 2. Bloemfontein
- 3. Bloemhof
- 4. Coligny
- 5. De Aar
- 6. Elandsfontein



- 7. Germiston
- 8. Heidelberg
- 9. Kimberly
- 10.Klerksdorp
- 11.Kroonstad
- 12.Krugersdorp (Millsite)
- 13.Leeuhof
- 14.Lichtenburg
- 15. Natalspruit
- 16. Newcastle
- 17. Potchefstroom
- 18. Postmasburg
- 19. Sannieshof
- 20. Standerton
- Tit Halantan
- 21. Upington
- 22. Vereeniging
- 23. Volksrust
- 24. Zeerust

9. Site Access Certificate

Before the contractor may commence with the contract, he must inform the Contract Manager of the intended commence, but date. On the intended day, a Site Access Certificate will be handed to him. A Safety Awareness Briefing session & Safety Induction will also be held with his her employees.

10. Schedule of Otanzities

All rates to submitted in black ink, in the schedule list

11. Condition of Service

No tender will be considered unless the contractor certifies that he/she has acquainted him/haself with all the relevant documentation and attended the site inspection.

12. Senior Contracts Manager

For the purpose of this service, the "Senior Contract Manager" shall be responsible, or any persons lawfully acting in that capacity. Only instructions, issued by him to the contractor are allowed.



13. Indemnities & Insurance

- 13.1 Transnet will affect no insurance of the Works. The contractor must arrange insurance to cover the contact in the event of a claim.
- 13.2 The contractor shall take every precaution not to cause damage to property or injury to any person as a result of his execution of the work.
- 13.3 In the case where a risk of legal liability for accidental death of or injury to third persons and or accidental loss of, or damage to third party property may arise out of the contract work, the contractor must arrange for such public liability insurance.
- 13.4 The Contractor shall insure against loss of or damage to it./her own machinery, tools, equipment, materials and site establishment, and any consequential financial losses arising from such damage. This insurance is to be maintained in force during the entire period of the contract. The Contractor shall likewise arrange his/her own insurance in respect of motor vehicle liabilities, and employer's common law liabilities of the Contractor.

14. Safety on Site

- 14.1 Transnet will not be held responsible for any losses, damage or injury to workmen while working on Transnet or perty.
 - 14.2 The Contractor shall comply with the provisions of the Occupational Health and Safety Act (Act of or 1973). For the purpose of this Act, the site/s occupied by the Contractor is transferred, for the duration of the contract, to the control of the Contractor as in it is his/her property. As employer, he/she is in every respect responsible for compliance with the provisions of this Act.
 - 14.3 The contractor shall, in particular, comply with the Compensation for Occupational Figures and Diseases Act (Act 130 of 1993). The contractor shall produce proof of his/ver registration and good standing with the Compensation Commissioner of the act. This proof shall be submitted with the return of these documents during the tender stage.
 - 14.4 The E7/1 (July 1998) Specification for Works On, Over, Under or Adjacent to Railway lines and near High Voltage Equipment, shall form an integral part of this contract



- 14.5 The contractor must at all times ensure that employees, working near to the railway tracks, utilize reflective clothing. It is also recommended that a competent person is appointed who will keep all the contractors employees aware of train movements. It is also recommended that he use a warning device, e.g. a siren or a whistle etc. The employees must be made aware of the fact that the railway tracks are multi-directional.
- 14.6 Before the successful contractor can commence with this contract, a Safety Awareness Briefing and Induction session will be held with him/her and all employees, who will be working on this contract. On the completion of the information session, the contractor will be asked to sign a document indicating, his understanding of the dangers working next to the railway track and overhead traction lines. Refusal to sign this document can cause the contract to be cancelled by Transnet Freight Rail (RME).

15. Site Books

15.1 Site Instruction book

The successful contractor shall make a ailable a Triplicate carbon copy A4 sized book or shall have numbered sheets for feceiving and recording instructions from the Senior Contract Manager, and shall be clearly marked "Site Instruction Book". This book must be kept on site with the examiner at all times. It is an invaluable tool in dealing with disputes, uncertainties, extension of time and any variation order. It is to be used as a two-way communication between contractor and Transnet. Any verbal instructions must be confirmed in criting in the Site Instruction Book. On completion of the contract, the book will become the property of Transnet.

15.2 Site Diag

It is recommended that the successful contractor keep a daily record of all relevant information concerning site conditions and all incidents, weather conditions, injuries etc. This is for his/her sole use and remains his/her property.

15.3 Authorised Persons

Only persons authorised by the Senior Contract Manager or Contractor shall make entries in the site dairy.



16. Incompetent Employees

Any person employed by the Contractor on the works, who is in the opinion of the Senior Contract Manager be incompetent, or who may act in any improper manner, may be discharged from the Works by SCM. Such a person shall not again be employed on the Works, without the permission of the SCM.

17. Hours of Duty

Work can only be carried out during the daylight hours of the week commencing at 07:00 am and ending at 16:00 pm. When the contractor intends performing work on a weekend or a public holiday, the Senior Contract Manager or his designated representative must be notified well in advance. The area where work will be performed must also be conveyed to him. A Transnet consentative shall be present during this time.

18. Accommodation

No employee of the Contractor may be allowed to sleep on Transnet Property, after normal working hours. The contractor must an ange their own accommodation.

19. Payment

The delivery invoice must be sent together with the site instruction to the Service Manager to process for payment. The invoice must be signed by the relevant Site Agent prior to being sent to the Service Manager

20. Value Added Ta

VAT at the ruling recentage shall be paid separately on an add-on basis on the value of work paid abould Contractor be registered. Attach certificate to documentation.

			d Examini	ng		
	Respi	Respondents are to complete this At nex 🔍 9 ying sufficient detail to permit an accurate assessment of your technical abilities.	ate assessmen	it of your tech	nical abilities.	
	Inat	Inability to provide these essential receinments will preclude your company's eligibility at Stage One of the evaluation process	at Stage One	of the evalua	tion process	
		Z. Chuical Requirements				
Ref	Criteria	Requirement	Returnable document	Yes/No	If Yes piease provide information with	Max Point
	a)Letter of Good Standing	MANDATORY RETURNABLE DOCUMENTS TA PROCEED TO TECHNICAL EVALUATION ONTS 2 & 3 a) Submit Proof letter of Good Standing with Compensation Commissioner				
₩	b) LME Resistration	b) Submit Proof of LME Registration with Department of Labour	*			09
	c) COP 29 Registration	c) Submit Proof of Valid COP 29 Registration with Transnet Group Risk		, (
73	RiskAssesment & Safe Working Procedure	Submit Risk Assesment and Safe Working Procedure that will be followed for Testing and Examining	*			20
ю	Calibrated Equipment	Submit Valid Calibration Certificates for Testing Equipment	*			20

Threshold

No i			Total				T	Estimated
	Description of Item to be Tested	Test Required	Quantity		st Rate	Unit		Amount
	Crane Hooks 1-12 ton with Hi Ups	Yearly Load Tests	120	R	900.00	Each	R	108 000.
2 0	Crane Hooks 1-12 ton with Hi Ups	Quarterly Examination	480	R	300.00	Each	R	144 000.
	Hydraulic Truck Cranes	Quarterly Examination	480	R	300.00	Each	R	144 000.
	Rall lifting beams and attachments (Standard & 1.4m		76	R	900.00	Each	R	68 400.
	Rail lifting beams and attachments (Standard & 1.4m,	Quarterly Examination	300	R	300.00	Each	R	90 000.
	Sleeper Lifting beams and attachments	Yearly Load Tests	70	R	900.00	Each	R	63 000.
7 S	Sleeper Lifting beams and attachments	Quarterly Examination	280	R	300.00	Each	R	84 000.
8 0	Chain Slings	Yearly Load Tests	36	R	900.00	Each	R	32 400.
9 0	Chain Slings	Quarterly Examination	144	R	300.00	Each	R	43 200.
10 V	Webbing Slings and Endless Slings	Quarterly Examination	94	R	300,00	Each	R	28 200.
R	Rail offloading equipment (Anaconda and							
11 a	ttachments)	Quarterly Examination	80	R	300.00	£ ch	R	24 000.
12 C	hain Blocks	Yearly Load Tests	24	R	900.00	Each	R	21 600.
13 C	hain Blocks	Quarterly Examination	96	R	300.00	ach	R	28 800.
14 D	onkey Rail lifting clamps and shackles	Yearly Load Tests	100	R	90.00	Each	R	90 000.
15 D	Oonkey Rail lifting clamps and shackles	Quarterly Examination	396	R	306.70	Each	R	118 800.
16 R	ail Trolleys	Yearly Load Tests	48		91. 00	Each	R	43 200.
17 R	ail Trolleys	Quarterly Examination	190	6	300.00	Each	R	57 000.
18 B	olster train gantries and crawl	Yearly Load Tests	16	R	900.00	Each	R	18 000.
19 B	olster train gantries and crawl	Quarterly Examination	80	R	300.00	Each	R	24 000.
20 Sa	afety Harness	Quarterly Examination	256	R	300.00	Each	R	76 800.0
21 H	GR pre lifting machine	Quarterly Examination	24	R	300.00	Each	R	7 200.
22 A	ccomodation Costs all personell	A to be on the second s	320	R	900.00	Night	R	288 000.
23 Tr	ravelling Costs		70000	R	4.80	km	R	336 000
		OTAL	<u></u>			***************************************	i R	1 938 600.



ANNEXURE 1

	SITE INS	TRUCTION			
Pl	JRCHASE ORDER NO	12345678910			
TO COMPANY	Contractor	EMAIL	email address of contractor representative		
CONTACT PERSON	Contractor Representative	CONTACT DETAILS	cell number / landline of representative		
DATE	Date instruction is sent out	INSTRUCTION NO	Instruction Number for Tracking Purposes		

Service Manager	Cell	Email	
Location of Work			
Contact Person on Site	Cell	Ema	

Description of Work equired

Item No	Description	Qty	Rate	Total
			*	
				pp) ppp/pp/pp/seq.(Asp.ss/salasa) (Asp.ss/ss/ss/ss/ss/ss/ss/ss/ss/ss/ss/ss/ss/
V-1001111				
		Sub	total excl Vat	

Service Manager (TFR –RME)	
	DATE:
C.Pillay	
Note: Signed Site instruction & Invoice must be	forwarded to Service Manager for
payment	